

Contact: AARON LEAVITT Aaron.Leavitt@valpo.edu **Office:** 219.464.6953 **Cell:** 219.476.6680 www.valpoathletics.com Valpo Sports Media Relations Athletics-Recreation Center 1009 Union Street Valparaiso IN 46383

2013-14 Schedule and Results

Date	Opponent	Time/Result
Oct. 26	Hillsdale (exhibition)	W 69-60
Nov. 2	Robert Morris (exhibition)	W 90-82
Nov. 8	Murray State	W 77-74
Nov. 10	North Park	W 113-50
Nov. 13	at #/RV Illinois	L 64-52
Nov. 17	at Ohio !	L 76-72
Nov. 20	at Evansville !	L 100-92
Nov. 23	James Madison	W 81-49
Nov. 26	UCF	W 85-70
Nov. 29	Mercer !	L 117-108 (3ot)
Nov. 30	Cincinnati Christian !	W 94-58
Dec. 4	at Ball State	W 69-50
Dec. 7	Saint Louis	L 67-65
Dec. 14	Loyola Marymount	W 80-73
Dec. 21	vs. Southeastern #	W 89-46
Dec. 22	at UCF #	L 90-62
Dec. 29	at East Tennessee State	L 73-62
Jan. 2	UIC *	W 87-72
Jan. 4	at Oakland *	L 75-70
Jan. 10	Wright State *	L 62-45
Jan. 15	at Detroit *	W 78-70
Jan. 18	Milwaukee *	W 75-62
Jan. 23	at Youngstown State *	W 74-71
Jan. 25	at Cleveland State *	L 69-50
Jan. 29	#RV/ Green Bay *	W 75-60
Feb. 1	at UIC *	W 70-46
Feb. 7	Detroit *	L 59-57
Feb. 9	Oakland *	W 63-60
Feb. 15	at Milwaukee *	W 77-62
Feb. 20	at #RV/ Green Bay *	L 67-53
Feb. 22	Youngstown State *	7:05 p.m.
Feb. 25	at Wright State *	6 p.m.
Mar. 1	Cleveland State *	1:35 p.m.
Mar. 4-11	Horizon League Championsh	ip
	(campus sites)	

All times Central. Home games in bold and played at Athletics-Recreation Center. ! – Ohio Classic (Campus sites) # - at Jackson Hewitt UCF Holiday Classic (Orlando, Fla.) * - indicates Horizon League game

Valparaiso (16-12, 8-5 Horizon) Game #29 - Saturday, Feb. 22 - 3 p.m. Youngstown State (15-13, 6-7 Horizon) Athletics-Recreation Center (5,000) - Valparaiso, Ind.

Next Up in Crusader Basketball: The Valparaiso men's basketball team looks to rebound from a Thursday night loss on Saturday afternoon, returning home to the ARC as Youngstown State comes to town. Despite falling on Thursday, the Crusaders still control their own destiny for the second seed in the Horizon League Championship.

Last Time Out: Valpo erased a double-figure first-half deficit Thursday night in Green Bay, Wis., but were unable to rally from a similar deficit early in the second half, as Green Bay downed the Crusaders by a 67-53 final. The Crusaders surpassed the program's single-season team blocked shots record early in the second half. Jubril Adekoya and Alec Peters tied for team-high honors with 11 points each, while Moussa Gueye blocked five shots.

Following the Crusaders: *Audio* - Valpo Sports Radio Network (WVUR, 95.1 FM, Valparaiso; WEFM, 95.9 FM, Michigan City; WJOB, 1230 AM, Hammond) - Todd Ickow (PxP) and David Huseman (Color)

Television - HLN regional broadcast (locally - Comcast SportsNet Chicago) - Jim Barbar (PxP) and David Kaplan (Color)

Links for the live audio and video, as well as live stats, will be available at ValpoAthletics.com.

Head Coach Bryce Drew: Bryce Drew (64-32) is in his third season at the helm of the Valparaiso men's basketball program in 2013-14. Over his first two-plus seasons, Drew has led the Crusaders to 64 victories, including a school-record 26 last season, as well as two Horizon League regular season titles and one tournament championship. The 2012 HL Coach of the Year, Drew ascended to the head coaching position on May 17, 2011 after spending six seasons as an assistant and associate head coach with the Crusaders.

Series Notes: Valpo owns a significant 28-9 edge in the all-time series over Youngstown State, and is 12-2 against the Penguins since joining the Horizon League. The Crusaders have not lost to YSU at home in seven such games since joining the HL, and have an overall 11-game home winning streak against the Penguins. Earlier this year, Valpo won 74-71 at Youngstown State, led by 27 points from Lavonte Dority.



@ ValpoBasketball #ValpoGameday #GoValpo



Valpo Men's Basketball



Contact: AARON LEAVITT Aaron.Leavitt@valpo.edu Office: 219.464.6953 Cell: 219.476.6680 www.valpoathletics.com Valpo Sports Media Relations Athletics-Recreation Center 1009 Union Street Valparaiso IN 46383

@ValpoBasketball...

...and the @HorizonLeague

- @ValpoBasketball has won the #HLMBB regular season title each of the last two years and claimed the tournament title last year.

- The Crusaders were picked to finish in sixth place in the league standings in 2013-14 in preseason polling.

- After having a pair of All-League honorees the last two years, Valpo was one of just two teams not to have a preseason All-League choice.

...looking back at last year

- @ValpoBasketball won its first #HLMBB tournament championship last year and returned to the NCAA Tournament for the first time since 2004.

- The Crusaders claimed their second straight Horizon League regular season title in 2012-13, going 13-3 in league play.

- Valpo earned a 14 seed in the Midwest Region of the NCAA Tournament, falling to Michigan State in second round action, 65-54.

- The Crusaders set new program records for total wins (26), home wins (16) and Division I true road wins (10) last year.

- Ryan Broekhoff was a First Team All-League and All-Region honoree, while Kevin Van Wijk earned Second Team honors both places. - Lavonte Dority was tabbed the Horizon League's Sixth Man of the Year.

...looking ahead

- @ValpoBasketball has a quick turnaround, returning home Saturday night, Feb. 22, to take on Youngstown State.

- The Crusaders then take their final road trip of the regular season, heading to Wright State next Tuesday evening.

... at the ARC

- @ValpoBasketball has 16 regular season home games scheduled for the ARC in 2013-14. #ValpoGameday

- Valpo owns a 10-4 mark at home so far this season.

- The Crusaders set a new record for home victories in 2012-13, going 16-2 at the ARC last season.

- Over the last 19+ years, @ValpoBasketball owns a 231-53 (.813) record on its home court.

Still in Control

Despite the Crusaders' loss to Green Bay last time out, which secured the one seed for GB, Valpo still controls its own destiny.
With three straight wins, the Crusaders would finish in a tie for second

 With three straight wins, the Crusaders would finish in a de for second place and would earn the second seed for the #HLMBB tournament.
 A loss along the way would likely drop the Crusaders into a battle to earn

the third seed for the league championship and the corresponding bye.

Bounce Back After Losses

- @ValpoBasketball has proven to be extremely proficient in rebounding from losses in the Bryce Drew era.

- In Drew's three regular seasons, Valpo is 23-5 in the next game after a loss.

- The Crusaders have just once under Drew lost back-to-back #HLMBB games - earlier this year at Oakland and vs. Wright State.

Block Party

- Thanks to the prowess of Moussa Gueye and Vashil Fernandez, @ValpoBasketball has set a program record for blocked shots in a season. - The Crusaders' third blocked shot last time out, by Gueye, broke the previous record of 146, set by the 2000-01 Valpo squad.

- Valpo finished the game at Green Bay with seven blocks and sits at 151 rejections on the season.

- Both Fernandez (at UIC) and Gueye (Oakland) have matched the program's single-game blocks record of 7 in the past few weeks.

- With 5 blocks last time out, Gueye has now blocked 60 shots, good for second in the Horizon League and already third on Valpo's single-season chart.

- Gueye became just the second player in program history to block 60+ shots in a season, joining Raitis Grafs, who did it twice.

- Fernandez is third in the league in blocks and tied for ninth on Valpo's single-season chart with 48 rejections.

Going Advanced

- @ValpoBasketball ranks among the top-90 teams in the nation in three out of the offensive "four factors" in advanced stats.

- The Crusaders rank 46th in FT rate (47.4), 77th in offensive rebounding pct. (34.6%) and 89th in effective FG pct. (51.4%).

- However, Valpo is 343rd in turnover pct. (22.7%) and defensively ranks 333rd in forced turnover pct. (15.3%).

- Individually, Moussa Gueye ranks eighth nationally in offensive rebounding pct. (16.5%), while both Gueye (12th) and Vashil Fernandez (53rd) rank among the best in block pct.

Drew Gets New Contract, Sees Jersey Retired

- @ValpoBasketball announced in December that it had reached an agreement with Bryce Drew on a new, 10-year contract.

- The deal would keep Drew as the Crusaders' head coach through the 2022-23 campaign.

- Drew is one of just three coaches in #HLMBB history to win regular season titles in each of their first two seasons as a head coach.

- Drew currently sits as the fourth-winningest coach in #HLMBB history in terms of career winning percentage as well.

- Then, in late January, the #24 jersey became the first in Crusader history to be retired, in honor of both Drew and Bruce Lindner.

Mixing and Matching Lineups

- @ValpoBasketball has started six different lineups this year.

- The Crusaders have used a starting lineup of Fernandez, Adekoya, Peters, Dority and Williams in each of the last ten games.

- 10 of the 12 players on the Crusaders' roster have started at least one game this season, including four of five freshmen.

- Dority and Peters have started all 28 games to date for Valpo.

- This year's roster had just five combined starts in a Crusader uniform entering the season - Dority (4) and Capobianco (1).

Freshmen Getting Minutes

- Valpo's five freshmen have combined for 42.3% of the Crusaders' total minutes played so far this season.

- Three of the five (Jubril Adekoya, Alec Peters, Lexus Williams) have played every game and are averaging at least 19 mpg, while Clay Yeo is averaging 13.3 mpg in 23 games.

Connecting From Inside

@ValpoBasketball has ranked among the top-5 in the nation in 2-point pct. each of the last 3 years, hitting above 55% all 3 years.
The Crusaders have ranked in the top-5 in the nation in 2-point

pct. despite not having a starter taller than 6'8" during that stretch.



Contact: AARON LEAVITT Aaron.Leavitt@valpo.edu Office: 219.464.6953 Cell: 219.476.6680 www.valpoathletics.com Valpo Sports Media Relations Athletics-Recreation Center 1009 Union Street Valparaiso IN 46383

Horizon League Standings				
(throu	ıgh game	es of Fel	b. 20)	
]	Horizon		Overall	
<u>Team</u>	<u>W-L</u>	Pct.	<u>W-L</u>	<u>Pct.</u>
Green Bay	12-2	.857	22-5	.815
Cleveland State	9-4	.692	18-10	.643
Valparaiso	8-5	.615	16-12	.571
Wright State	7-6	.538	15-13	.536
Detroit	6-7	.462	13-15	.464
Milwaukee	6-7	.462	16-11	.593
Youngstown State	6-7	.462	15-13	.536
Oakland	5-8	.385	10-18	.357
UIC	0-13	.000	5-22	.185

Around the Horizon League

Friday, February 21 *Oakland at UIC, 7 p.m. *Detroit at Wright State, 9 p.m.

Saturday, February 22

*Milwaukee at Cleveland State, 1 p.m. *Youngstown State at Valparaiso, 3 p.m.

Tuesday, February 25

*Youngstown State at Cleveland State, 6 p.m. *Valparaiso at Wright State, 6 p.m. *UIC at Milwaukee, 7 p.m.

Thursday, February 27

*Milwaukee at Detroit, 6 p.m. *Green Bay at Oakland, 7 p.m.

Saturday, March 1

*Wright State at UIC, 1 p.m.
*Cleveland State at Valparaiso, 3 p.m.
*Green Bay at Detroit, 3 p.m.
*Oakland at Youngstown State, 6:05 p.m.

END OF REGULAR SEASON

* - indicates Horizon League game

- Valpo is shooting at a 52.5% clip from inside the arc through this season's first 28 games.

Reloading This Year

@ValpoBasketball entered this season with eight newcomers after losing seven players, including six seniors, from last year's team.
In all, only 22.8% of the scoring, 27.3% of the rebounding and 24.2% of the minutes played from last year's squad returned in 2013-14.
Only four players on this year's roster played for the Crusaders prior to this season, and all played just last year at Valpo.
The 8 newcomers include 5 freshmen and 3 transfers - one eligible immediately, one eligible after sitting out and one who became eligible in Dec.
This marks the first time in the last three seasons that the Crusaders have had a true freshman play for them.

In the Crusaders' Future...

- Valpo inked a pair of Canadian guards to National Letters of Intent during the early signing period.

- Max Joseph and Tevonn Walker are currently teammates at Vanier College in the St. Laurent borough of Montreal, Quebec.

- Walker was a First Team All-RSEQ All-Star last season after averaging 16.4 ppg, while Joseph is in his first year at the school.

- Walker has been ranked among the top-10 nationally in his class by Hoopstars Canada and North Pole Hoops, while Joseph has been ranked 22nd by NPH.

@YSUMensHoops

- Youngstown State enters Saturday's contest at 15-13 overall on the year and tied for fifth in #HLMBB play at 6-7.

- The Penguins have won their last two games, including an 88-83 overtime win over Milwaukee last time out.

- Senior Kendrick Perry leads the YSU charge, averaging 21.0 ppg - he scored a career-high 35 in the win over Milwaukee.

Bryce Drew

- Bryce Drew is in his third season as head coach of @ValpoBasketball and is in his ninth season overall on the coaching staff.

- Last season, Drew guided Valpo to its second straight regular season title, its first tournament title and a school record 26 wins. - Drew was named #HLMBB Coach of the Year in 2011-12 in his first season as head coach.

- Drew was the first Crusader men's basketball Coach of the Year since 2001-02, when dad Homer won the honor in the Mid-Con.

- Drew led the Crusaders to 22 wins and the Horizon League regular season title in his first year at the helm.

- Prior to coaching, Drew spent seven seasons playing professionally, including six seasons in the NBA.

- Drew was a two-time Mid-Con MVP in his playing days with Valparaiso, helping the team to three NCAA tournament appearances.

Media Relations Information

Requests to cover home men's basketball games should be made through Aaron Leavitt, Assistant Director of Athletics for Media Relations, by contacting 219.464.6953 or Aaron.Leavitt@valpo.edu . Press row seating is available at the ARC for working media only. Updated statistics and notes from both schools will be available in the media room.

During the week, all player and coach interview requests should be directed to Aaron Leavitt. Media planning to attend practice should call ahead to confirm practice time. Game-day interviews prior to the contest are not permitted. Coach Drew and requested players will be available following the game in the media room.



Contact: AARON LEAVITT Aaron.Leavitt@valpo.edu Office: 219.464.6953 Cell: 219.476.6680 www.valpoathletics.com Valpo Sports Media Relations Athletics-Recreation Center 1009 Union Street Valparaiso IN 46383

- Drew hit "The Shot", a buzzer-beating 3-pointer in the first round of the 1998 NCAA tournament, to lift the Crusaders over Ole Miss. - "The Shot" was named one of the top-35 All-Time Madness Moments by the NCAA as part of the celebration of 75 Years of March Madness.

#DrewFamilyDynasty

- Bryce is the third member of the Drew family to serve as head coach of @ValpoBasketball.

- Father Homer was head coach from 1988-2002, and then returned to lead Valpo from 2003-11.

Brother Scott (current head coach of @BaylorMBB) led the Crusaders during the 2002-03 season after nine seasons as an assistant under Homer.
A Drew has been at the helm of the Crusaders for the last 25 years.
#DrewFamilyDynasty

- The Drew family has combined to lead @ValpoBasketball to 455 victories and 11 postseason appearances. #DrewFamilyDynasty

- Overall, the trio of Drews owns 919 collegiate victories over a combined 45+ seasons of head coaching. #DrewFamilyDynasty

#CoachesWhoCanPlay

- @ValpoBasketball boasts one of the nation's highest-scoring staffs, as a trio of coaches combined for 4,211 points during their D-I careers.

- The Crusaders' coaching staff ranks fifth in the nation for most points scored on the Division I level as players.

- Head coach Bryce Drew scored 2,142 points during his four-year career with the Crusaders.

- Assistant coach Roger Powell Jr. tallied 1,178 points during his four-year career with Illinois.

- Assistant coach Matt Lottich poured in 891 points over his fouryear career at Stanford.

- Assistant coach Luke Gore also played collegiately at NAIA Bethel [Tenn.] College.

Lavonte Dority

- Dority led the Crusaders in scoring for the 15th time this season at Milwaukee, scoring 19 points in the winning effort.

- Dority set a new career best in the win at UIC, scoring 33 points (10-15 FG, 5-6 3PT, 8-10 FT), including 22 in the first half.

- Dority continued his strong play in the win over Green Bay, scoring 26 points on 9-12 FG (2-3 3PT) and 6-6 FT.

- Dority earned his second #HLMBB Player of the Week award of the last three weeks for his games against GB and UIC.

- Dority made it back-to-back 27-point efforts in the win at YSU, going 8-12 FG (3-4 3PT) and 8-8 FT.

- Dority earned #HLMBB Player of the Week honors for his efforts in Valpo's two wins at Detroit and against Milwaukee.

- Dority scored 19 of his 27 points in the first half of Valpo's win over Milwaukee, helping the Crusaders to a 10-point halftime lead. - Dority scored 20 points, including 13-of-16 shooting from the foul line, in the win at Detroit.

- Dority tied for game-high honors against Saint Louis with 21 points, including the game-tying layup with 3.8 seconds to play.

- Dority played 52 minutes in the 3OT game vs. Mercer, setting a then careerhigh with 31 points (7-14FG; 14-15 FT) to go with 5 rebounds and 6 assists.

Dority was named the Horizon League Sixth Man of the Year last year.
 Dority appeared in each of Valpo's last 25 games after becoming

eligible last season, averaging 8.6 ppg, third-most on the team.

- Dority scored in double figures nine times and led Valpo in scoring on three occasions.

- Dority was named Horizon League Newcomer of the Week following a 20-point game at Missouri State in his Crusader debut.

- Dority transferred to Valpo from South Florida, where he appeared in 35 games, at the semester break in 2011-12.

Bobby Capobianco

- Capobianco narrowly missed a double-double in the home win over Oakland, tallying 10 points and nine rebounds (six offensive).

- Capobianco scored 10 points, including 8-of-10 from the foul line, in 21 minutes off the bench in the Crusaders' win at Detroit.

- Capobianco tallied 14 points and eight rebounds Dec. 7 against Saint Louis.

- Capobianco played 38 minutes off the bench in the 3OT game vs. Mercer, posting a double-double with a career-high 23 points and 10 rebounds.

- Capobianco totaled 14 points, 9 rebounds, 3 blocks and 3 steals in the Crusaders' home win over UCF.

- Capobianco enters his senior year after averaging 5.9 points and 4.5 rebounds per game last year in his first season as a Crusader.

- Capobianco traveled with an Athletes in Action squad to Jamaica this past summer.

- Capobianco shot at a 55.1% clip from the field and scored in double figures six times last season.

- Capobianco was twice named Horizon League Newcomer of the Week.

- Capobianco approached a triple-double off the bench (10 pts/9 reb/9 ast) against UIC, becoming first player in NCAA to post that stat line off the bench in nearly 5 years.

- Capobianco played his first two seasons at Indiana and sat out the 2011-12 season after transferring to Valpo.

Jordan Coleman

Coleman posted his first career double-double in the win at Mil-waukee, scoring 14 points and grabbing a career-high 11 rebounds.
Coleman led the Crusaders in scoring for the fourth time this year with 10 points against Wright State.

- Coleman returned to the starting lineup with 13 points, six rebounds and three assists in the win over UIC.

Coleman scored in double figures each of Valpo's first seven games, ending the streak with a 15-point effort in the win over UCF.
Coleman came off the bench against James Madison and went 6-of-7 from the floor, matching his career high with 16 points.

- Coleman led Valpo at Illinois with 15 points and eight rebounds.

- Coleman set a new career high with 16 points in season-opening win over Murray State, including a perfect 8-of-8 effort from the foul line.

- Coleman appeared in 29 games off the bench in his first season as

a Crusader, averaging 14.9 minutes and 4.4 points per game.

- Coleman scored a season-high 15 points in his Crusader debut against Georgia Southern.

- Coleman was an All-Conference selection for SWIC during the 2011-12 season, finishing second on the team with 10.2 ppg.

- Coleman started his collegiate career as a freshman at Hawai'i.

Vashil Fernandez

- Fernandez matched a Crusader single-game record with seven blocks and also led Valpo with seven rebounds at UIC.

- Fernandez set a then-career best with five blocked shots and also

- chipped in six points and seven rebounds against Wright State.
- Fernandez tallied his second career double-double at ETSU, scor-



Contact: AARON LEAVITT Aaron.Leavitt@valpo.edu

Office: 219.464.6953 Cell: 219.476.6680 www.valpoathletics.com Valpo Sports Media Relations Athletics-Recreation Center 1009 Union Street Valparaiso IN 46383

ing 10 points and grabbing a career-high 14 rebounds.

- Fernandez posted his first career double-double in the win over Cincinnati Christian, tallying 11 points and 12 rebounds.

- Fernandez went 5-of-7 from the floor in a 14-point, 7-rebound effort off the bench in Valpo's season-opening victory over Murray State. - Fernandez played for Jamaica in its first-ever appearance at the FIBA Americas Championship in September.

- Fernandez appeared in four games, including a victory over Argentina, the world's third-ranked team.

- Fernandez also traveled with an Athletes in Action squad to New Zealand this past August.

- Fernandez made 27 appearances off the bench last season in his first season of action, totaling 30 points and 38 rebounds.

- Fernandez made his senior international debut in the summer of 2012 for Jamaica at the FIBA Centrobasket tournament.

- Fernandez helped Jamaica to a 3rd place finish, its best ever at Centrobasket.

Moussa Gueye

- Gueye went for five points, five rebounds and five blocks at Green Bay last time out, giving him 60 blocked shots on the season.

- Gueye set a new career high, matching the Crusader program record with seven blocked shots in the home win over Oakland.

- Gueye also scored nine points on perfect 4-of-4 shooting and grabbed five rebounds in the victory over the Grizzlies.

- Gueye scored a career-high 11 points in the win at YSU, hitting all five of his free throw attempts and also grabbing six boards.

- Gueye registered a career-high 13 rebounds to go with six points and four blocked shots Dec. 7 against Saint Louis.

- Gueye scored in double figures for the first time in his career with 10 points in the win over Cincinnati Christian.

- Gueye ripped down 11 rebounds in Valpo's win over James Madison. - Gueye is eligible to play immediately at Valpo as a fifth-year senior

after earning his bachelor's degree from Alabama.

- Gueye started 27 games as a junior last season for the Crimson Tide, helping Alabama to 23 wins and a spot in the NIT quarterfinals.

- Gueye averaged 3.9 rebounds and 1.4 blocks per game, and posted 1.9 blocks per game within SEC play, ranking third in the league.

- Gueye appeared in 12 games for Alabama as a sophomore in 2011-12 after recovering from an offseason injury.

- Gueye, a consensus pick as one of the top JuCo centers in the nation, was Conference Freshman of the Year at Lake Land [III.] College in 2009-10.

David Chadwick

- Chadwick started the second half at ETSU and played eight minutes, finishing with two points and three rebounds.

- Chadwick tallied seven points and five rebounds in just 13 minutes in the win over Southeastern.

- Chadwick paced the Crusaders in scoring after missing four games, scoring 14 points on 6-of-9 shooting in the win over CCU.

- Chadwick scored nine points off the bench in the win over North Park.

- Chadwick is eligible to play this season after sitting out last year as

a transfer from Rice, and has two seasons of eligibility remaining.

- Chadwick traveled with an Athletes in Action squad on a tour of Lithuania this past summer.

- Chadwick appeared in 52 games over his two seasons at Rice.

- Chadwick was a starter at Hargrave Military Academy for a squad which reached the #1 ranking nationally.

Jubril Adekoya

- Adekoya tied for team-high honors last time out with 11 points on 4-of-6 shooting at Green Bay.

- Adekoya hit all five of his 2-point attempts in a 12-point, 5-rebound effort in the win over Green Bay.

- Adekoya scored a career-best 13 points and added five rebounds in the win at YSU.

- Adekoya narrowly missed a double-double in the win at Detroit,

posting 11 points and nine rebounds in a season-high 34 minutes. - Adekoya picked up a career-high four steals, all in the first half, at Oakland.

- Adekoya scored 11 points on 4-of-5 shooting at UCF.

- Adekoya set a new career high with 12 points and also led the Crusaders with eight boards in the win at Ball State.

- Adekoya tallied seven points and eight rebounds in the win over Cincinnati Christian.

- Adekoya knocked down all four of his field goal attempts for 11 points in a win over North Park.

- Adekoya was a Third Team All-State honoree as a senior at Andrew [Ill.] H.S.

- Adekoya finished his career with the Thunderbolts as the program's all-time leading scorer and rebounds.

Nick Davidson

- Davidson hit a pair of shots for four points in four minutes of action at Cleveland State.

- Davidson tallied seven points, including his first career 3-pointer, and handed out five assists in the win over Cincinnati Christian.

- Davidson debuted for Valpo against North Park, scoring five points and grabbing three rebounds.

- Davidson was named Area Player of the Year by both the NWI Times and the Post-Tribune as a senior.

- Davidson helped Andrean [Ind.] H.S. to the regional title in 2013 as a senior.

Alec Peters

- Peters has led the Crusaders in scoring in three of the last four, including an 11-point effort (5-7 FG) last time out at Green Bay.

- Peters knocked down all six of his 2-point attempts for 12 points at Oakland.

- Peters matched his career high with 30 points in the win over LMU.

- Peters went 9-16 from the floor, including 4-7 from 3-point range, and 8-9 from the foul line.

- Peters was named #HLMBB Player of the Week by College Sports

Madness and Freshman of the Week for the third time by the HL. - Peters totaled 22 points, nine rebounds and five assists in 49 minutes in the triple-overtime game against Mercer.

- Peters scored 30 points at Evansville, including seven 3-pointers.

- The 30 points was the most by a Crusader freshman since Raitis Grafs scored 30 against Belmont in January of 2000.

- Peters earned his second #HLMBB Freshman of the Week honor of the season for his efforts against Evansville and JMU.

- Peters posted his first career double-double at Ohio, going for 16 points and 13 rebounds.

- Peters was named #HLMBB Freshman of the Week following the opening weekend of play.

- Peters went for 12 points and tied for team-high honors with eight rebounds in the win over Murray State to open the season.



2013-14 Crusader

Men's Basketball Game Notes

Contact: AARON LEAVITT Aaron.Leavitt@valpo.edu

Office: 219.464.6953 Cell: 219.476.6680 www.valpoathletics.com Valpo Sports Media Relations Athletics-Recreation Center 1009 Union Street Valparaiso IN 46383

- Peters finished fifth in Illinois Mr. Basketball voting as a senior at Washington H.S. - Peters was a two-time First Team All-State honoree and led the Panthers to a spot in the regional finals as a senior.

Lexus Williams

- Williams handed out a career-best eight assists in the home win over Green Bay.

- Williams earned #HLMBB Freshman of the Week honors after averaging 17 points, four

rebounds and three assists per game in a pair of wins over Detroit and Milwaukee. -Williams scored a career-best 22 points in the win at Detroit, going 5-of-7 from the field and 10-of-12 from the foul line.

- Williams scored 11 points, including eight in the first two minutes of the second half, in the win over UIC. - Williams was named #HLMBB Freshman of the Week Dec. 2.

- Williams tallied 11 points, eight rebounds, four assists and three steals in the win over CCU.

- Williams scored 15 points in 51 minutes against Mercer, all of which came in the first half. - Williams scored eight points in his Crusader debut, the season-opening win over Murray State.

- Williams was an All-Conference honoree at Marist [III.] H.S. as a senior.

- Williams led Marist to regional final during his final season after helping program capture the regional championship as a junior.

Clay Yeo

- Yeo was named #HLMBB Freshman of the Week Feb. 10 for his effort in the win over Oakland.

- Yeo hit a career best four 3-pointers for 12 points, including the game-winner with 7.4 seconds to play.

- Yeo's defense in his 25 minutes limited Travis Bader to just 1-of-8 3-point shooting.

- Yeo hit three of four shots, including both of his 3-point attempts, for eight points off the bench at Cleveland State.

- Yeo scored five key second-half points to give Valpo the lead for good in the win at Detroit.

- Yeo tallied nine points and six rebounds off the bench in the win at Ball State.

- Yeo played a team-high 30 minutes in the win over CCU, totaling 11 points and five assists.

- Yeo went 6-of-8 from the floor for 15 points and also handed out a team-best five assists in win over North Park.

Va	lpo	When	
Playing at home	10-4	Outrebounding opponents	16-4
Playing on the road	5-8	Outrebounded by opponents	0-6
Playing at a neutral site	1-0	5 11	
		Better FG% than opponents	15-6
Playing at night (5 p.m. or later local)	10-8	Worse FG% than opponents	1-6
Playing during the day (noon-4:59 p.m.)	6-4	**	
		Better FT% than opponents	13-6
Leading at halftime	12-2	Worse FT% than opponents	3-6
Tied at halftime	0-0		
Trailing at halftime	4-10	Fewer turnovers than opponents	3-1
Playing overtime	0-1	More turnovers than opponents	10-11
Playing in November	5-4	Scoring 80 or more points	7-2
Playing in December	3-3	Scoring 70-79 points	7-2
Playing in January	5-3	Scoring 60-69 points	2-3
Playing in February	3-2	Scoring less than 60 points	0-5
Playing in March	0-0		
	2.2	Opponents score 80 or more points	0-3
Playing on Sunday	2-3	Opponents score 70-79 points	6-3
Playing on Monday	0-0	Opponents score 60-69 points	4-5
Playing on Tuesday	1-0	Opponents score less than 60 points	6-1
Playing on Wednesday	3-2		
Playing on Thursday	2-1	Game decided by 5 points or less	3-4
Playing on Friday	1-3	Game decided by 6-10 points	2-2
Playing on Saturday	7-3	Game decided by 11-15 points	5-3
		Game decided by more than 15 points	6-3

Superlatives

Double-Digit Scoring:

Valpo - 84. (Dority - 24; Peters - 15; Coleman - 12; Williams - 8; Adekoya - 7; Capobianco - 6; Carter - 3; Fernandez - 3; Yeo - 3; Gueye - 2; Chadwick - 1) Opponents - 81.

Double-Digit Rebounding:

Valpo - 9. (Gueye - 4; Fernandez - 2; Capobianco - 1; Coleman - 1; Peters - 1) Opponents - 5.

Double Doubles:

Valpo - 5. (Fernandez - 2; Capobianco - 1; Coleman - 1; Peters - 1) Opponents - 5.

Dunks:

Valpo - 57. (Fernandez - 22; Coleman - 13; Gueye - 9; Peters - 4; Capobianco - 3; Dority - 2; Yeo - 2; Adekoya - 1; Williams - 1) Opponents - 37.

- Yeo contributed five points, three rebounds and a team-best three assists in his debut against Murray State.

- Yeo was named an Indiana All-Star as a senior after earning Junior All-Star recognition the previous season.

- Yeo led Triton [Ind.] H.S. to the 1A state championship game as a senior.

Keith Carter

- Carter hit a pair of key first-half 3-pointers in an eight-point effort in the win at Milwaukee.
- Carter scored all eight of his points in the final six minutes in the win at YSU.
- Carter hit all three of his field goal attempts, including two 3's, and dished out five assists in the win over Milwaukee.
- Carter scored 10 points and grabbed five rebounds at Oakland.
- Carter scored a team-high 19 points on 7-of-8 shooting, including 13(5-5) in the second half, in the win over UIC.
 - Carter kicked off his Valpo career with eight points
 - and five assists in the win over Southeastern.
- Carter debuted for the Crusaders in December and has three seasons of eligibility at Valpo. - Carter transferred to Valpo from Saint Louis
- at the semester break last season.
- Carter was runner-up for Illinois Mr. Basket-
- ball 2012 at Proviso East H.S. to Jabari Parker.



Contact: AARON LEAVITT Aaron.Leavitt@valpo.edu **Office:** 219.464.6953 **Cell:** 219.476.6680 www.valpoathletics.com Valpo Sports Media Relations Athletics-Recreation Center 1009 Union Street Valparaiso IN 46383

2013-14 Valparaiso Men's Basketball Roster

Name	Pos.	Ht.	Wt.	Yr.	Hometown/High School [Prev. School]
Keith Carter	G	6-0	185	So.	Maywood, Ill./Proviso East [Saint Louis]
Jordan Coleman	G	6-5	190	Sr.	North Hollywood, Calif/Calabasas [Southwestern Illinois College/Hawai'i]
LaVonte Dority	G	6-1	200	Sr.	Chicago, Ill./Foreman [USF]
Bobby Capobianco	F	6-10	235	$5^{\text{th}}/\text{Sr.}$	Loveland, Ohio/Loveland [Indiana]
Moussa Gueye	С	7-0	270	5 th /Sr.	Thies, Senegal/[Alabama/Lake Lane (Ill.) College]
Clay Yeo	G/F	6-4	180	Fr.	Bourbon, Ind./Triton
Vashil Fernandez	F	6-10	245	Jr.	Kingston, Jamaica/Princeton Day [Md.] Academy
Lexus Williams	G	5-11	155	Fr.	Chicago, Ill./Marist
Nick Davidson	G	6-3	200	Fr.	Merrillville, Ind./Andrean
Jubril Adekoya	F	6-7	225	Fr.	Tinley Park, Ill./Andrew
Alec Peters	F	6-8	225	Fr.	Washington, Ill./Washington
David Chadwick	F	6-9	220	Sr./Jr.	Charlotte, N.C./Hargrave Military Academy [Rice]
E. Victor Nickerson	G/F	6-7	195	Jr.^	Atlanta, Ga./Norcross [Charlotte]
	Keith Carter Jordan Coleman LaVonte Dority Bobby Capobianco Moussa Gueye Clay Yeo Vashil Fernandez Lexus Williams Nick Davidson Jubril Adekoya Alec Peters David Chadwick E. Victor Nickerson	Keith CarterGJordan ColemanGLaVonte DorityGBobby CapobiancoFMoussa GueyeCClay YeoG/FVashil FernandezFLexus WilliamsGNick DavidsonGJubril AdekoyaFAlec PetersFDavid ChadwickFE. Victor NickersonG/F	Keith CarterG6-0Jordan ColemanG6-5LaVonte DorityG6-1Bobby CapobiancoF6-10Moussa GueyeC7-0Clay YeoG/F6-4Vashil FernandezF6-10Lexus WilliamsG5-11Nick DavidsonG6-3Jubril AdekoyaF6-7Alec PetersF6-8David ChadwickF6-9E. Victor NickersonG/F6-7	Keith Carter G 6-0 185 Jordan Coleman G 6-5 190 LaVonte Dority G 6-1 200 Bobby Capobianco F 6-10 235 Moussa Gueye C 7-0 270 Clay Yeo G/F 6-4 180 Vashil Fernandez F 6-10 245 Lexus Williams G 5-11 155 Nick Davidson G 6-3 200 Jubril Adekoya F 6-7 225 Alec Peters F 6-8 225 David Chadwick F 6-9 220 E. Victor Nickerson G/F 6-7 195	Keith Carter G 6-0 185 So. Jordan Coleman G 6-5 190 Sr. LaVonte Dority G 6-1 200 Sr. Bobby Capobianco F 6-10 235 5 th /Sr. Moussa Gueye C 7-0 270 5 th /Sr. Clay Yeo G/F 6-4 180 Fr. Vashil Fernandez F 6-10 245 Jr. Lexus Williams G 5-11 155 Fr. Nick Davidson G 6-3 200 Fr. Jubril Adekoya F 6-7 225 Fr. Alec Peters F 6-8 225 Fr. David Chadwick F 6-9 220 Sr./Jr.

^ - must sit out entire 2013-14 season due to NCAA transfer regulations; will have two seasons of eligibility remaining

Coaching Staff

Head Coach: **Bryce Drew** (Valparaiso, 1998) – 3rd season Assistant Coaches: **Roger Powell Jr.** – 3rd season; **Luke Gore** – 12th season; **Matt Lottich** – 1st season Director of Basketball Operations: **Will Phipps** – 3rd season Graduate Assistant/Strength Coach: **Derek Bol** – 2nd season Graduate Manager: **Ben Boggs** – 1st season

Valpo All-Time Versus Youngstown State

Date	Site	W/L	Score
Jan. 17, 2008	Youngstown, Ohio	W	67-61
Feb. 16, 2008	Valparaiso, Ind.	W	77-58
Dec. 4, 2008	Youngstown, Ohio	W	68-57
Feb. 28, 2009	Valparaiso, Ind.	W	67-59
Jan. 14, 2010	Valparaiso, Ind.	W	70-66
Feb. 13, 2010	Youngstown, Ohio	W	77-75
Jan. 7, 2011	Valparaiso, Ind.	W	79-55
Feb. 5, 2011	Youngstown, Ohio	W(ot)	86-78
Mar. 1, 2011	Valparaiso, Ind.	W	80-71
Jan. 13, 2012	Valparaiso, Ind.	W	76-62
Feb. 11, 2012	Youngstown, Ohio	L	71-53
Jan. 30, 2013	Youngstown, Ohio	L	80-68
Feb. 26, 2013	Valparaiso, Ind.	W	73-64
Jan. 23, 2014	Youngstown, Ohio	W	74-71
(only games	since joining Horizon	League	listed)

All-time series: Valpo leads 28-9 At Valpo: Valpo leads 18-1 At YSU: Valpo leads 9-8 At neutral site: Valpo leads 1-0

Pronunciation Guide

Jubril Adekoya: juh-BRILL add-uh-KOY-uh LaVonte Dority: la-VON-tay Vashil Fernandez: va-SHEEL Moussa Gueye: MOO-suh GAY Clay Yeo: YO

Among the Horizon League Leaders

Individual Leaders (within top 5)

Inuiviuua	ii Leauers (within	top 3)	
Lavonte Dority	3-Point Pct.	2nd	.444
Lavonte Dority	Free Throw Pct.	3rd	.847
Lavonte Dority	3-Pointers/Game	4th	2.1
Lavonte Dority	Scoring	5th	16.7
Vashil Fernandez	Blocked Shots	3rd	1.7
Moussa Gueye	Blocked Shots	2nd	2.1
Rebounding Offense Rebounding Defense Rebounding Margin Field Goal Pct. Defen 3-Point Pct. Blocked Shots	Leaders (within to	1st 1st 1st 2nd 2nd 2nd	37.8 31.7 +6.0 .389 .376 5.4
Scoring Margin		3rd	+6.5
Field Goal Pct.		3rd	.471



Contact: AARON LEAVITT Aaron.Leavitt@valpo.edu Office: 219.464.6953 Cell: 219.476.6680 www.valpoathletics.com Valpo Sports Media Relations Athletics-Recreation Center 1009 Union Street Valparaiso IN 46383



Bryce Drew Head Coach 3rd Season 64-32 overall and at Valpo Valparaiso, 1998

Bryce Drew was named head coach of the Valparaiso men's basketball program in May of 2011.

Drew guided the Crusaders to their second straight Horizon League regular season title during the 2012-2013 season and also led Valpo to its first Horizon League Championship crown, returning the Crusaders to the NCAA Tournament for the first time since 2004 - the program's 12th postseason berth in the last 18 seasons. Along the way, Valpo won a school-record 26 games, including a RC and a Division Lett 10 true road victories. Drew guided four players this season who earned postseason honors from the Horizon

record 16 victories at the ARC and a Division I-best 10 true road victories. Drew guided four players this season who earned postseason honors from the Horizon League, including a pair of All-Region honorees in Ryan Broekhoff and Kevin Van Wijk.

Drew led Valpo to 22 victories in his rookie season at the helm of the program, including a 14-4 mark in Horizon League play to capture the league regular season title by two games. He also guided the Crusaders to the Postseason NIT. Drew was honored as the Horizon League Coach of the Year for his efforts on the bench, while he coached two First Team All-League selections in Van Wijk and Broekhoff, the latter of whom was named the league Player of the Year and an Honorable Mention All-American.

Drew, the most decorated player in Crusader men's basketball history, spent the six seasons prior to his hiring as head coach as a member of the Valparaiso coaching staff, including the previous five years as associate head coach. Drew, who helped guide Valpo through their transition into a top-ten league in the Horizon League, became just the fourth new head coach of the Crusader men's basketball program in the last 31 years.

Drew joined the Valparaiso coaching staff prior to the 2005-2006 season, and over his six seasons on the bench as an assistant/associate helped lead the Crusaders to 102 victories. With Drew on the staff, Valpo moved into the Horizon League in 2007-2008 and returned to the postseason with a trip to the College Basketball Invitational, where it won its first-round game at Washington. In his final season as associate head coach, he helped guide the Crusaders to 23 wins and a postseason berth in the CollegeInsider.com Tournament while receiving votes in the ESPN/USA Today Top 25 Coaches Poll for four consecutive weeks.

Drew has coached 13 players who have gone on to play professional basketball overseas. He has helped coach Valparaiso as it has led the Horizon League in scoring twice, while the program also set the Horizon League single-season record for 3-pointers made (330) during the 2007-2008 season. Drew was recognized among the league's and nation's top assistant coaches by Hoop Scoop and Jeff Goodman of FoxSports.com and also has been named among the Top Recruiters of Chicago by the Chicago Sun-Times.

As a student-athlete, Drew cemented himself as the best player in Valparaiso men's basketball history. Drew, who arrived at Valpo after earning Indiana Mr. Basketball honors and being named Indiana Gatorade Player of the Year in 1994, began his career by garnering Mid-Continent Conference Newcomer of the Year and Mid-Con Tournament MVP honors as a freshman. Drew, a four time All-Conference honoree, shined during the conference tournaments, earning All-Tournament Team honors each of his four seasons and picking up three Mid-Continent Conference Tournament MVP awards. He was also twice decorated as Mid-Con Most Valuable Player, one of only four players to be so honored twice in their career. Drew's career culminated as a senior by being named a Third Team All-American by the Basketball Times.

Drew led the Crusaders to four Mid-Continent Conference regular season championships, four tournament titles and three trips to the NCAA Tournament. Drew, the career leader in points (2,142), three-point field goals (364) and assists (626) at Valpo, etched his name into the American consciousness in 1998 when he hit "The Shot" in the first round of the NCAA Tournament to beat Ole Miss. The play, in which Drew caught a tip pass from teammate Bill Jenkins off a full-court feed from Jamie Sykes, won Drew an ESPY award and gave Valpo its first NCAA Tournament win in school history, propelling the Crusaders to the Sweet Sixteen.

Drew also excelled internationally during his time on the court with the Crusaders, playing for the gold-medal winning Team USA at the World University Games in 1997. Following his collegiate career, Drew again made school history when the Houston Rockets drafted him with the 16th pick in the 1998 NBA Draft, the first time a Crusader had been chosen in the first round. Drew's NBA career lasted six seasons with the Rockets, Chicago Bulls, and Charlotte and New Orleans Hornets, with his best season coming in 2000-2001 when he started 41 games for the Bulls, averaging 6.3 points and 3.9 assists per game. A prolific shooter, Drew set a Hornet record when he connected on nine consecutive three-point attempts. He competed in the postseason twice as a pro, with Houston in 1999 and with Charlotte in 2002.

Over the course of his NBA career, Drew scored over 1,000 points and made 37% of his three-point attempts. In 1999, he was honored by the NBA with the Henry P. Iba Citizen Athlete Award for sportsmanship. Drew played alongside 12 NBAAll-Stars during his time in the NBA, including three players who were named among the Top 50 NBA Players of All Time. He also played under a quintet of head coaches who have combined for five NBA Championship rings. Following his six seasons in the NBA, Drew played professionally overseas for a season, playing for Reggio Calabria (Italian Serie A) and Pamesa Valencia (Spanish Liga ACB) before returning to the States to join the Crusader coaching staff.

Drew is twice a member of the Valparaiso University Hall of Fame, as he was inducted as an individual in 2003 and as part of the 1997-1998 Sweet Sixteen team in 2009. He also has been honored as one of the 150 most influential people in Valparaiso University's 150 years.

Drew graduated from Valparaiso in 1998 with a bachelor's degree in sports management and a minor in business. He and his wife Tara reside in Valparaiso.



Contact: AARON LEAVITT Aaron.Leavitt@valpo.edu Office: 219.464.6953 Cell: 219.476.6680 www.valpoathletics.com Valpo Sports Media Relations Athletics-Recreation Center 1009 Union Street Valparaiso IN 46383

#0 Keith Carter Guard * 6'0" * 185 lbs. * Sophomore Maywood, III. * Proviso East [Saint Louis]



2013-14: Sat out first semester of season due to NCAA transfer regulations ... debuted in the starting lineup Dec. 21 against Southeastern, tallying eight points, five assists, three rebounds and two steals ... played a team-high 28 minutes the next day at UCF, going for six points, four assists and three rebounds ... scored five

points and grabbed two rebounds Dec. 29 at East Tennessee State ... went 7-of-8 from the floor in exploding for 19 points in win over UIC Jan. 2 ... went a perfect 5-of-5 in the second half for 13 points to help Crusaders overcome eight-point halftime deficit ... scored 10 points and grabbed five rebounds off the bench Jan. 4 at Oakland ... nailed all three of his field goal attempts, including a pair of 3-pointers, to score 10 points while also handing out a game-high five assists in Jan. 18 win over Milwaukee ... scored all eight of his points in the final 5:30 of Valpo's win at Youngstown State Jan. 24 ... hit a pair of baskets which gave the Crusaders the lead in final 3:30 of win over the Penguins ... scored seven points and tallied career-high three steals in Jan. 29 win over Green Bay ... hit a pair of first-half 3-pointers in eight-point effort Feb. 15 in win at Milwaukee to help Crusaders push out an early lead.

2012-13 (Saint Louis): Appeared in three games for the Billikens as a freshman while dealing with an injury ... scored six points in 21 minutes against Eastern Illinois and three points in 14 minutes versus USC Upstate ... also saw action against Santa Clara ... transferred to Valpo prior to the start of the spring semester.

Prep: A four-year letterwinner for the Pirates ... runner-up for Illinois Mr. Basketball 2012 ... a first-team All-State honoree from both the Associated Press and Chicago Tribune as a senior ... helped lead Proviso East to a runner-up finish in the 4A state championship and a 32-1 record during his final season ... averaged more than 20 points and five assists per game as a senior ... earned All-Conference honors his junior and sophomore seasons ... named MVP of the Proviso West Tournament his senior year after averaging more than 17 ppg during the four-game tourney ... played AAU basketball for Next Level Performance.

Personal: Keith is the son of Keith Carter Sr. and Rosalyn Martin ... major is sports management ... born April 26, 1994.

Points	19, UIC (1/2/14)
Rebounds	5, at Oakland (1/4/14)
Assists	5, twice (M.R. 1/18/14)
Steals	3, Green Bay (1/29/14)
Blocks	1, twice (M.R. 1/25/14)
FG Made	7, UIC (1/2/14)
3PT Made	2, five times (M.R. 2/15/14)
FT Made	4, Green Bay (1/29/14)



Contact: AARON LEAVITT Aaron.Leavitt@valpo.edu Office: 219.464.6953 Cell: 219.476.6680 www.valpoathletics.com Valpo Sports Media Relations Athletics-Recreation Center 1009 Union Street Valparaiso IN 46383

#2 Jordan Coleman Guard * 6'5" * 190 lbs. * Senior North Hollywood, Calif. * Calabasas [Southwestern Illinois College/Hawai'i]



2013-14: Set new career high in season opener, pouring in team-high 16 points in win over Murray State Nov. 8 ... output against Racers was highlighted by 8-of-8 effort from foul line ... also matched career best with eight rebounds ... scored 14 points in Nov. 10 win over North Park, while also adding four rebounds, three

assists, two steals and two blocked shots ... led Crusaders with 15 points and eight rebounds at Illinois Nov. 13 ... went 9-of-10 from the free throw line en route to 11 points and seven rebounds at Ohio Nov. 17 ... scored 12 points at Evansville Nov. 20 ... matched career best with 16 points on 6-of-7 shooting from the field in win over James Madison Nov. 23 ... also set new career high with four assists against the Dukes ... scored 15 points, including 7-of-8 from the foul line, to help in win against UCF Nov. 26 ... played just eight minutes due to injury Nov. 29 against Mercer, missing Nov. 30 game versus Cincinnati Christian ... returned to lineup Dec. 4 at Ball State with nine points and seven rebounds ... scored 10 of his 12 points in Dec. 14 come-from-behind win over Loyola Marymount in the second half ... totaled 13 points, team-high six rebounds and three assists without committing a turnover Jan. 2 in HL-opening win over UIC ... scored 12 points, all in the first half, and handed out three assists at Oakland Jan. 4 ... led Crusaders with 10 points Jan. 10 against Wright State ... missed Jan. 15 game at Detroit due to injury ... returned against Milwaukee Jan. 18 with eight points on 3-of-4 shooting in the win ... converted key 3point play with 4:11 to play against the Panthers to help secure the win ... scored all seven of his points in Feb. 1 win at UIC in the second half ... picked up first career double-double in Feb. 15 win at Milwaukee, scoring 14 points and grabbing a career-high 11 rebounds ... was a perfect 5-of-5 from the floor in the win over the Panthers ... scored eight points Feb. 20 at Green Bay.

2012-13: Made his debut as a junior for the Crusaders ... appeared in 29 games off the bench for Valpo, averaging 14.9 minutes and 4.4 points per game ... debuted against Georgia Southern Nov. 19, scoring 15 points in 24 minutes ... connected on all four of his 3-point attempts against the Eagles ... also grabbed five rebounds in the season-opening win ... made first five triples of his Crsuader career ... played a season-high 27 minutes at Nebraska, scoring six points and recording six rebounds ... scored eight points in back-to-back games Nov. 18 at Kent State and Nov. 23 vs. Chicago State ... tallie season-best four steals Dec. 22 in win over Purdue Calumet ... scored 10 points in win at Murray State Dec. 29 ... approached a double-double in Horizon League victory over Cleveland State Jan. 4, ending the night with nine points and a season-best eight rebounds ... scored eight points at Youngstown State Jan. 30 ... recorded nine points and four rebounds, including three offensive, in victory against UIC Feb. 5.

Southwestern Illinois College: Played in 27 games as a sophomore at Southwestern Illinois Junior College last year ... an All-Conference honoree ... helped team to 21 victories ... finished second on the team with 10.2 points per game ... also averaged three rebounds and three assists per game.

Hawai'i: Appeared in two games off the bench for the Warriors in the 2010-2011 season.

Prep: Played at Calabasas High School (Calif.) ... averaged 19.8 points and 5.5 rebounds per game during senior season ... first-team All-California Interscholastic Federation honoree ... named Player of the Year by the Ventura County Coaches Association ... also named

CAREER HIGHS (at Valpo)		league MVP, as well as team MVP.	2013-14 SEASON HIGHS	
Points Rebounds Assists Steals Blocks FG Made 3PT Made	 16, twice (M.R. 11/23/13) 11, at Milwaukee (2/15/14) 4, James Madison (11/23/13) 4, Purdue Calumet (12/22/12) 2, four times (M.R. 1/29/14) 6, James Madison (11/23/13) 4, Georgia Southern (11/9/12) 	Duren Coleman and Hugh and Tanya Coleman major is physical education born September 19, 1992.	Points Rebounds Assists Steals Blocks FG Made 3PT Made	 16, twice (M.R. 11/23/13) 11, at Milwaukee (2/15/14) 4, James Madison (11/23/13) 2, three times (M.R. 12/29/13) 2, twice (M.R. 1/29/14) 6, James Madison (11/23/13) 2, twice (M.R. 11/20/13)
FT Made	9, at Ohio (11/17/13)		FT Made	9, at Ohio (11/17/13)



Contact: AARON LEAVITT Aaron.Leavitt@valpo.edu Office: 219.464.6953 Cell: 219.476.6680 www.valpoathletics.com Valpo Sports Media Relations Athletics-Recreation Center 1009 Union Street Valparaiso IN 46383

#4 LaVonte Dority Guard * 6'1" * 200 lbs. * Senior Chicago, III. * Foreman [USF]

2013-14: Opened season with nine-point effort in win over Murray State Nov. 8 ... scored driving layup with less than nine seconds to play to secure the victory over the Racers ... nearly perfect from the floor in Nov. 10 win over North Park, going 7-of-8 from the field, including 5-of-6 from beyond the arc for a career-high 21 points ... scored 12 points at Illinois Nov. 13 ... hit six shots from the floor and 6-of-7 from the foul line for team-high 20 points Nov. 17 at Ohio ... scored 17 points on 6-of-10 shooting at Evansville Nov. 20, to go with three rebounds and three assists ... recorded 15 points and also tallied three rebounds and five assists, while setting a new career high with three steals in Nov. 23 win

over James Madison ... went perfect 7-of-7 from foul line in 12-point effort in Nov. 26 win over UCF ... set then career high with 31 points in tripleovertime game against Mercer Nov. 29 in 52 minutes of action ... tallied seven made field goals and smashed career best with 14 free throws against the Bears ... also set career bests with five rebounds and six assists versus Mercer ... led Crusaders with 16 points, including three 3-pointers, in Dec. 4 win at Ball State ... matched game high with 21 points on career-best nine baskets against Saint Louis Dec. 7 ... scored 15 of his points in the second half, including game-tying layup with 3.8 seconds to play before SLU buzzer-beater ... scored all 10 of his points in the second half of come-from-behind win over Loyola Marymount Dec. 14 ... went 7-of-9 from the floor, including 4-of-5 from 3-point range, for team-high 18 points in just 17 minutes in victory against Southeastern Dec. 21 ... led Crusaders with 14 points at UCF Dec. 22 ... scored team-best 14 points Dec. 29 at East Tennessee State ... matched career high with six assists while also scoring 14 points for the third straight game in win over UIC Jan. 2 ... led Crusaders with 20 points, including four 3-pointers, and also handed out five assists Jan. 4 at Oakland ... scored 20 points, including a 13-of-16 effort from the foul line, in win at Detroit Jan. 15 ... tied career highs for field goals (9) and 3-pointers (5) made, as well as rebounds (5) in 27-point effort in victory over Milwaukee Jan. 18 ... scored 19 of his points in the first half, staking Valpo to a 10-point halftime lead ... named HL co-Player of the Week for his efforts against Detroit and Milwaukee ... made it back-to-back 27-point outputs, leading all players in win at Youngstown State Jan. 23 ... finished 8-of-12 from the floor, including 3-of-4 from downtown, and 8-of-8 from the foul line against the Penguins ... tied for team-high honors with 10 points Jan. 25 at Cleveland State ... led way with 26 points on 9-of-12 shooting in win over Green Bay Jan. 29 ... connected on all six of his free throw attempts as well ... scored 14 points in the first seven-plus minutes to help stake Valpo to early double-figure lead ... set a new career best with 33 points in win at UIC Feb. 1 ... scored 22 points in the first half of the win over the Flames, capped by an NBA-range 3-pointer right before the halftime horn ... shot 10-of-15 from the floor, 5-of-6 from 3-point range and 8-of-10 from the foul line ... set new career best as well for field goals made and matched career highs for 3-pointers made, rebounds (5) and steals (3) ... earned Horizon League Player of the Week honors for his games against Green Bay and UIC ... tallied 13 points, four rebounds and four assists Feb. 7 against Detroit ... scored 11 points and dished out five assists without committing a turnover in Feb. 9 win over Oakland ... led the way with 19 points in Feb. 15 win at Milwaukee ... scored 13 of his points in the second half of the win.

2012-13: Became eligible to play for the Crusaders in Dec. 15 game at Missouri State ... appeared in each of the final 25 games of the season, making four starts ... named Horizon League Sixth Man of the Year ... earned team's Homer W. Drew Sr. Memorial Award, awarded to the team's most improved player ... averaged 8.6 points per game, third-best on the team ... scored in double figures on nine occasions and led Valpo in scoring three times, all in his first four games as a Crusader ... shot 82.7% from the free throw line on the season ... opened Crusader career with 20 point effort in win at Missouri State Dec. 15 ... connected on three 3-pointers against the Bears and also went 9-of-10 from the foul line ... named Horizon League co-Newcomer of the Week following his impressive debut ... followed with 14 points at Oakland two nights later ... scored 19 points, including a 10-of-12 mark from the free throw line, in victory over Purdue Calumet Dec. 22 ... hit all eight of his free throw attempts in 10-point effort versus Loyola Jan. 2 ... made a mark in his return to Chicago, scoring 18 points on 6-of-11 shooting, including three triples, in win at UIC Jan. 9 ... scored 13 points each in league games at Youngstown State (Jan. 30) and at home against UIC (Feb. 5) ... handed out season-high five assists in win over Milwaukee Feb. 1 ... tallied 12 points in front of national TV audience in BracketBusters victory against Eastern Kentucky Feb. 23 ... named the Male Newcomer of the Year for Valpo Athletics by Valparaiso's Student-Athlete Advisory Committee.

South Florida: Played in nine games, including seven starting assignments, in 2011-2012 before deciding to transfer ... averaged three points per game ... shot 45.5 percent from three-point range ... six-point, three-rebound effort against Florida Southern (Nov. 16) ... scored career-high eight points in 16 minutes against Georgia Southern (Nov. 23) ... appeared in 26 games off the bench for the Bulls as a freshman ... tallied season-high seven points against Liberty (Nov. 23) ... hauled in three rebounds against Texas Tech (Nov. 27) ... handed out four assists against Notre Dame (Feb. 12).

Prep: A product of Edwin G. Foreman High School in Chicago ... averaged 20 points, six assists and 4.8 rebounds ... earned First Team All-City honors,

	CAREER	HIGHS	(at Valpo)
nts			33, at UIC (2/

Points	33, at UIC (2/1/14)
Rebounds	5, three times (M.R. 2/1/14)
Assists	6, twice (M.R. 1/2/14)
Steals	3, twice (M.R. 2/1/14)
Blocks	1, four times (M.R. 1/25/14)
FG Made	10, at UIC (2/1/14)
3PT Made	5, three times (M.R. 2/1/14)
FT Made	14, Mercer (11/29/13)

as well as All-Conference and All-State accolades ... helped the Hornets finish 19-7 in the Chicago Public League ...rated by ESPN as one of the top 50 point guards in the country ... played AAU with Illinois Heat and Chicago Elite.

Personal: Lavonte is the son of Lorenzo James and Toya Dority ... major is communication ... born October 28, 1991.

2013-14 SEASON HIGHS Points 33, at UIC (2/1/14) Rebounds 5, three times (M.R. 2/1/14) Assists 6, twice (M.R. 1/2/14) Steals 3, twice (M.R. 2/1/14)

Blocks

FG Made

3PT Made FT Made

0, 00100 (10110 172/11)
3, twice (M.R. 2/1/14)
1, twice (M.R. 1/25/14)
10, at UIC (2/1/14)
5, three times (M.R. 2/1/14)
14, Mercer (11/29/13)



Contact: AARON LEAVITT Aaron.Leavitt@valpo.edu Office: 219.464.6953 Cell: 219.476.6680 www.valpoathletics.com

Valpo Sports Media Relations Athletics-Recreation Center 1009 Union Street Valparaiso IN 46383

#5 Bobby Capobianco Forward * 6'10" * 235 lbs. * 5th/Senior Loveland, Ohio * Loveland [Indiana]

2013-14: Opened season with nine-point, four-rebound effort in win over Murray State Nov. 8 ... matched career best with a pair of 3-point makes against the Racers ... went 5-of-6 from the floor for 12 points to go with four rebounds Nov. 10 in victory over North Park ... hit a pair of 3-pointers to score six points at Illinois Nov. 13 ... perfect 4-for-4 from the floor for nine points at Evansville Nov. 20 ... set a number of season highs off the bench in the win over UCF Nov. 26 ... scored 14 points on 5-of-6 shooting against the Knights while also



tallying nine rebounds, three blocks and three steals ... the three blocked shots was also a new career best ... picked up first career doubledouble while playing 38 minutes off the bench in triple-overtime game versus Mercer Nov. 29 ... scored career-high 23 points, 18 of which came after halftime, and pulled down 10 rebounds against the Bears ... set new career highs with eight baskets and seven free throws ... made all three of his field goal attempts in 8-point, 4-assist effort in just 12 minutes against Cincinnati Christian Nov. 30 ... registered 14 points and eight rebounds in Dec. 7 game against Saint Louis ... hit pair of 3-pointers in six-point, five-rebound game versus Southeastern Dec. 21 ... went for seven points and five rebounds next day against UCF ... tallied seven points, including five free throws, and five rebounds in Jan. 2 win over UIC ... knocked down a career-best eight free throws on 10 attempts in 10-point effort at Detroit Jan. 15 ... tallied six points and five rebounds in win over Green Bay Jan. 29 ... narrowly missed a double-double in Feb. 9 win against Oakland, scoring 10 points and grabbing nine rebounds, including six offensive boards ... scored five of his points during 7-2 spurt inside game's final four minutes.

Summer of 2013: Traveled with Athletes in Action squad on trip to Jamaica.

2012-13: Played in 30 games in his first season as a Crusader, making one start ... averaged 5.9 points and 4.5 rebounds per game ... connected on 55.1% of his field goal attempts ... scored in double figures on six occasions ... posted double-double in his Valpo debut, scoring 10 points and grabbing a season-high 11 rebounds in win over Chicago State Nov. 23 ... became first Crusader to debut with a double-double since 2005 ... scored 10 points apiece in wins over Missouri State (Dec. 15) and IUPUI (Dec. 20) ... nearly tallied a double-double at Oakland Dec. 17, scoring nine points - including a pair of 3-pointers - and pulling down nine rebounds ... tallied eight points and nine rebounds in Horizon League win over Milwaukee Feb. 1 ... approached a triple-double in league win against UIC Feb. 5, finishing the night with 10 points, nine rebounds and nine assists ... nine assists marked by far a season-high ... became first player in NCAA to post that stat line off the bench in nearly five years ... followed up with 13 points in just 13 minutes at Cleveland State Feb. 9 ... named Horizon League co-Newcomer of the Week Feb. 11 following his previous two games ... totaled 16 points on 7-of-8 shooting to go with seven rebounds in regular season finale at Green Bay Mar. 2 ... earned league's Newcomer of the Week honor to cap regular season.

2011-12: Sat out season in accordance with NCAA transfer regulations ... retains two years of eligibility ... spent summer of 2012 traveling with U.S. Eagles men's basketball team on a tour of East Asia, averaging 17 points and nine rebounds per game.

Indiana: Appeared in 57 games over two seasons with the Hoosiers ... made five starts for IU as a freshman ... totaled 96 points and 112 rebounds over his two years ... set a career high as a freshman with eight points against Northwestern ... pulled down 10 rebounds in win over George Mason ... an All-Big Ten Academic Team selection

Prep: A four-year letterwinner with the Tigers ... earned a top-100 ranking in the Class of 2009 from ESPN.com ... finished prep career as Loveland's all-time leading scorer, rebounder and shot blocker ... named league Player of the Year as a senior ... averaged a double-double in each of his final three seasons ... played in the Ohio North/South All-Star game ... also chosen to participate in the NBA Players

CAREER HIGHS (at Valpo)

	、 ・ ・ ・
Points	23, Mercer (11/29/13)
Rebounds	11, Chicago State (11/23/12)
Assists	9, UIC (2/5/13)
Steals	3, twice (M.R. 11/26/13)
Blocks	3, UCF (11/26/13)
FG Made	8, Mercer (11/29/13)
3PT Made	2, four times (M.R. 12/21/13)
FT Made	8, at Detroit (1/15/14)

Association camp ... played AAU for prestigious Indiana Elite program, which was the national runner-up in 2008.

Personal: Bobby is the son of Bob and Barbara Capobianco ... graduated with a bachelor's degree in sports media journalism from Valparaiso ... working towards his master's degree in sports media ... born October 22, 1990.

Points	23, Mercer (11/29/13)
Rebounds	10, Mercer (11/29/13)
Assists	4, Cincinnati Christian (11/30/13)
Steals	3, UCF (11/26/13)
Blocks	3, UCF (11/26/13)
FG Made	8, Mercer (11/29/13)
3PT Made	2, three times (M.R. 12/21/13)
FT Made	8, at Detroit (1/15/14)



Contact: AARON LEAVITT Aaron.Leavitt@valpo.edu Office: 219.464.6953 Cell: 219.476.6680 www.valpoathletics.com Valpo Sports Media Relations Athletics-Recreation Center 1009 Union Street Valparaiso IN 46383

#10 Moussa Gueye Center * 7'0" * 270 lbs. * 5th/Senior Thies, Senegal * SEED Academy [Alabama/Lake Land (III.) College]



2013-14: Eligible to play immediately for Valparaiso as a graduate transfer ... has one season of eligibility remaining ... made Crusader debut Nov. 8 in the starting lineup against Murray State, tallying four points, six rebounds and two blocked shots ... scored nine points, grabbed four rebounds and blocked three shots in

just 15 minutes of action Nov. 10 in win over North Park ... followed with another three-block effort at Illinois Nov. 13, also coming up with a pair of steals ... went for seven points and five rebounds, along with two blocked shots, Nov. 17 at Ohio ... set new Crusader high with four blocked shots and also added six points and four rebounds at Evansville Nov. 20 ... pulled down 11 rebounds in win over James Madison Nov. 23, the first double-figure rebounding effort of his career ... scored eight points in win over UCF Nov. 26 ... posted six points and six rebounds before fouling out Nov. 29 against Mercer ... scored a then career-high 10 points in victory against Cincinnati Christian on Nov. 30 ... blocked three shots in win at Ball State Dec. 4 ... tallied six points, tied season high with four blocked shots and set new career best with 13 rebounds versus Saint Louis Dec. 7 ... registered six points, eight rebounds and two blocks in win Dec. 14 over Loyola Marymount ... six of his eight boards against the Lions came on the offensive end ... led all players with 11 rebounds while also scoring three points and blocking two shots Jan. 4 at Oakland ... totaled seven points and seven rebounds Jan. 10 versus Wright State ... pulled down six rebounds in 15 minutes off the bench Jan. 15 at Detroit ... scored four points and led all players with 12 rebounds, one off his career high, in victory over Milwaukee Jan. 18 ... set new career high with 11-point effort Jan. 23 in win at Youngstown State, also pulling down six rebounds ... hit all five of his free throw attempts against the Penguins, also a career best ... posted four points and five rebounds in Feb. 1 win at UIC ... matched season best with four blocked shots and also paced Crusaders with six rebounds Feb. 7 versus Detroit ... tied Crusader singlegame record and set new career high with seven blocked shots Feb. 9 in win over Oakland ... also matched his season best with four made field goals against the Grizzlies, scoring nine points ... blocked four shots and grabbed five rebounds in just 12 minutes of play in Feb. 15 win at Milwaukee ... went for five points, five rebounds and five blocked shots Feb. 20 at Green Bay ... five rejections against the Phoenix included a block early in the second half which broke Valpo's team single-season record for blocks.

Alabama: Started 27 of 36 games in his junior season of eligibliity for the Crimson Tide in 2012-13 ... helped Alabama to 23 wins and a spot in the NIT quarterfinals ... averaged 3.9 rebounds and 1.4 blocks per game ... posted 1.9 blocks per game within SEC play, ranking third in the league ... blocked a season-best five shots against Kentucky ... pulled down career-high nine rebounds apiece against Lamar and Oakland ... appeared in 12 games, starting three times, in 2011-12 as a redshirt sophomore after recovering from an offseason injury ... blocked a career-best six shots in his first career start against Tennessee.

Lake Land [III.] College: Missed entire 2010-11 season due to injury ... rated as a four-star recruit by Rivals.com and a consensus pick as one of the top junior college centers in the nation ... named conference Freshman of the Year in his first season in 2009-10, averaging 10.3 points, 8.7 rebounds and 3.5 blocks per game.

Personal: Moussa is the son of the late Alioune Gueye and Lissoune Ly Sall ... working towards his master's degree in sports administration.

Points	11, at Youngstown St. (1/23/14)
Rebounds	13, Saint Louis (12/7/13)
Assists	2, twice (M.R. 12/7/13)
Steals	2, four times (M.R. 12/21/13)
Blocks	7, Oakland (2/9/14)
FG Made	4, twice (M.R. 2/9/14)
3PT Made	
FT Made	5, at Youngstown St. (1/23/14)



Contact: AARON LEAVITT Aaron.Leavitt@valpo.edu **Office:** 219.464.6953 **Cell:** 219.476.6680 www.valpoathletics.com Valpo Sports Media Relations Athletics-Recreation Center 1009 Union Street Valparaiso IN 46383

#11 Clay Yeo Guard/Forward * 6'4" * 180 lbs. * Freshman Bourbon, Ind. * Triton

2013-14: Debuted for the Crusaders Nov. 8 against Murray State, helping Valpo to win with five points, three rebounds and team-high three assists ... poured in 15 points on 6-of-8 shooting in Nov. 10 win over North Park ... also led Crusaders against the Vikings with five assists while committing just one turnover ... scored three points and grabbed four rebounds Nov. 13 at Illinois ... helped key second-half run to give Crusaders a late lead Nov. 17 at Ohio ... ended night with seven points ... went 4-of-5 from the field, including three 3-



pointers, for 11 points in team-high 30 minutes Nov. 30 in win over Cincinnati Christian ... also dished out five assists without committing a turnover in the win over the Eagles ... tallied nine points and six rebounds in Dec. 4 win at Ball State ... earned first career start in Dec. 14 win over Loyola Marymount ... returned to action Jan. 10 against Wright State after missing previous three games ... after not scoring since Dec. 21, scored five straight points early on in the second half to give Valpo the lead for good in Jan. 15 win at Detroit ... scored eight points in 16 minutes off the bench at Cleveland State Jan. 25 ... after playing just three minutes in the previous three games, played 25 key minutes off the bench in Feb. 9 win over Oakland ... limited NCAA career 3-point leader Travis Bader to just 1-of-8 3-point shooting while in the game ... hit a career-high four 3-pointers, including game-winning triple with 7.4 seconds to play to break the tie ... named Horizon League Freshman of the Week for his effort against the Grizzlies.

Prep: A four-year letterwinner for the Trojans ... helped Triton to a berth in the Indiana 1A state championship game as a senior, tallying 26 points and six rebounds in the title game ... named an Indiana All-Star as a senior after earning a spot on the state's Junior All-Star team the previous year ... Third Team All-State honoree by the Associated Press as a senior ... also helped Triton to state title game as a sophomore ... a four-time All-Conference honoree ... ended his career as Triton's all-time leading scorer ... also earned letters in golf, tennis, track and field and volleyball ... earned a sectional championship in the high jump ... played AAU basketball for MBA Select.

Personal: Clay is the son of Russ and Jenifer Yeo ... major is sports management ... born October 9, 1994.

Points	15, North Park (11/10/13)
Rebounds	6, at Ball St. (12/4/13)
Assists	5, twice (M.R. 11/30/13)
Steals	2, vs. Southeastern (12/21/13)
Blocks	2, Oakland (2/9/14)
FG Made	6, North Park (11/10/13)
3PT Made	4, Oakland (2/9/14)
FT Made	3, Murray St. (11/8/13)



Contact: AARON LEAVITT Aaron.Leavitt@valpo.edu Office: 219.464.6953 Cell: 219.476.6680 www.valpoathletics.com

Valpo Sports Media Relations Athletics-Recreation Center 1009 Union Street Valparaiso IN 46383

#14 Vashil Fernandez Forward * 6'10" * 245 lbs. * Junior Kingston, Jamaica * Princeton Day [Md.] Academy



2013-14: Set new career high with 14 points and also grabbed seven rebounds off the bench in season-opening win over Murray State Nov. 8 ... went 5-of-7 from the floor, including a pair of dunks ... pulled down eight rebounds and matched career high with four blocked shots Nov. 10 in win over North Park ... secured five rebounds Nov. 13 at Illinois ... made four free throws and also grabbed five rebounds in 13 minutes at Ohio Nov. 17 ... picked up first career double-double in Nov. 30 win over Cincinnati Christian ... scored 11 points, including a career-best five free throws, and recorded a career-

high 12 rebounds in the winning effort ... came up with a pair of huge baskets in second half of come-from-behind win over Loyola Marymount Dec. 14 ... had a dunk to give Valpo a three-point lead with eight minutes to play, and a second-chance hook shot to make it a five-point lead with six minutes to go ... tallied seven points, including three dunks, seven rebounds and three blocked shots in Dec. 21 win over Southeastern ... finished with second career double-double Dec. 29 at East Tennessee State, posting 10 points and a career-best 14 rebounds ... played entire second half against the Bucs, scoring 10 points and grabbing nine rebounds in the final 20 minutes alone ... made first career start Jan. 2 in win over UIC, posting four points, three rebounds and two blocked shots ... pulled down five rebounds and blocked three shots at Oakland Jan. 4 ... tallied six points, seven rebounds and a career-best five blocked shots Jan. 10 against Wright State ... posted eight points and five rebounds in Jan. 15 win at Detroit ... registered seven points, six rebounds and a pair of blocks Jan. 18 in victory over Milwaukee ... went for five points, six rebounds and four blocks Jan. 29 in win over Green Bay ... matched program record for blocks in a single game, rejecting seven shots Feb. 1 at UIC ... blocked four shots in the first half and followed with three second-half rejections ... also paced Crusaders against the Flames with seven rebounds.

Summer of 2013: Traveled with an Athletes in Action team to New Zealand in August ... played for Jamaica in its first-ever appearance at the FIBA Americas Championship in September ... appeared in four games for Jamaica ... picked up a blocked shot in win over Argentina, the world's third-ranked team ... grabbed two rebounds against eventual champions Mexico.

2012-13: Made 27 appearances off the bench in his first year playing for the Crusaders ... scored 30 points and grabbed 38 rebounds on the season ... averaged one blocked shot per 11 minutes of playing time ... opened Crusader career with five points, including a pair of dunks, and three rebounds in win over Georgia Southern Nov. 9 ... blocked season-high four shots in front of a national TV audience against Northern Illinois Nov. 13 ... blocked two shots in win at Kent State Nov. 18 ... grabbed five rebounds at Saint Louis Dec. 2 ... set season high with six rebounds in victory over Purdue Calumet Dec. 22, a mark he would match in just 10 minutes in BracketBusters win over Eastern Kentucky Feb. 23 ... combined to go 5-of-7 from the floor, including three dunks, in wins over Milwaukee Jan. 12 and Feb. 1 ... blocked two shots apiece in back-to-back league games against Milwaukee and UIC in early February ... named to the NABC Honors Court ... member of Horizon League Academic Honor Roll.

Summer of 2012: Made his senior international debut for Jamaica at the 2012 FIBA Men's Central American and Caribbean Basketball Championship (Centrobasket) ... debuted in win over U.S. Virgin Islands, grabbing a rebound in two minutes of action ... played three minutes and pulled down a board in bronze medal win against Panama, Jamaica's top-ever finish at the tournament.

2011-12: Sat out his first season at Valparaiso.

Prep: Concluded high school career at Princeton Day Academy in Maryland ... came on strong later in the season, posting a double-double over the second half of the year while also registering nearly five blocks per game ... helped Princeton Day to National Christian Schools Athletics Association (NCSAA) regional title ... previously played at Calabar H.S. in Jamaica ... averaged nearly a triple-double in points, rebounds and blocked shots ... led conference

		during 2009-2010 season in both rebounds		
	CAREER HIGHS	and blocked shots one of the founding play-	20	13-14 SEASON HIGHS
Points	14, Murray St. (11/8/13)		Points	14, Murray St. (11/8/13)
Rebounds	14, at East Tennessee St. (12/29/13)		Rebounds	14, at East Tennessee St. (12/29/13)
Assists	1, ten times (M.R. 2/1/14)	2008-2009 and 2009-2010.	Assists	1, six times (M.R. 2/1/14)
Steals	1, eight times (M.R. 2/20/14)		Steals	1, six times (M.R. 2/20/14)
Blocks	7, at UIC (2/1/14)		Blocks	7, at UIC (2/1/14)
FG Made	5, twice (M.R. 12/29/13)		FG Made	5, twice (M.R. 12/29/13)
3PT Made		January 16, 1992.	3PT Made	
FT Made	5, Cincinnati Christian (11/30/13)		FT Made	5, Cincinnati Christian (11/30/13)



Contact: AARON LEAVITT Aaron.Leavitt@valpo.edu Office: 219.464.6953 Cell: 219.476.6680 www.valpoathletics.com Valpo Sports Media Relations Athletics-Recreation Center 1009 Union Street Valparaiso IN 46383

#15 Lexus Williams Guard * 5'11" * 155 lbs. * Freshman Chicago, III. * Marist

2013-14: Debuted for the Crusaders, playing 21 minutes off the bench in win over Murray State Nov. 8 ... finished season opener with eight points ... scored six points, led Crusaders with four steals and dished out four assists without a turnover in Nov. 10 win over North Park ... scored five points and grabbed four rebounds Nov. 13 at Illinois ... also did not commit a turnover in 26 minutes of action ... scored eight points in 29 minutes off the bench Nov. 20 at Evansville, also adding four assists ... earned first career start against

James Madison on Nov. 20 at Evansyme, also adding four assists ... earlied first career start against James Madison on Nov. 23, responding with 12 points (5-7 FG, 2-3 3PT) and four steals ... scored nine points in first 6:07 en route to a 10point, four-assist effort in victory over UCF Nov. 26 ... set new career high in scoring in the first half alone Nov. 29 against Mercer, eventually playing 51 minutes in the triple-overtime game and scoring 15 points ... made it four straight games in double figures in win over Cincinnati Christian Nov. 30, scoring 11 points, grabbing career-best eight rebounds and also tallying four assists and three steals ... posted nine points and four rebounds in win at Ball State Dec. 4 ... handed out five assists at East Tennessee State Dec. 29 ... scored 11 points and dished out three assists without a turnover in HL-opening win over UIC Jan. 2 ... scored eight of his points in first two minutes of second half against the Flames to help Crusaders overcome eight-point halftime deficit ... scored 11 points, all in the first half, Jan. 4 at Oakland ... tallied three steals Jan. 10 versus Wright State ... led the Crusaders with a season-best 22 points at Detroit Jan. 15 ... went 5-of-7 from the field, including a pair of 3-pointers, and 10-of-12 from the foul line ... scored 11 of his points in the final three minutes to help secure the victory ... scored 12 points, 10 of which came in the second half, and grabbed four rebounds Jan. 18 in win over Milwaukee ... named HL Freshman of the Week for a second time for his efforts against Detroit and Milwaukee ... dished out career-best eight assists while committing just one turnover in Jan. 29 win over Green Bay ... tallied nine points and four rebounds in Feb. 1 win at UIC ... scored nine points, including a perfect 6-of-6 effort from the foul line, Feb. 15 in win at Milwaukee.

Prep: A four-year letterwinner for the Redhawks ... earned All-Conference honors as a senior ... led Marist to regional final during his final season after helping program capture the regional championship as a junior ... set program record for assists as a senior ... named SouthtownStar Boys Basketball Player of the Week in November of 2012 after averaging better than 26 points per game in leading Marist to the District 218 tournament title ... played AAU basketball for the D-Rose All-Stars for two years after previously playing with Ferrari.

Personal: Lexus is the son of Reggie and Annetta Williams ... major is accounting ... born May 23, 1995.

Points	22, at Detroit (1/15/14)
Rebounds	8, Cincinnati Christian (11/30/13)
Assists	8, Green Bay (1/29/14)
Steals	4, twice (M.R. 11/23/13)
Blocks	1, three times (M.R. 2/1/14)
FG Made	6, Mercer (11/29/13)
3PT Made	3, twice (M.R. 1/4/14)
FT Made	10, at Detroit (1/15/14)





Contact: AARON LEAVITT Aaron.Leavitt@valpo.edu Office: 219.464.6953 Cell: 219.476.6680 www.valpoathletics.com

Valpo Sports Media Relations Athletics-Recreation Center 1009 Union Street Valparaiso IN 46383

#23 Jubril Adekoya Forward * 6'7" * 225 lbs. * Freshman Tinley Park, III. * Andrew

2013-14: Debuted Nov. 8 against Murray State, playing two minutes off the bench ... nailed all four of his field goal attempts in 11-point effort in win over North Park Nov. 10 ... scored a basket late in game Nov. 13 at Illinois ... played 14 of the final 15 minutes at Evansville Nov. 20, registering four points, three rebounds and six assists without committing a turnover ... Crusaders outscored the Aces by 16 points when Adekoya was in the game ... earned first career start Nov. 23 against James Madison, scoring eight points and pulling down

four rebounds ... tallied eight points and three rebounds in victory over UCF on Nov. 26 ... scored six points Nov. 29 versus Mercer ... tallied seven points and a career-best eight rebounds Nov. 30 in win over Cincinnati Christian ... scored 12 points on 5-of-6 shooting at Ball State Dec. 4 ... also grabbed eight rebounds in the win over the Cardinals ... registered seven points and three rebounds against Saint Louis Dec. 7 ... scored seven points and tallied two steals in Dec. 14 win over Loyola Marymount ... went 4-of-5 from the field, including a 3-pointer, for 11 points Dec. 22 at UCF ... registered four points and six rebounds at East Tennessee State Dec. 29 ... tallied eight points and four rebounds in Horizon League opening win Jan. 2 over UIC ... recorded four steals, all in the first half, Jan. 4 at Oakland ... pulled down five rebounds against Wright State Jan. 10 ... re-inserted into starting lineup Jan. 15 at Detroit and responded with 11 points (4-of-5 FG) and a season-best nine rebounds ... grabbed five rebounds Jan. 18 in win over Milwaukee ... set new career best with 13 points in Jan. 23 win at Youngstown State, going 4-of-7 from the floor and 5-of-7 from the foul line ... led Crusaders with seven rebounds at Cleveland State Jan. 25 ... hit all five of his shots from inside the arc, tallying 12 points and five rebounds in Jan. 29 win over Green Bay ... scored eight points in Feb. 15 win at Milwaukee ... tied for team-high honors with 11 points on 4-of-6 shooting Feb. 20 at Green Bay.

Prep: A four-year letterwinner for the Thunderbolts ... a Third Team All-State honoree as a senior ... two-time All-Area and three-time All-Conference honoree ... finished career as school's all-time leading scorer and rebounder ... also set program records for single-game and single-season rebound totals, as well as mark for most free throws in a game and most field goals in a career ... three-time First Team All-Tournament honoree at Kankakee Holiday Tournament, earning MVP honors in 2012 ... also earned two letters in track and field, setting freshman and sophomore distance records in the discus and shot put ... played AAU basketball for Meanstreets Basketball, along with teammate Nick Davidson ... Meanstreets won a number of tournaments, including adidas Invitational and Nike Best of the Midwest Tournament.

Personal: Jubril is the son of Ade and Sade Adekoya ... major is sports management with a business minor ... born December 30, 1994.

Points	13, at Youngstown St. (1/23/14)
Rebounds	9, at Detroit (1/15/14)
Assists	6, at Evansville (11/20/13)
Steals	4, at Oakland (1/4/14)
Blocks	1, twice (M.R. 1/25/14)
FG Made	5, twice (M.R. 1/29/14)
3PT Made	1, four times (M.R. 2/20/14)
FT Made	5, twice (M.R. 1/23/14)





Contact: AARON LEAVITT Aaron.Leavitt@valpo.edu **Office:** 219.464.6953 **Cell:** 219.476.6680 www.valpoathletics.com Valpo Sports Media Relations Athletics-Recreation Center 1009 Union Street Valparaiso IN 46383

#25 Alec Peters Forward * 6'8" * 225 lbs. * Freshman Washington, III. * Washington

2013-14: Debuted Nov. 8 against Murray State with 12 points and eight rebounds ... 12 points was most by a Crusader freshman in their debut since 2008 ... was also first Crusader to start season opener as a freshman since 2008 ... scored nine points and also recorded four rebounds and three assists in win over North Park Nov. 10 ... named Horizon League Freshman of the Week for the season's opening weekend ... scored seven points and grabbed three rebounds while not committing a turnover in 30 minutes of play at Illinois Nov. 13



... posted first career double-double with 16 points and game-high 13 rebounds at Ohio Nov. 17 ... also came up with three steals against the Bobcats ... smashed career high with 30 points Nov. 20 at Evansville, going 10-of-15 from the floor, including 7-of-11 from 3-point range ... first Crusader to connect on at least seven triples since Ryan Broekhoff at Milwaukee on Jan. 12, 2013 ... 30 points was most by a Crusader freshman since Raitis Grafs scored 30 against Belmont on Jan. 10, 2000, and most by any Horizon League freshman since Ray McCallum scored 31 at Eastern Michigan on Dec. 11, 2010 ... posted 15 points in Crusaders' win over James Madison Nov. 23 ... named HL Freshman of the Week for second time following Evansville/JMU games ... led way for Valpo with 16 points, including four 3-pointers, in Nov. 26 victory over UCF ... scored 13 of his 22 points Nov. 29 against Mercer in the three overtime periods ... ended the night 8-of-17 from the floor, coming up one rebound shy of a double-double with nine boards and also adding a career-high five assists ... hit all five of his field goal attempts, including a pair of 3-pointers, for 13 points in just 16 minutes Nov. 30 against Cincinnati Christian ... posted eight points and six rebounds Dec. 7 versus Saint Louis ... scored 30 points for the second time this season in Dec. 14 win over Loyola Marymount ... went 9of-16 from the field, including 4-of-7 from 3-point range, and 8-of-9 from the foul line to finish with 30 points ... also tied for game-high honors with eight rebounds ... became just the fifth Crusader in the last 18 years to have multiple 30-point games in a career, and the first to do so as a freshman ... honored as College Sports Madness HL Player of the Week, as well as HL Freshman of the Week from the league office for the third time ... scored 16 points in just 16 minutes in win over Southeastern Dec. 21, going 6-of-9 from the floor, including 4-of-5 from 3-point range ... narrowly missed double-double Dec. 29 at East Tennessee State, finishing with 13 points and nine rebounds ... scored nine points and grabbed four rebounds in his Horizon League debut Jan. 2 in win over UIC ... hit all six of his shots from inside the 3-point line for 12 points Jan. 4 at Oakland ... tallied nine points and six rebounds Jan. 10 against Wright State ... grabbed six rebounds in win over Milwaukee Jan. 18 ... scored nine points and grabbed seven rebounds in Jan. 23 win at Youngstown State ... tied for team-high honors with 10 points Jan. 25 at Cleveland State ... totaled eight points and seven rebounds in win over Green Bay Jan. 29 ... went 7-of-12 from the field to lead the Crusaders with 16 points against Detroit Feb. 7 ... paced Crusaders with 13 points Feb. 9 in win over Oakland ... chipped in eight points and four rebounds in win at Milwaukee Feb. 15 ... went 5-of-7 from the floor and tied for team-high honors with 11 points and five rebounds Feb. 20 at Green Bay.

Prep: A four-year letterwinner for the Panthers ... finished fifth in Illinois Mr. Basketball voting as a senior ... led Washington to 28 wins and a spot in the regional finals in his final season ... a First Team All-State selection in each of his final two seasons ... also twice earned First Team All-Conference honors ... team led squad to title at State Farm Tournament of Champions as a senior, earning tournament MVP honors ... played AAU basketball for Peoria Irish ... also earned two letters in football.

Personal: Alec is the son of Jeff and Carrie Peters ... major is sports management ... born April 13, 1995.

Points	30, twice (M.R. 12/14/13)
Rebounds	13, at Ohio (11/17/13)
Assists	5, Mercer (11/29/13)
Steals	3, at Ohio (11/17/13)
Blocks	1, five times (M.R. 2/15/14)
FG Made	10, at Evansville (11/20/13)
3PT Made	7, at Evansville (11/20/13)
FT Made	8, Loyola Marymount (12/14/13)



Contact: AARON LEAVITT Aaron.Leavitt@valpo.edu Office: 219.464.6953 Cell: 219.476.6680 www.valpoathletics.com Valpo Sports Media Relations Athletics-Recreation Center 1009 Union Street Valparaiso IN 46383

#32 David Chadwick Forward * 6'9" * 220 lbs. * Senior/Junior Charlotte, N.C. * Hargrave Military Academy [Rice]



2013-14: Made his Crusader debut off the bench versus Murray State Nov. 8 ... played four minutes, dishing out one assist ... scored first basket at Valpo against North Park Nov. 10, ending night with nine points and two rebounds in 19 minutes ... knocked down 3-pointer against the Vikings as well ... after missing four games

due to injury, returned to floor Nov. 30 against Cincinnati Christian ... led Crusaders in scoring against the Eagles, scoring 14 points on 6of-9 shooting ... scored seven points off the bench and added five rebounds in 13 minutes in win over Southeastern Dec. 21 ... knocked down a 3-pointer the next day against UCF ... started second half at East Tennessee State Dec. 29, playing eight minutes and registering two points, three rebounds, an assist and a steal.

Summer of 2013: Traveled with Athletes in Action squad on tour of Lithuania.

2012-13: Sat out season due to NCAA transfer regulations ... retained two seasons of eligibility.

Rice: Appeared in 52 games over his two years with the Owls.

Prep: Spent post-graduate season playing at Hargrave Military Academy (Chatham, Va.) prior to arriving at Rice ... started for a Wildcats squad which reached the #1 ranking nationally, finished their season 24-1 and was semifinalists at the National Prep Championships ... played his high school basketball at Charlotte Latin School ... earned a spot on the North Carolina Independent School Athletic Association All-State Team as a senior ... also earned First Team All-County honors ... averaged 19 points, 12 rebounds and four blocks per game in his final season with the Hawks ... shot 53 percent from the floor.

Personal: David is the son of David and Marilynn Chadwick ... married his wife, Jessie, in June of 2013 ... major is business management ... born October 29, 1989.

Points	14, Cincinnati Christian (11/30/13)
Rebounds	5, vs. Southeastern (12/21/13)
Assists	2, Cincinnati Christian (11/30/13)
Steals	1, twice (M.R. 12/29/13)
Blocks	1, twice (M.R. 12/21/13)
FG Made	6, Cincinnati Christian (11/30/13)
3PT Made	1, four times (M.R. 12/22/13)
FT Made	1, Cincinnati Christian (11/30/13)



Contact: AARON LEAVITT Aaron.Leavitt@valpo.edu **Office:** 219.464.6953 **Cell:** 219.476.6680 www.valpoathletics.com Valpo Sports Media Relations Athletics-Recreation Center 1009 Union Street Valparaiso IN 46383

#22 Nick Davidson Guard * 6'3" * 200 lbs. * Freshman Merrillville, Ind. * Andrean

2013-14: Made his Valpo debut in Nov. 10 win over North Park ... played 15 minutes off the bench in the win over the Vikings, scoring five points and also recording three rebounds and two assists ... first career basket cracked the century mark for the Crusaders in the win ... played final six minutes in win over James Madison Nov. 23 ... saw 16 minutes of action Nov. 30 against Cincinnati Christian in win, recording seven points and five assists ... hit first career 3-pointer and was a perfect 4-of-4 from the foul line ... converted 3-point play late


in win over Ball State Dec. 4 ... registered two rebounds, two assists and two steals in victory over Southeastern Dec. 21 ... knocked down a 3-pointer the next day against UCF ... hit a pair of shots from the field for four points Jan. 25 at Cleveland State.

Prep: A four-year letterwinner for the 59ers ... named Player of the Year by both the NWI Times and the Post-Tribune as a senior ... helped squad capture regional title in 2013 ... First Team All-Area in each of his final two seasons ... named an Indiana Junior All-Star following his junior season ... a four-time First Team All-Conference honoree ... helped Andrean earn sectional championships in each of his four seasons ... played AAU basketball for Meanstreets Basketball, along with teammate Jubril Adekoya ... Meanstreets won a number of tournaments, including adidas Invitational and Nike Best of the Midwest Tournament.

Personal: Nick is the son of Greg Davidson and Kathy Korwek ... major is nursing ... born June 22, 1994.

E. Victor Nickerson

Guard/Forward * 6'7" * 195 lbs. * Junior Atlanta, Ga. * Norcross [Charlotte]



Must sit out the 2013-14 season due to NCAA transfer regulations ... will have two seasons of eligiblity remaining.

Charlotte: Appeared in 30 games for the 49ers as a sophomore in 2012-13 ... made 15 starts ... averaged 5.8 points and 2.6 rebounds per game ... scored a career-high 18 points and grabbed a career-best nine rebounds at St. Bonaventure, one of five double-figure scoring efforts on the season ... played in 30 games as a freshman in 2011-12, averaging nearly 17 minutes per game.

Prep: A four-year letterwinner for the Blue Devils ... led Norcross to Georgia 5A state title as a senior ... an Honorable Mention All-State selection, as well as First Team All-Metro and First Team All-County honors ... led team with 15 points in state title game victory ... also helped squad to state championship as a freshman in 2008, as well as quarterfinal appearances as a sophomore and as a junior ... appeared in ESPN's Top 100 ranking of players in his class; was ranked as 17th-best small forward in the nation.

Personal: E. Victor is the son of Stephanie Nickerson ... major is digital media ... born October 27, 1992.

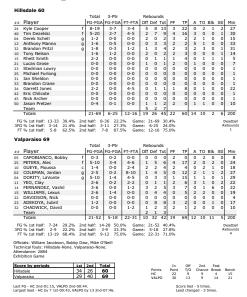




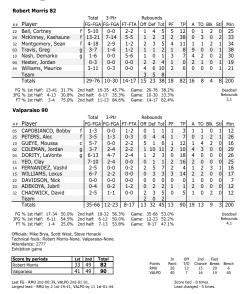
Contact: AARON LEAVITT Aaron.Leavitt@valpo.edu

Office: 219.464.6953 Cell: 219.476.6680 www.valpoathletics.com Valpo Sports Media Relations Athletics-Recreation Center 1009 Union Street Valparaiso IN 46383

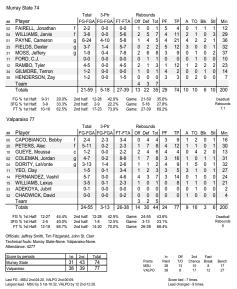
Exhibition Game #1 Saturday, Oct. 26, 2013 Valparaiso 69, Hillsdale 60



Exhibition Game #2 Saturday, Nov. 2, 2013 Valparaiso 90, Robert Morris 82



Game #1 Friday, Nov. 8, 2013 Valparaiso 77, Murray State 74



Game #2 Sunday, Nov. 10, 2013 Valparaiso 113, North Park 50

			Total	3-Ptr		Ret	ound	is .							
12	Player		FG-FGA	FG-FGA	FT-FTA	Off	Def		PF	TP	Α	то	Blk	Sti	Min
33	Weaver, Aaron	f	4-13	1-2	4-6	1	1	2	2	13	1	2	1	1	19
15	Rummel, Nate	с	0-1	0-0	0-2	1	3	4	2	0	0	1	0	0	19
34	Burnett, Cameron	g	0-1	0-1	0-0	1	0	1	0	0	2	0	0	1	11
21	Hym, Ryan	g	3-4	3-3	0-0	1	0	- 1	2	9	1	2	0	0	17
24	McGee, Reggie	g	0-3	0-3	0-0	0	3	3	0	0	0	1	0	0	18
00	Cobbs, T.J.		0-1	0-1	0-0	0	0	0	1	0	0	1	0	0	8
05	Henry, Juwan		5-19	1-3	7-8	2	1	3	1	18	1	0	0	1	26
10	Hart, Aidan		0-1	0-1	0-0	0	0	0	0	0	0	1	0	1	5
11	Lee, JayQuan		3-5	0-0	0-0	1	3	- 4	2	6	0	2	0	1	15
12	Hutchinson, Michael		0-0	0-0	0-0	0	0	0	2	0	0	0	0	0	4
13	McNamara, Matt		1-2	0-0	0-0	0	1	-1	4	2	3	1	0	1	18
15	Biko, Joe		0-0	0-0	0-0	0	0	0		0	0	0	0	0	7
23	Wilson, Michael		0-3	0-2	0-0	0	0	0	1	0	0	1	0	0	7
25	Gatz, Garrett		0-5	0-4	0-0	0	0	0	0	0	1	0	0	1	13
30	Burt, Byron		0-2	0-1	0-0	0	0	0	4	0	0	1	1	0	7
32	Kucera, Trent Team		1-1	0-0	0-0	0	0	0	0	2	0	2	0	0	6
_	Totals	_	17-61	5-21	11-16	4	13	24	22	50	9	17	2	7	200
	FG % 1st Half: 12-35 34.39			5-21 .26 19:			13 7-61		22	201	9	17	2		200
Va	lparaiso 113 • 2-0														
			Total	3-Ptr			ound								
	Player		FG-FGA	FG-FGA		Off	Def	Tot		ТР		то		Stl	Min
05	Player CAPOBIANCO, Bobby	f	FG-FGA 5-6	FG-FGA 1-1	1-2	Off	Def 4	Tot 4	0	12	2	1	0	0	17
## 05 25	Player CAPOBIANCO, Bobby PETERS, Alec	f	FG-FGA 5-6 2-4	FG-FGA 1-1 1-2	1-2 4-4	11O 0	Def 4 4	Tot 4 4	0	12 9	2 3	1	0	0	17 20
05 25	Player CAPOBIANCO, Bobby PETERS, Alec GUEYE, Moussa	f	FG-FGA 5-6 2-4 4-6	FG-FGA 1-1 1-2 0-0	1-2 4-4 1-2	0ff 0 0	Def 4 4 3	Tot 4 4 4	0 0 4	12 9 9	2 3 0	1 1 1	003	010	17 20 15
05 25 10	Player CAPOBIANCO, Bobby PETERS, Alec GUEYE, Moussa COLEMAN, Jordan	f c g	FG-FGA 5-6 2-4 4-6 5-8	FG-FGA 1-1 1-2 0-0 0-1	1-2 4-4 1-2 4-4	0ff 0 1 2	Def 4 3 2	Tot 4 4 4	0 0 4 3	12 9 9 14	2 3 0 3	1 1 1	0 0 3 2	0 1 0 2	17 20 15 22
05 25 10 02 04	Player CAPOBIANCO, Bobby PETERS, Alec GUEYE, Moussa COLEMAN, Jordan DORITY, LaVonte	f	FG-FGA 5-6 2-4 4-6 5-8 7-8	FG-FGA 1-1 1-2 0-0 0-1 5-6	1-2 4-4 1-2 4-4 2-2	0ff 0 1 2 0	Def 4 3 2	Tot 4 4 4 4	0 0 4 3 1	12 9 9 14 21	2 3 0 3 1	1 1 1 1	0 0 3 2 0	0 1 0 2 2	17 20 15 22 17
05 25 10 02 04 11	Player CAPOBIANCO, Bobby PETERS, Alec GUEYE, Moussa COLEMAN, Jordan DORITY, LaVonte YEO, Clay	f c g	FG-FGA 5-6 2-4 4-6 5-8 7-8 6-8	FG-FGA 1-1 1-2 0-0 0-1 5-6 2-3	1-2 4-4 1-2 4-4 2-2 1-1	Off 0 1 2 0 0	Def 4 3 2 1 2	Tot 4 4 4 1 2	0 0 4 3 1 0	12 9 9 14 21 15	2 3 0 3 1 5	1 1 1 0	0 0 3 2 0 0	0 1 2 2 1	17 20 15 22 17 22
10 05 02 04 11	Player CAPOBIANCO, Bobby PETERS, Alec GUEYE, Moussa COLEMAN, Jordan DORITY, LaVonte YEO, Clay FERNANDEZ, Vashil	f c g	FG-FGA 5-6 2-4 4-6 5-8 7-8 6-8 0-0	FG-FGA 1-1 1-2 0-0 0-1 5-6 2-3 0-0	1-2 4-4 1-2 4-4 2-2 1-1 2-2	Off 0 1 2 0 0 1	Def 4 3 2 1 2 7	Tot 4 4 4 1 2 8	0 4 3 1 0	12 9 14 21 15 2	2 3 0 3 1 5	1 1 1 1 0 1 2	0 3 2 0 0 4	0 1 2 2 1 0	17 20 15 22 17 22 17 22
## 05 25 10 02 04 11 14 15	Player CAPOBIANCO, Bobby PETERS, Alec GUEYE, Moussa COLEMAN, Jordan DORITY, LaVonte YEO, Clay FERNANDEZ, Vashil WILLIAMS, Lexus	f c g	FG-FGA 5-6 2-4 4-6 5-8 7-8 6-8 0-0 1-3	FG-FGA 1-1 1-2 0-0 0-1 5-6 2-3 0-0 1-2	1-2 4-4 1-2 4-4 2-2 1-1 2-2 3-4	Off 0 1 2 0 0 1 0	Def 4 3 2 1 2 7 3	Tot 4 4 4 1 2 8 3	0 4 3 1 0 1 3	12 9 14 21 15 2 6	2 3 0 3 1 5 1 4	1 1 1 0 1 2 0	0 3 2 0 0 4	0 1 2 2 1 0 4	17 20 15 22 17 22 16 22
## 05 25 10 02 04 11 14 15 22	Player CAPOBIANCO, Bobby PETERS, Alec GUEYE, Moussa COLEMAN, Jordan DORITY, LaVonte YEO, Clay YEO, Clay YEO, Clay YEO, Clay FERNANDEZ, Vashil WILLIAMS, Lexus DAVIDSON, Nick	f c g	FG-FGA 5-6 2-4 4-6 5-8 7-8 6-8 0-0 1-3 2-3	FG-FGA 1-1 1-2 0-0 0-1 5-6 2-3 0-0 1-2 0-1	1-2 4-4 1-2 4-4 2-2 1-1 2-2 3-4 1-1	Off 0 1 2 0 0 1 0 1 0	Def 4 3 2 1 2 7 3 2	Tot 4 4 4 4 1 2 8 3 3	0 4 3 1 0 1 3 0	12 9 14 21 15 2 6 5	2 3 0 3 1 5 1 4 2	1 1 1 0 1 2 0	0 3 2 0 0 4 0	0 1 2 2 1 0 4	17 20 15 22 17 22 16 22 15
10 05 02 04 11 14 15 22 23	Player CAPOBIANCO, Bobby PETERS, Alec GUEYE, Moussa COLEMAN, Jordan DORITY, LaVonte YEO, Clay FERNANDEZ, Vashil WILLIAMS, Lexus DAVIDSON, Nick ADEKOYA, Jubril	f c g	FG-FGA 5-6 2-4 4-6 5-8 7-8 6-8 0-0 1-3	FG-FGA 1-1 1-2 0-0 0-1 5-6 2-3 0-0 1-2	1-2 4-4 1-2 4-4 2-2 1-1 2-2 3-4	Off 0 1 2 0 0 1 0	Def 4 3 2 1 2 7 3	Tot 4 4 4 4 1 2 8 3 3 2	0 4 3 1 0 1 3	12 9 14 21 15 2 6	2 3 0 3 1 5 1 4	1 1 1 0 1 2 0	0 3 2 0 0 4	0 1 2 2 1 0 4	17 20 15 22 17 22 16 22
10 05 02 04 11 14 15 22 23	Player CAPOBIANCO, Bobby PETERS, Alec GUEYE, Moussa COLEMAN, Jordan DORITY, LaVonte YEO, Clay YEO, Clay YEO, Clay YEO, Clay FERNANDEZ, Vashil WILLIAMS, Lexus DAVIDSON, Nick	f c g	FG-FGA 5-6 2-4 4-6 5-8 7-8 6-8 0-0 1-3 2-3 4-4	FG-FGA 1-1 1-2 0-0 0-1 5-6 2-3 0-0 1-2 0-1 1-2 0-1 1-2	1-2 4-4 1-2 4-4 2-2 1-1 2-2 3-4 1-1 2-5	Off 0 1 2 0 0 1 0 1 0 1 0	Def 4 3 2 1 2 7 3 2 2 2	Tot 4 4 4 4 1 2 8 3 3	0 4 3 1 0 1 3 0 2	12 9 14 21 15 2 6 5 11	2 3 0 3 1 5 1 4 2 1	1 1 1 1 2 0 2	0 3 2 0 0 4 0 0	0 1 2 2 1 0 4 1 0	17 20 15 22 17 22 16 22 16 22 15 15
## 05 25 10 02 04 11 14 15 22 23	Player CAPOBIANCO, Bobby PETERS, Alec GUEYE, Moussa COLEMAN, Jordan DORITY, LaVonte YEO, Clay FERNANDEZ, Vashil WILLIAMS, Lexus DAVIDSON, Nick ADEKOYA, Jubril CHADWICK, David Team	f c g	FG-FGA 5-6 2-4 4-6 5-8 7-8 6-8 0-0 1-3 2-3 4-4 4-7	FG-FGA 1-1 1-2 0-0 0-1 5-6 2-3 0-0 1-2 0-1 1-2 0-1 1-1 1-1	1-2 4-4 1-2 4-4 2-2 1-1 2-2 3-4 1-1 2-5 0-0	Off 0 1 2 0 0 1 1 0 1 0 1 0 1 0	Def 4 3 2 1 2 7 3 2 2 1 2 1 2	Tot 4 4 4 1 2 8 3 2 2 2	0 4 3 1 0 1 3 0 2 0	12 9 14 21 15 2 6 5 11 9	2 3 0 3 1 5 1 4 2 1 1	1 1 1 1 2 0 2	0 3 2 0 4 0 4 0 0 1	0 1 2 2 1 0 4 1 0	1 2 1 2 1 2 1 2 1 2 1 1 2 1 1 1 1 1
## 05 25 10 02 04 11 14 15 22 23 32	Player CAPOBIANCO, Bobby PETERS, Alec GUEYE, Moussa COLEVAN, Jordan DORTY, LaVonte YEO, Clay FERNANDEZ, Vashil WILLIAMS, Lexus DAVIDSON, Nick ADEKOYA, Jubri Team Todas	f 9 9	FG-FGA 5-6 2-4 4-6 5-8 7-8 6-8 0-0 1-3 2-3 4-4 4-7 40-57	FG-FGA 1-1 1-2 0-0 0-1 5-6 2-3 0-0 1-2 0-1 1-1 1-1 1-1 12-18	1-2 4-4 1-2 4-4 2-2 1-1 2-2 3-4 1-1 2-5 0-0 21-27	Off 0 1 2 0 1 0 1 0 1 0 1 0 1 0 0 1 0 0 1 0	Def 4 4 3 2 1 2 7 3 2 2 1 2 1 2 3 3	Tot 4 4 4 4 4 1 2 8 3 3 2 2 2 2 39	0 4 3 1 0 1 3 0 2 0	12 9 14 21 15 2 6 5 11	2 3 0 3 1 5 1 4 2 1	1 1 1 1 2 0 2	0 3 2 0 0 4 0 0	0 1 2 2 1 0 4 1 0 1	17 20 15 22 17 22 16 22 15 15 15 15 19 200
## 05 25 10 02 04 11 14 15 22 23 32	Player CAPOBIANCO, Bobby PETERS, Alec GUEYE, Moussa COLEMAN, Jordan DORITY, LaVonte YEO, Clay FERNANDEZ, Vashil WILLIAMS, Lexus DAVIDSON, Nick ADEKOYA, Jubril CHADWICK, David Team	f c g g	FG-FGA 5-6 2-4 4-6 5-8 7-8 6-8 0-0 1-3 2-3 4-4 4-7 40-57 d half: 22	FG-FGA 1-1 1-2 0-0 0-1 5-6 2-3 0-0 1-2 0-1 1-2 0-1 1-1 1-1	1-2 4-4 1-2 4-4 2-2 1-1 2-2 3-4 1-1 2-5 0-0 21-27 2% Gat	Off 0 1 2 0 0 1 1 0 1 0 1 0 1 0	Def 4 4 3 2 1 2 7 3 2 2 1 2 2 1 2 3 3 0-57	Tot 4 4 4 4 4 1 2 8 3 3 2 2 2 39 70	0 4 3 1 0 1 3 0 2 0	12 9 14 21 15 2 6 5 11 9	2 3 0 3 1 5 1 4 2 1 1	1 1 1 1 0 1 2 0 2 1	0 3 2 0 4 0 4 0 0 1	0 1 2 2 1 0 4 1 0 1	17 20 15 22 17 22 16 22 15 15 15 19 200
## 05 25 10 02 04 11 14 15 22 23 32	Player CAPOBINCO Bobby PLEYERS, Alec: Source COLEMAN, Jondan DORITY, LaVonte YEO, Clay FERNANDEZ, Vashi WILLIAMS, Lexus DAVIDSON, Nick ADEKOYA, Jubril CHADWICK, David Team Totals F6% 1st Heft: 17-26 65.49	f c g g g	FG-FGA 5-6 2-4 4-6 5-8 7-8 6-8 0-0 1-3 2-3 4-4 4-7 40-57 d half: 22	FG-FGA 1-1 1-2 0-0 0-1 1-2 0-0 0-1 1-1 1-1 1-1 1-1 12-18 131 74.3 77 14.3 74.3 77 74.3 77 74.3 77 74.3 77 77 77 77 77 77 77 77 77 7	1-2 4-4 1-2 4-4 2-2 1-1 2-2 3-4 1-1 2-5 0-0 21-27 2% Gat 3% Gat 3	Off 0 1 2 0 1 2 0 1 0 1 0 1 0 1 0 1 0 0 1 0 0 1 0 0 1 0 0 0 1 2 0 0 0 1 2 0 0 0 0	Def 4 4 3 2 1 2 7 3 2 2 1 2 33 0-67 2-18	Tot 4 4 4 4 4 4 4 4 4 4 4 4 4 1 2 8 3 3 2 2 2 2 2 39 70 6	0 0 4 3 1 0 1 3 0 2 0 14 0.2%	12 9 14 21 15 2 6 5 11 9	2 3 0 3 1 5 1 4 2 1 1	1 1 1 1 0 1 2 0 2 1	0 3 2 0 4 0 4 0 0 1	0 1 2 2 1 0 4 1 0 1	17 20 15 22 17 22 16 22 15 15 15 19 200
## 05 25 10 02 04 11 14 15 22 23 32 32 3	Pilayer CAPOGIANCO, Bobby PETERS, Ak: GUEYE, Moussa COLEMAN, Jondan DORITY, LaVonte YEO, Clay PER, Nordan DORITY, LaVonte YEO, Clay HULLIAMS, Lexus DAVIDSON, Nick ADEKOYA, Jubel CHADWICK, David Tolas FGN 1at Hait: 17-26 65.49 FG % 1at Hait: 17-26 65.49 FG % 1at Hait: 17-26 65.49	f g g 6 2n 6 2n 6 2n	FG-FGA 5-6 2-4 4-6 5-8 6-8 0-0 1-3 2-3 4-4 4-7 40-57 d half: 22 d half: 11	FG-FGA 1-1 1-2 0-0 0-1 1-2 0-0 0-1 1-1 1-1 1-1 1-1 12-18 131 74.3 77 14.3 74.3 77 74.3 77 74.3 77 74.3 77 77 77 77 77 77 77 77 77 7	1-2 4-4 1-2 4-4 2-2 1-1 2-2 3-4 1-1 2-5 0-0 21-27 2% Gat 3% Gat 3	Off 0 0 1 2 0 0 1 0 1 0 1 0 1 0 1 0 0 1 0 0 1 0 0 1 0 0 0 1 0	Def 4 4 3 2 1 2 7 3 2 2 1 2 33 0-67 2-18	Tot 4 4 4 4 4 4 4 4 4 4 4 4 4 1 2 8 3 3 2 2 2 2 2 39 70 6	0 0 4 3 1 0 1 3 0 2 0 14 0.2% 3.7%	12 9 14 21 15 2 6 5 11 9	2 3 0 3 1 5 1 4 2 1 1	1 1 1 1 0 1 2 0 2 1	0 3 2 0 4 0 4 0 0 1	0 1 2 2 1 0 4 1 0 1	17 20 15 22 17 22 16 22 15 15 15 19 200
447 05 25 10 02 04 11 14 15 22 23 32 30 0ffit	Player CAPOBIANCO, Bobby PETERS, Alec GUEYE, Moussa COLEXAN, Jordan DORITY, LaVonte YEO, Clay FERNANGEZ, Vashi MAVIDSON, Nick ADEKOYA, Jubri CHADWICK, David Team Totals FC % 1st Hat: 17-26 65 % 1st Hat: 17-26 65 % 1st Hat: 17-26 75 % 1st Hat: 17-26 % 1st	f c g g g s 2n s 2n r, Tyler	FG-FGA 5-6 2-4 4-6 5-8 0-0 1-3 2-3 4-4 4-7 40-57 d half: 25 d half: 11 Kumpf	FG-FGA 1-1 1-2 0-0 0-1 5-6 2-3 0-0 1-2 0-1 1-1 1-2 1-1 1-2 1-2 1-2 1-2 1	1-2 4-4 1-2 2-2 1-1 2-2 3-4 1-1 2-5 0-0 21-27 2% Gau 3% Gau	Off 0 0 1 2 0 0 1 0 1 0 1 0 1 0 1 0 0 1 0 0 1 0 0 1 0 0 0 1 0	Def 4 4 3 2 1 2 7 3 2 2 1 2 33 0-67 2-18	Tot 4 4 4 4 4 4 4 4 4 4 4 4 4 1 2 8 3 3 2 2 2 2 2 39 70 6	0 0 4 3 1 0 1 3 0 2 0 14 0.2% 3.7%	12 9 14 21 15 2 6 5 11 9	2 3 0 3 1 5 1 4 2 1 1	1 1 1 1 0 1 2 0 2 1	0 3 2 0 4 0 4 0 0 1	0 1 2 2 1 0 4 1 0 1	17 20 15 22 17 22 16 22 15 15 15 19 200
*** 05 25 10 02 04 11 14 15 22 32 32 30 0ffic feed	Pilayer CAPOGIANCO, Bobby PETERS, Ak: GUEYE, Moussa COLEMAN, Jondan DORITY, LaVonte YEO, Clay PER, Nordan DORITY, LaVonte YEO, Clay HULLIAMS, Lexus DAVIDSON, Nick ADEKOYA, Jubel CHADWICK, David Tolas FGN 1at Hait: 17-26 65.49 FG % 1at Hait: 17-26 65.49 FG % 1at Hait: 17-26 65.49	f c g g g s 2n s 2n r, Tyler	FG-FGA 5-6 2-4 4-6 5-8 0-0 1-3 2-3 4-4 4-7 40-57 d half: 25 d half: 11 Kumpf	FG-FGA 1-1 1-2 0-0 0-1 5-6 2-3 0-0 1-2 0-1 1-1 1-2 1-1 1-2 1-2 1-2 1-2 1	1-2 4-4 1-2 2-2 1-1 2-2 3-4 1-1 2-5 0-0 21-27 2% Gau 3% Gau	Off 0 0 1 2 0 0 1 0 1 0 1 0 1 0 1 0 0 1 0 0 1 0 0 1 0 0 0 1 0	Def 4 4 3 2 1 2 7 3 2 2 1 2 33 0-67 2-18	Tot 4 4 4 4 4 4 4 4 4 4 4 4 4 1 2 8 3 3 2 2 2 2 2 39 70 6	0 0 4 3 1 0 1 3 0 2 0 14 0.2% 3.7%	12 9 14 21 15 2 6 5 11 9	2 3 0 3 1 5 1 4 2 1 1	1 1 1 1 0 1 2 0 2 1	0 3 2 0 4 0 4 0 0 1	0 1 2 2 1 0 4 1 0 1	17 20 15 22 17 22 16 22 15 15 15 19 200
105 25 10 02 04 11 14 15 22 23 32 32 30 ffic Soc	Player CAPOBINCD, Bobly PETERS, Alle GUEYE, Moussa COLEMAN, Jochim PETRAN, Alle YEO, Clay PERVANDEZ, Vashal WILLIAMS, Leavis DUVISON, Nick ACHOW, John Totals Total	f c g g g 6 2n 6 2n 6 2n 6 2n 7, Tyler alparait	FG-FGA 5-6 2-4 4-6 5-8 7-8 6-8 7-8 6-8 7-8 6-8 7-8 6-8 7-8 6-8 7-8 6-8 7-8 4-4 4-7 40-57 d half: 22 d half: 11 Kumpf so-COLEN 2nd T	FG-FGA 1-1 1-2 0-0 0-1 5-6 2-3 0-0 1-2 0-1 1-1 1-1 1-1 1-1 1-1 1-2 0-0 1-2 0-1 1-1 1-1 1-1 1-1 1-1 1-1 1-1	1-2 4-4 1-2 2-2 1-1 2-2 3-4 1-1 2-5 0-0 21-27 2% Gau 3% Gau	Off 0 1 2 0 0 1 1 0 0 1 0 1 0 1 0 1 0 1 0 0 1 1 0 0 1 1 0 0 1 1 2 0 0 0 1 1 2 0 0 0 1 1 2 0 0 0 1 1 2 0 0 0 0	Def 4 4 3 2 1 2 7 3 2 2 1 2 3 3 0-57 2-18 1-27 	Tot 4 4 4 4 1 2 8 3 3 2 2 2 2 39 7/ 6/ 7/	0 4 3 1 0 1 3 0 2 0 14 3.7% 7.8%	12 9 9 14 21 15 2 6 5 11 9 113	2 3 0 3 1 5 1 4 2 1 1 1 2 3	1 1 1 0 0 2 1 10 20 2 1 2 10	0 0 3 2 0 0 4 0 0 0 1 10	0 1 2 2 2 1 0 4 1 0 1 1 2 5 F	17 200 15 22 17 22 16 22 15 15 15 19 200 Deaths sebour 4,1
105 25 10 02 04 11 14 15 22 23 32 32 30 ffic Soc	Player CAPOBIANCO, Bobby PETERS, Alec GOTTER, Musses GOTTER, Musses DORTY, LaVorine YEO, Clay FERMANCE, Vasial DAVIDSON, Nick DEKOYA, Jubril CHADWICK, David FG % tar Hat: 7162 FG % tar Hat: 7162 Star, Lief Sockase, Rob Kruge Initian: Lief Bordsche, Rob Kruge Initian: Stelf Davidsche, Rob Kruge	f c g g g g g s c n r, Tyler r, Tyler 32	FG-FGA 5-6 2-4 4-6 5-8 7-8 6-8 6-8 6-8 0-0 1-3 2-3 4-4 4-7 40-57 d half: 22 d half: 11 Kumpf so-COLEN 2nd T 18	FG-FGA 1-1 1-2 0-0 0-1 5-6 2-3 0-0 1-2 0-1 1-1 1-1 1-1 12-18 i-31 74.1 5-7 71.1 i-5 73.3 IAN, Jordan 50 50	1-2 4-4 1-2 2-2 1-1 2-2 3-4 1-1 2-5 0-0 21-27 2% Gau 3% Gau	Off 0 1 2 0 0 1 2 0 0 1 2 0 0 1 1 0 0 1 1 0 0 1 1 0 0 1 1 0 0 1 1 2 0 0 0 1 2 0 0 0 1 2 0 0 0 0	Def 4 4 3 2 1 2 7 3 2 2 1 2 3 3 3 0-57 2-18 1-27 Point:	Tot 4 4 4 4 1 2 8 3 3 2 2 2 2 39 7/ 6/ 7/	0 4 3 1 0 1 3 0 2 0 14 3.7% 7.8% In Paint	12 9 9 14 21 15 2 6 5 5 11 9 113	2 3 1 5 1 4 2 1 1 2 3 7 5 1 4 2 2 3	1 1 1 1 2 0 0 2 1 1 10 2 2 1 10 2 2 10 2 2 10 2 2 10 2 2 10 2 2 10 2 2 10 10 10 10 10 10 10 10 10 10 10 10 10	0 0 3 2 0 0 4 0 0 1 10 Fi 8 8	0 1 2 2 2 1 0 4 1 0 1 1 12 F	17 20 15 22 17 22 16 22 15 15 15 19 200
## 05 25 10 02 04 11 14 15 22 32 32 33 0ffic Ted Atte	Player CAPOBINCD, Bobly PETERS, Alle GUEYE, Moussa COLEMAN, Jochim PETRAN, Alle YEO, Clay PERNANDEZ, Vashal WILLIAMS, Leavis DUVISON, Nick ACHOW, John Totals Total	f c g g g 6 2n 6 2n 6 2n 6 2n 7, Tyler alparait	FG-FGA 5-6 2-4 4-6 5-8 7-8 6-8 7-8 6-8 7-8 6-8 7-8 6-8 7-8 6-8 7-8 6-8 7-8 4-4 4-7 40-57 d half: 22 d half: 11 Kumpf so-COLEN 2nd T 18	FG-FGA 1-1 1-2 0-0 0-1 5-6 2-3 0-0 1-2 0-1 1-1 1-1 1-1 1-1 1-1 1-2 0-0 1-2 0-1 1-1 1-1 1-1 1-1 1-1 1-1 1-1	1-2 4-4 1-2 2-2 1-1 2-2 3-4 1-1 2-5 0-0 21-27 2% Gau 3% Gau	Off 0 1 2 0 0 1 2 0 0 1 2 0 0 1 1 0 0 1 1 0 0 1 1 0 0 1 1 0 0 1 1 2 0 0 0 1 2 0 0 0 1 2 0 0 0 0	Def 4 4 3 2 1 2 7 3 2 2 1 2 3 3 0-57 2-18 1-27 	Tot 4 4 4 4 1 2 8 3 3 2 2 2 2 39 7/ 6/ 7/	0 4 3 1 0 1 3 0 2 0 14 3.7% 7.8%	12 9 9 14 21 15 2 6 5 11 9 113	2 3 1 5 1 4 2 1 1 2 3 7 5 1 4 2 2 3	1 1 1 0 0 2 1 10 20 2 1 2 10	0 0 3 2 0 0 4 0 0 1 10 Fi 8 8	0 1 2 2 2 1 0 4 1 0 1 1 2 5 F	Da

Game #3 Wednesday, Nov. 13, 2013 Illinois 64, Valparaiso 52

Valparaiso 52 • 2-1 G-FGA FG-FGA FT-FTA ## Player 05 CAPOBIANCO, Bobby Min 22 30 19 33 26 18 20 26 CAPOBIANCO, Bobb PETERS, Alec GUEYE, Moussa COLEMAN, Jordan DORITY, LaVonte YEO, Clay FERNANDEZ, Vashil 1 5 0 1 0 0 0 3 3 2 3 1 2 1 0 0 0 0 0 0 1 1 0 0 2-5 3-9 0-1 4-11 4-12 1-4 1-2 1-7 0-0 1-1 0-0 0-1 0-0 2-6 2-5 0-2 0-0 1-2 0-0 0-0 0-0 0-0 1-3 0-0 5-9 2-4 1-2 0-0 2-2 0-0 2-2 0-0 0-0 0-0 0-0 1 2 3 2 8 2 4 5 4 0 0 0 7 0 15 12 3 2 5 0 2 0 3 2 1 3 3 0 0 0 1 2 1 1 2 6 0 2 1 3 0 5 1 3 0 0 0 0 0 0 0 0 2 0 0 1 FERNANDEZ, Vash WILLIAMS, Lexus DAVIDSON, Nick ADEKOYA, Jubril CHADWICK, David Team Totals 00 000 1 1 4 17-52 7-18 11-20 200 FG % 1st Half: 7-21 33.3% 2nd half: 10-31 32.3% Game: 17-52 32.7% 3FG % 1st Half: 3-7 42.9% 2nd half: 4-11 36.4% Game: 17-18 38.9% FT % 1st Half: 8-13 6.1.5% 2nd half: 3-7 42.9% Game: 11-20 55.0% Deadball Rebounds Illinois 64 • 3-0 ## Player 33 Ekey, Jon 32 Egwu, Nnanna 23 Eetrand, Joseph 34 Abrams, Tracy 24 Rice, Rayvonte 01 Tate, Jaylon 10 LaTulip, Mike 21 Hill, Malcolm 22 Nuro, Kendrick FG-FGA 2-7 4-11 4-10 4-16 7-14 0-3 0-0 0-2 0-0 0-1 0-2 Off Def Tot 8 7 15 0 3 3 2 4 6 0 5 5 3 5 8 0 1 1 0 0 0 1 1 1 2 0 1 1 0 0 0 1 1 1 2 0 1 1 0 0 0 4 27 24 35 33 32 14 2 14 13 2 4 N 10 Bik 0 0 1 0 0 3 1 3 0 4 3 2 3 0 0 1 1 0 0 0 0 1 1 0 0 0 0 0 0 1 0 1 1 2-4 0-0 2-3 0-4 1-4 0-1 0-0 0-1 0-0 0-1 0-0 0-0 2-2 4-6 3-3 0-0 0-2 4-4 0-0 0-0 0-0 0-0 6 10 14 12 18 0 0 4 0 0 0 0 0 4 5 3 0 2 2 0 1 0 1 0 0 0 002010000 0 0 0 0 21-66 5-18 17-23 18 31 49 17 Team 3 200 FG % 1st Half: 10-33 30.3% 2nd half: 11-33 33.3% Game: 21-66 31.8% 3FG % 1st Half: 4-10 40.0% 2nd half: 1-8 12.5% Game: 5-18 27.8% FT % 1st Half: 9-12 75.0% 2nd half: 8-11 72.7% Game: 17-23 73.9% Officials: Mike Sanzere, Pat Driscoll, Bill Eck Technical fouls: Valparaiso-TEAM. Illinois-None. Attendance: 13504 Score by periods Valparaiso Illinois 1st 2nd Total In Off 2nd Fast Points Paint T/O Chance Break Bench VALPO 14 7 4 4 12 ILL 20 14 11 0 4

Score tied - 1 time. Lead changed - 0 times.

Valparaiso	25	27	52	
Illinois	33	31	64	
Last FG - VALPO 2nd-00:11. ILL 2	nd-00-	10		
Largest lead - VALPO None, ILL by			7.	

Game #4 Sunday, Nov. 17, 2013 Ohio 76, Valparaiso 72

	oaraiso 72 • 2-1														
			Total	3-Ptr			boun								
##	Player			FG-FGA		Off				TP		то		Sti	
05		F	2-6	1-2	0-0	1	3	4	2	5	1	1	0	0	17
25	PETERS, Alec	F	6-14	2-5	2-4	4	9	13	3	16	1	6	0	3	33
10		2	2-3	0-0	3-3	3	2	5	4	7	1	2	2	1	22
02	COLEMAN, Jordan	3	1-5	0-3	9-10	1	6	7	4	11	1	3	1	1	34
04	DORITY, LaVonte	3	6-13	2-6	6-7	1	1	2	4	20	3	2	0	0	31
11	YEO, Clay		3-5	1-2	0-0	1	1	2	3	7	0	1	0	0	23
14	FERNANDEZ, Vashil		0-2	0-0	4-4	2	3	5	2	4	0	1	0	0	13
	WILLIAMS, Lexus		0-5	0-3	2-4	0	1	1	2	2	1	2	1	0	21
23	ADEKOYA, Jubril		0-1	0-0	0-0	0	0	0	0	0	0	0	0	0	4
32	CHADWICK, David		0-0	0-0	0-0	0	0	0	0	0	0	0	0	0	2
	Team					3	1	- 4				1			
	Totals		20-54	6-21	26-32	16	27	43	24	72	8	19	4	5	200
	G % 1st Half: 8-24 33.3%	2~	d half 12	-30 40 i	1% Gw	ner :	20.54	3	7 0%						Deadball
				10 30.		ne:			B.6%						Rebounds
	T% 1st Half: 9-11 81.8%	Zn	d half: 17	-21 81.	0% Gar	ne: 3	26-32	8	1.3%						2
Ohi	n 76 • 1-1														
010	070-1-1		Total	3-Ptr		0.	houn								
	Plaver	1		FG-FGA	CT CTA		Def		00	TP		то	DII.	Stil	Min
05		F	9-13	1-1	4-7	1	5	6	4	23	1	2	5	4	29
21		F	3-5	0-0	1-3	4	3	7	3	23	0	0	4	2	29
21	KELLOGG, Nick		5-11	4-9	2-2	4	3	4	3	16	3	1	4	2	29
15 20	JOHNSON, Ricardo		2-5	0-0	7-13	2	4	6	1	11	2	2	1	1	28
20			2-3	0-0	0-0	2	- 1	1	2	4	4	2	0	2	20
00	SETTY, Treg	1	0-3	0-4	0-0	0	0	0	3	4	-4	0	0	0	29
00	WILLIS, JAVAREZ	1	0-3	0-2	0-0	0	1	1	0	0	1	1	0	0	11
13	HALL T.J.	ł	3-6	1-2	4-5	1	1	2	4	11	0	0	0	1	19
13	WILKINS, Travis	1	0-3	0-2	2-2	0	1	1	4	2	0	1	0	2	13
24	CAMPBELL, Antonio		1-1	0-2	0-1	1	0	1	2	2	0	0	0	0	4
33	Team	1	1-1	0-0	0-1	1	3	4	2	2	0	U	U	"	4
_	Totals	-	25-57	6-22	20-33	11	22	33	22	76	12	9	10	12	200
		1								10	12	3	10		
			d half: 11			ne: 3			3.9%						Deadball Rebounds
			d half: 2 d half: 12	-8 25		ne: ne: 3			7.3%					P	recounce 7
	1.		u mun. 14		04	ing	20-00		0.070						
	als: Jim Schipper, Todd Williams, D														
	nical fouls: Valparaiso-None. Ohio-N	lo	te.												
Atten	dance: 6144														
Scor	e by periods 1st	Т	2nd Te	otal					In	c	e	2nd	E	ist	
		t		72			Point		Paint	- T	0 0	hanor	Bo	nak	Bench
Valo															
Valp		t		76			VAL	20	26	1		18 10	1		13 15

Score tied - 3 times. Lead changed - 4 tim

Last FG - VALPO 2nd-02:49, OHIO 2nd-07:19. Largest lead - VALPO by 2 2nd-02:17, OHIO by 16 2nd-09:49



Contact: AARON LEAVITT Aaron.Leavitt@valpo.edu

Office: 219.464.6953 Cell: 219.476.6680 www.valpoathletics.com Valpo Sports Media Relations Athletics-Recreation Center 1009 Union Street Valparaiso IN 46383

Game #5 Wednesday, Nov. 20, 2013 Evansville 100, Valpo 92

Official Basketball Box Score -- Game Totals -- Fin al Statistics o vs Eva Valparaiso vs Evansville 11/20/13 8:05 p.m. at Ford Center, Evansville, Ind. Valparaiso 92 · 2-3 3-Pt # Player FG-FGA FG-FGA FT-FTA Off Def Tot PF TP A TO Blk Stl Min CAPOBIANCO, Bobby PETERS, Alec 30 GUEYE, Moussa COLEMAN, Jordan 21 30 25 20 14 29 14 DORITY, LaVonte YEO, Clay FERNANDEZ, Vashil WILLIAMS, Lexus ADEKOYA, Jubril Toom 3 2 0 0 Team Totals 4 200 FG % 1st Half: 12-21 57.1% 2nd half: 23-36 63.9% Game: 35-57 61.4% 3FG % 1st Half: 3-9 33.3% 2nd half: 9-16 56.3% Game: 12-25 48.0% FT % 1st Half: 3-6 50.0% 2nd half: 7-9 77.8% Game: 10-15 66.7% Evansville 100 • 4-0 # Player FG-FGA FG-FGA FT-FTA Off Def Tot PF TP A TO Blk Stl Min Player Wing, Adam Mockevicius, Egidiju Gibson, Duane Balentine, D.J. Simmons, Blake Sawvell, Ryan Brown, Jaylon Moore, Jaylon Team 0 0 0 0 6 6 3 4 1 1 2 6 2 2 1 2 1 2 6-7 1-4 4-6 8-14 4-5 7-10 1-3 2-5 0-0 0-0 6-8 3-4 0-0 0-0 0-0 6-6 0-0 4-8 10-10 4-6 0-0 0-0 1-4 36 16 35 38 28 16 20 11 0 0 1 0 4 0 4 25 14 100 24 33-54 9-12 25-34 6 200
 FG % 1st Half:
 21-32
 65.6%
 2nd half:
 12-22
 54.5%
 Game:
 33-54
 61.1%

 3FG % 1st Half:
 5-7
 71.4%
 2nd half:
 4-5
 80.0%
 Game:
 9-12
 75.0%

 FT % 1st Half:
 8-9
 88.9%
 2nd half:
 17-25
 68.0%
 Game:
 25-34
 73.5%
 Deadball Rebounds Officials: Hal Lusk, Terry Davis, Randy Heimerman Technical fouls: Valparaiso-None. Evansville-None Attendance: 4018 Score b Valpara Evansv

anoc. 4010										
by periods	1st	2nd	Total]		In	Off	2nd	Fast	
aiso	30	62	92	1	Points VALPO	Paint 42	T/O 19	Chance 11	Break 8	Bench 18
ville	55	45	100		UE	42	25	9	6	21
- VALPO 2nd-00:09, UE 2nd-03 lead - VALPO None, UE by 27 2		i0.						0 times. Jed - 0 time	ŝ.	

Game #8 Friday, Nov. 29, 2013 Mercer 117, Valpo 108 (3ot)

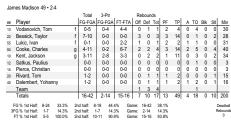
Official Basketball Box Score -- Game Totals -- Fin al Statistics Mercer vs Valparaiso 11/29/13 7:05 p.m. at Valparaiso, Ind. (ARC)

Last FG Largest

Mer	rcer 117 • 5-3													
			Total	3-Ptr			bounds							
**	Player		FG-FGA	FG-FGA	FT-FTA	Off	Def To	t PF	TP	A	TO	Blk	Sti	Min
05	THOMAS, Bud	f	9-14	5-8	0-1	1	1 2		23	4	0	1	3	43
20	GOLLON, Jakob	f	11-17	3-4	12-13	1	6 7	4	37	7	4	0	1	51
52	COURSEY, Daniel	f	6-11	0-0	1-1	2	2 4	1 5	13	0	1	1	0	34
15	WHITE, Anthony Jr.	g	0-4	0-0	8-10	2	4 6	3	8	1	1	0	1	21
21	HALL, Langston	ġ	2-16	2-9	2-2	1	4 5	5 1	8	9	2	0	2	54
01	LEONARD, Phillip		1-2	0-0	2-2	0	1 1	1	4	1	1	0	0	10
63	CANEVARI, Kevin		0-0	0-0	0-0	0	1 1	0	0	1	1	0	0	3
10	NWAMU, Ike		3-6	0-0	8-10	2	1 3	5	14	5	1	2	2	29
14	HALLICE, TJ		0-0	0-0	0-0	0	0 0		0	0	0	0	0	5
22	MOTEN, Darious		1-2	0-0	0.0	0	0 0	0	2	0	0	0	0	4
34	BRYAN, Jibri		0-0	0-0	0-0	0	1 1		0	0	1	0	0	4
45	BROWN, Monty		3-6	0-0	2-2	3	4 7		8	0	2	ő	Ő	17
**	Team		00		~~	3	3 6		Ŭ		-			
	Totals		36-78	10-21	35-41	15	28 43		117	28	14	4	9	275
	FT % 1st Half: 13-15 86.7% paraiso 108 • 4-4	2r		8-9 88.1	9% OT:	14-1		1%	Game:	35-	41	85.4	6	2
			Total	3-Ptr		Rei	bounds							
	Player		FG-FGA	FG-FGA	FT-FTA	Off	Def To	t PF	TP	Α	TO	Blk	Stl	Min
23	ADEKOYA, Jubril	f	3-6	0-1	0-0	1	2 3	3 3	6	2	2	0	0	34
25	PETERS, Alec	f	8-17	3-9	3-4	2	7 9	4	22	5	2	0	1	49
10	GUEYE, Moussa	С	1-3	0-0	4-4	3	3 6	5 5	6	0	3	0	1	20
04	DORITY, LaVonte	g	7-14	3-6	14-15	0	5 5	5 0	31	6	5	0	1	52
15	WILLIAMS, Lexus	ġ	6-11	3-8	0-0	1	3 4	2	15	3	1	0	2	51
02	COLEMAN, Jordan		0-1	0-0	0-0	0	1 1		0	0	2	0	0	8
05	CAPOBIANCO, Bobby		8-15	0-3	7-8	1	9 10	5	23	2	2	0	1	38
11	YEO, Clay		1-6	0-2	1-1	2	0 2	2 3	3	1	2	0	0	13
14	FERNANDEZ, Vashil		1-1	0-0	0-0	0	0 0	5	2	0	1	0	0	10
	Team					1	1 2	2						
	Totals		35-74	9-29	29-32	11	31 42	29	108	19	20	0	6	275
ЗF	G % 1st Half: 17-29 58.6% G % 1st Half: 4-10 40.0% FT % 1st Half: 7-7 100.0%	2r	id half: 3	-23 34.1 -11 27.3 I-16 87.3	3% OT:	10-2 2-8 8-9	25.0	1%	Game: Game: Game:	9-2	29	47.3 31.0 90.6	6 F	Deadba teboun: 3
Tech Atter	als: Steven Skiles, Jerry Heater, nical fouls: Mercer-None. Valpar dance: 2574	aiso-f	None.											
		1st 33	2nd OT 45 13		T3 Tot		Points	In Pair	0 4 T/		2nd Chance	Fa		Bench
Mere		33	45 13 33 13		7 10		MER	42	2	1	16	1	0	28
valp	araiso	40	33 13	1 10	/ 10	0	VALPO	50	7		12	-	2	28
	-G - MER OT3-01:00, VALPO OT3-0 st lead - MER by 9 OT3-00:16, VALP		15 1st-02-55	i.					Score tie Lead chi					

Game #6 Saturday, Nov. 23, 2013 Valpo 81, James Madison 49

Official Basketball Box Score – Game Totals – Fin al Statistics James Madison vs Valparaiso 11/23/13 2:05 p.m. at Valparaiso, Ind. (ARC)



			Total	3-Ptr		Rel	boun	ds .								
au	Player		FG-FGA	FG-FGA	FT-FTA	Off	Def	Tot	PF	TP	Α	TO	Blk	Sti	Min	
23	ADEKOYA, Jubril	f	3-6	0-1	2-2	2	2	4	2	8	0	1	0	0	23	
25	PETERS, Alec	f	4-10	2-5	5-5	1	1	2	1	15	1	0	0	1	28	
10	GUEYE, Moussa	С	2-3	0-0	0-0	4	7	11	3	4	1	3	0	2	26	
04	DORITY, LaVonte	g	5-7	2-4	3-4	1	2	3	1	15	5	2	0	3	26	
15	WILLIAMS, Lexus	g	5-7	2-3	0-0	1	0	1	1	12	2	4	0	4	27	
02	COLEMAN, Jordan		6-7	1-2	3-3	0	3	3	2	16	4	2	0	2	23	
06	CAPOBIANCO, Bobby		2-3	1-2	1-2	1	2	3	4	6	1	1	0	0	13	
11	YEO, Clay		1-5	1-3	0-0	0	0	0	3	3	2	2	0	0	14	
14	FERNANDEZ, Vashil		1-2	0-0	0-0	1	1	2	0	2	0	0	0	0	14	
22	DAVIDSON, Nick		0-0	0-0	0-0	0	0	0	0	0	0	0	0	0	6	
	Team					1	2	3								
	Totals		29-50	9-20	14-16	12	20	32	17	81	16	15	0	12	200	
3		21	FG % 1st Half: 13-25 52.0% 2nd half: 16-25 64.0% Game: 29-50 58.0% Desteal 3FG % 1st Half: 4-11 36.4% 2nd half: 5-9 55.6% Game: 9-20 45.0% Rebounds													

 1st
 2nd
 Total

 22
 27
 49

 35
 46
 81
 ore by period

Last FG - JMU 2nd-00:27, VALPO 2nd-00:44. Largest lead - JMU by 6 1st-12:22, VALPO by 34 2nd-01:38

raieo 94 • 5-4

Game #9 Saturday, Nov. 30, 2013 Valpo 94, Cincinnati Christian 58

Points JMU

In Off 2nd Fast Paint T/O Chance Break Bench 22 17 14 4 4 34 25 18 13 27

Score tied - 2 times. Lead changed - 4 times

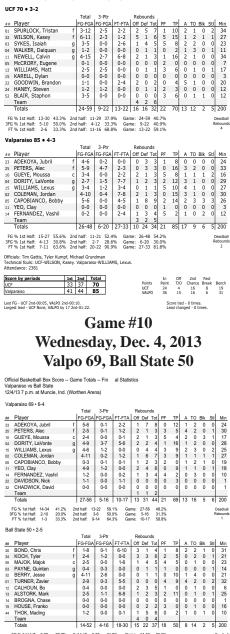
Official Basketball Box Score -- Game Totals -- Fin al Statistics Cincinnati Christian vs Valparaiso 11/30/13 7:05 p.m. at Valparaiso, Ind.

			Total	3-Ptr		Re	boun	ds							
w	Player		FG-FGA	FG-FGA	FT-FTA	Off	Def	Tot	PF	TP	Α	TO	Blk	Stl	Min
10	MASSE, Will	f	1-7	0-2	0-0	0	1	1	3	2	0	0	0	0	18
21	McLEISH, Mitch	f	6-17	3-9	1-2	1	4	5	3	16	3	1	0	2	38
33	SHELTON, Drew	f	2-5	0-0	0-0	2	0	2	4	4	0	1	0	0	26
80	McCOMMONS, DJ	g	3-7	2-4	0-0	0	0	0	3	8	4	2	0	3	32
12	HILL, Mike	ġ	6-17	2-7	5-7	3	5	8	2	19	4	3	0	2	35
34	MOTES, Avery		2-4	1-2	0-0	0	2	2	5	5	2	0	0	1	15
12	SEIBERT, Nick		2-7	0-3	0-0	1	1	2	1	4	0	1	0	0	22
15	STRASSER, Aiden		0-3	0-3	0-0	0	0	0	1	0	0	0	0	0	8
23	WILLIAMS, Robby		0-0	0-0	0-0	0	0	0	2	0	0	0	0	0	6
	Team					2	0	2							
	Totals		22-67	8-30	6-9	9	13	22	24	58	13	8	0	8	200
3	FG % 1st Half: 9-32 28.1% FG % 1st Half: 2-14 14.3% FT % 1st Half: 3-5 60.0%	21	d half: 6	-35 37. -16 37.9	5% Gai	ne:	22-67 8-30 6-9	2	2.8% 6.7% 6.7%						Deadball Rebounds

vai	paraiso 94 • 5-4													
		Total	3-Ptr			boun	ds							
88	Player	FG-FGA	FG-FGA	FT-FTA	Off	Def	Tot	PF	TP	Α	TO	Blk	Stl	Min
23	ADEKOYA, Jubril f	2-6	0-1	3-4	1	7	8	1	7	1	1	0	0	21
25	PETERS, Alec f	5-5	2-2	1-2	0	0	0	2	13	1	2	0	1	16
10	GUEYE, Moussa d	3-4	0-0	4-4	2	2	4	2	10	0	2	2	0	15
04	DORITY, LaVonte g	1-5	0-3	0-0	0	4	4		2	3	1	0	0	22
15	WILLIAMS, Lexus g	3-4	0-1	5-5	1	7	8	2	11	4	3	0	3	27
05	CAPOBIANCO, Bobby	3-3	1-1	1-2	0	1	1	1	8	4	1	0	0	12
11	YEO, Clay	4-5	3-4	0-0	0	2	2	3	11	5	0	1	0	30
14	FERNANDEZ, Vashil	3-4	0-0	5-10	3	9	12	1	11	0	3	1	0	24
22	DAVIDSON, Nick	1-3	1-1	4-4	0	2	2		7	5	2	0	0	16
32	CHADWICK, David	6-9	1-3	1-2	1	1	2	0	14	2	0	0	0	17
	Team				0	3	3							
	Totals	31-48	8-16	24-33	8	38	46	13	94	25	15	4	4	200
3i Offic	FG % 1st Half: 4-9 44.4% 2 FT % 1st Half: 15-20 75.0% 2 ials: Peter Juzenas, Craig Murley, Ma	nd half: nd half: § rk Schnur	7-25 68. 4-7 57. 3-13 69.	1% Ga	me: me: me:	8-16	5	4.6% 0.0% 2.7%						Deadb Rebour 5
Atter	nical fouls: Cincinnati Christian-None idance: 1965 re by periods 1st		o-None.					In	0	er	2nd	Fa	ıst	
	innati Christian 23	35	58			Poin		Paint	T/		Chance			Bench
Valp	araiso 47		94			CCU VAL		20 46	19		11 16	1		9 51
	FG - CCU 2nd-03:26, VALPO 2nd-00:57. st lead - CCU by 2 1st-19:08, VALPO by 3	36 2nd-00:51				-	s	ore tie	- sd - 11				51	

Game #7 Tuesday, Nov. 26, 2013 Valpo 85, UCF 70

Official Basketball Box Score -- Game Totals -- Final Statistics UCF vs Valparaiso 11/26/13 7:05 p.m. at Valparaiso, Ind. (ARC)



14-52 4-16 18-30
 FG % 1st Half:
 6-29
 20.7%
 2nd half:
 8-23
 34.8%
 Game:
 14-52
 26.9%

 3FG % 1st Half:
 1-10
 10.0%
 2nd half:
 3-6
 50.0%
 Game:
 4-16
 25.0%

 FT % 1st Half:
 7-11
 63.6%
 2nd half:
 11-19
 57.9%
 Game:
 18-30
 60.0%

Officials: Chris Beaver, Kyle Ingram, Jeff Albright Technical fouls: Valparaiso-None. Ball State-None. Attendanos: 2953 Valparaiso #10 fouled out at 4:25

Team

Score by periods	1st	2nd	Total		In	Off	2nd	Fast	
Valparaiso	31	38	69	Points	Paint	T/O	Chance	Break	Benc
Ball State	20	30	50	VALPO BSU	40	15 20	12	10 7	23 22

200

Deadball Rebounds



Contact: AARON LEAVITT Aaron.Leavitt@valpo.edu

Office: 219.464.6953 Cell: 219.476.6680 www.valpoathletics.com Valpo Sports Media Relations Athletics-Recreation Center 1009 Union Street Valparaiso IN 46383

Game #11 Saturday, Dec. 7, 2013 Saint Louis 67, Valpo 65

ial Basketball Box Score -- Game Totals -- Fin al Statistics Saint Louis vs Valparaiso 12/07/13 7:05 p.m. at Valparaiso, Ind. (ARC) Saint Louis 67 • 8-2 Player
 EVANS, Dwayne
 BARNETT, Jake
 LOE, Rob
 JETT, Jordair
 MCCALL JR, Mike
 GLAZE, Grandy
 MOBROOM, Austin
 LANCONA Tanone LANCONA, Tanner CRAWFORD, Mike AGBEKO, Reggie MANNING, John Team Totals 8 200 15 6 7 FG % 1st Half: 15-29 51.7% 2nd half: 9-30 30.0% 3FG % 1st Half: 2-7 28.6% 2nd half: 2-5 40.0% FT % 1st Half: 7-11 63.6% 2nd half: 8-13 61.5% Game: 24-59 40.7% Game: 4-12 33.3% Game: 15-24 62.5% Deadball Rebounds Valnaraiso 65 • 6-5 Tota 3.Ph Player ADEKOYA, Jubril PETERS, Alec GUEYE, Moussa DORITY, LaVonte
 PF
 TP

 1
 7

 3
 8

 4
 6

 2
 21

 0
 1

 2
 8

 5
 14

 0
 0

 2
 0
 A TO Blk 3 0 0 0 2 4 1 2 1 4 1 4 0 ## Min 14 35 26 32 23 30 27 3 10 0 0 2 1 0 2 3 2 1 0 3 0 0 0 1 WILLIAMS, Lexus COLEMAN, Jordan CAPOBIANCO, Bobby YEO, Clay FERNANDEZ, Vashil 0 0 0 Team Totals 4 200
 FG % 1st Half:
 9-26
 34.6%
 2nd half:
 13-32
 40.6%
 Game:
 22-58
 37.9%

 3FG % 1st Half:
 2-7
 28.6%
 2nd half:
 2-7
 28.6%
 Game:
 4-14
 28.6%

 FT % 1st Half:
 10-15
 66.7%
 2nd half:
 7-10
 70.0%
 Game:
 17-25
 68.0%
 Deadball Rebounds als: Steve Skiles, Pic Russell, Ed Crenshaw nical fouls: Saint Louis-None. Valparaiso-None vance: 254 Off 2nd Fast T/O Chance Break Bench 15 9 7 19 8 20 4 22 In Paint 34 34 39 28 67 30 35 65 Points SLU VALPO Last FG - SLU 2nd-00:00, VALPO 2nd-00:05. Game #14 Sunday, Dec. 22, 2013 **UCF 90, Valpo 62** Official Basketball Box Score -- Game Totals -- Final Statistics Valparaiso vs UCF 12/22/13 2:30 p.m. at Orlando, Fla. (CFE Arena) Valparaiso 62 • 8-6 Player
 ADEKOYA, Jubril
 PETERS, Alec
 GUEYE, Moussa
 CARTER, Keith
 DORITY, LaVonte
 COLEMAN, Jordan
 CAPOBLANCO, Bobby
 YEO, Clay
 WILLIAMS, Lexus
 FERNANDEZ, Vashil
 DAVIDSON, Nick 3. Ph TP A TO BIK Stl 18 22 18 28 24 21 24 11 16 12 DAVIDSON, Nick CHADWICK, David 3 22 32 Team Totals 20-51 9-28 13-17 6 23 29 24 62 10 17 2 2 200 FG % 1st Half: 4-20 20.0% 2nd half: 16-31 51.6% Game: 20-51 39.2% 3FG % 1st Half: 1-10 10.0% 2nd half: 8-18 44.4% Game: 9-28 32.1% FT % 1st Half: 11-15 73.3% 2nd half: 2-2 10.0.0 Game: 13-17 76.5% Deadball Rebounds 3.1 UCF 90 • 8-3
 PF
 TP
 A
 TO
 Bit
 Still

 0
 22
 2
 0
 0
 0
 0

 2
 0
 0
 1
 0
 0
 0
 0

 10
 0
 1
 0
 0
 0
 0
 0

 4
 10
 2
 1
 0
 1
 0
 0

 2
 7
 4
 1
 0
 4
 0
 3
 1
 1
 0

 2
 7
 4
 1
 0
 1
 0
 1
 0
 2
 1
 0
 1
 0
 1
 0
 1
 0
 1
 0
 0
 0
 0
 0
 0
 0
 0
 0
 0
 0
 0
 0
 0
 0
 0
 0
 0
 0
 0
 0
 0
 0
 0
 0
 0
 0
 0
 0
 0
 0
 0
 0
 < A TO Blk Stl Min ? 0 0 4 29 A FG-FG/ 4-5 0-0 2-3 0-1 1-3 0-2 0-0 2-3 0-0 2-3 0-0 1-1 1-1 1-1 0-0 7-8 0-1 3-9 4-9 3-9 1-5 4-5 3-4 0-0 4-6 1-2 1-2 0-0 2-2 2-6 0-0 1-2 3-4 0-0 0-0 3-5 0-0 2-2 8 28 21 24 17 16 15 20 7 12 1 1 2 9 25 34 14 90 16 8 3 12 200 31-60 11-19 17-25 FG % 1st Half: 14-29 48.3% 2nd half: 17-31 54.8% Game: 31-60 51.7% SFG % 1st Half: 8-12 66.7% 2nd half: 3-7 42.9% Game: 11-19 57.9% FT % 1st Half: 7-9 77.8% 2nd half: 10-16 62.5% Game: 17-25 68.0% Deadball Rebounds 4.1 Officials: Duke Edsall, Kevin Mathis, Bill Jacobson Technical fouls: Valparaiso-None. UCF-WILSON, Kasev Attendance: 4345 Jackson Hewitt UCF Holiday Classic Score by periods
 1st
 2nd
 Total

 20
 42
 62

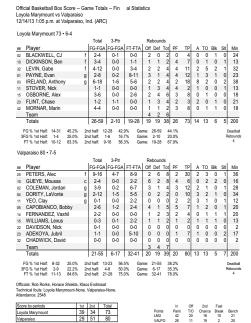
 43
 47
 90

 In
 Off
 2nd
 Fast

 Points
 Paint
 T/O
 Chance
 Break
 Bend

 VALPO
 22
 4
 2
 2
 2
 2
 2
 2
 1
 UCF
 34
 21
 15
 8
 41
 Last FG - VALPO 2nd-00:41, UCF 2nd-00:13. Largest lead - VALPO by 2 1st-20:00, UCF by 33 2nd-08:44. Score tied - 1 time. Lead changed - 5 times.

Game #12 Saturday, Dec. 14, 2013 Valpo 80, Loyola Marymount 73



Game #15 Sunday, Dec. 29, 2013 ETSU 73, Valpo 62

Score tied - 4 times.

Deadball Rebounds

Official Basketball Box Score -- Game Totals -- Final Statistics

Debaund

Valparaiso vs ETSU 12/29/13 4:00pm at MSHA Athletic Center (Johnson City, TN)

Last FG - LMU 2nd-00:01, VALPO 2nd-03:54.

			Total	3-Ptr		Rel	bour	Ids .							
	Player		FG-FGA	FG-FGA	FT-FTA	Off	Def	Tot	PF	TP	Α	TO	Blk	Stl	Min
23	ADEKOYA, Jubril 1	F	2-3	0-0	0-0	1	5	6	1	4	0	3	0	0	18
25	PETERS, Alec 1	E	3-10	1-5	6-8	2	7	9	2	13	2	5	0	2	31
10	GUEYE, Moussa d	:	0-0	0-0	0-0	2	0	2	2	0	0	3	1	0	6
00	CARTER, Keith	1	2-3	1-1	0-0	0	2	2	4	5	0	3	0	0	14
04	DORITY, LaVonte		5-12	1-6	3-3	0	3	3	3	14	2	2	0	0	38
02	COLEMAN, Jordan		1-3	0-2	3-5	1	2	3	2	5	0	2	1	2	15
05	CAPOBIANCO, Bobby		1-2	0-0	0-0	0	0	0	2	2	0	2	1	0	13
14	FERNANDEZ, Vashil		5-9	0-0	0-0	8	6	14	2	10	0	0	3	0	31
15	WILLIAMS, Lexus		3-11	1-5	0-0	0	2	2	4	7	5	2	0	0	26
32	CHADWICK, David		1-3	0-0	0-0	1	2	3	1	2	1	0	0	1	8
_	Team					1	0	1				2			
	Totals	Ī	23-56	4-19	12-16	16	29	45	23	62	10	24	6	5	200

FG % 1st Half: 8-25 32.0% 2nd half: 15-31 48.4% Game: 23-56 41.1% 3FG % 1st Half: 1-8 12.5% 2nd half: 3-11 27.3% Game: 4-19 21.1% FT % 1st Half: 4-6 66.7% 2nd half: 8-10 80.0% Game: 12-16 75.0% ETSU 73 • 7-6

			Total	3-Ptr		Rel	bour	ids							
<i>a a</i>	Player		FG-FGA	FG-FGA	FT-FTA	Off	Def	Tot	PF	TP	Α	TO	Blk	Stl	Min
13	MERRIWEATHER, A.J.	f	3-8	0-1	3-4	2	1	3	1	9	0	3	0	5	31
20	HARRIS, Hunter	f	1-2	0-0	0-0	1	7	8	2	2	1	0	5	2	30
35	GADSDEN-GILLIARD,	Κf	5-12	3-4	0-0	0	3	3	5	13		2	1	2	30
01	McCLAIN, Petey	g	1-1	0-0	2-5	1	4	5	3	4	5	1	0	1	18
04	REMBERT, Rashawn	g	3-8	3-7	7-8	1	0	1	2	16	1	1	0	0	37
05	RILEY, Jalen		5-15	2-4	7-8	0	0	0	3	19		2	0	4	21
15	WILSON, Lester		4-10	2-5	0-0	1	1	2	0	10	0	0	0	0	19
34	PODERIS, Lukas		0-1	0-0	0-0	0	3	3	3	0	1	0	1	0	14
_	Team					2	1	3							
	Totals		22-57	10-21	19-25	8	20	28	19	73	11	9	7	14	200
FG	5 % 1st Half: 12-28 42.9%	6 2ni	i half: 10	-29 34.5	5% Gan	ne: 2	22-57	7 38	.6%						Deadball
3FG	6 % 1st Half: 6-12 50.0%	6 2ni	i half: 4	-9 44.4	1% Gan	ne: :	10-21	47	.6%					R	ebounds
FI	F % 1st Half: 12-14 85.7%	6 2n	d half: 7	11 63.6	5% Gan	ne: 3	19-25	5 76	.0%						4
Tech Atte	cials: Pat Adams, Alfred Smi nnical fouls: Valparaiso-Non ndance: 2462	e. ETS	U-None.												
	re by periods	1st		otal					In	0		2nd		ist	
	paraiso	21		52			Poin VAI		Paint 36	T/		hance 11		eak 5	Bench 26
ETS	U	42	31 7	73			ETS		18	2		14		9	29

VALPO 36 11 11 6 26 ETSU 18 27 14 9 29 Last FG - VALPO 2nd-00:18, ETSU 2nd-00:51. Laroest lead - VALPO by 4 1st-18:34, ETSU by 23 2nd-18:47 Score tied - 1 time. Lead changed - 1 time

Game #13 Saturday, Dec. 21, 2013 Valpo 89, Southeastern 46

, and		,	00	uu	neustern 40
Official Basketball Box	Scor	e Gar	ne Tota	als Fi	inal Statistics
Southeastern vs Valpar 12/21/13 6:30 p.m. at	aiso Orlai	ndo El:	(CFF	Arena)	
	•			Ai ciiu)	
Southeastern 46		Total	3-Ptr		Rebounds
## Player		FG-FGA		FT-FTA	Off Def Tot PF TP A TO Blk Stl Min
21 Moore, Brandon 32 Mitchell, Timothy	f c	2-13 5-13	1-6	0-0 5-7	3 6 9 1 5 0 3 0 1 28 3 4 7 2 15 0 1 3 0 28
32 Mitchell, Timothy 03 Thomas, Dana	g	2-6	0-0	1-4	2 4 6 2 5 3 2 1 1 26
12 Wilcox, Deshawn	g	0-4	0-2	0-0	0 1 1 1 0 0 2 0 1 21
33 Hodges, Jake 01 Johnson, Dwayne	g	2-7 1-7	1-2	0-0	0 1 1 0 5 0 1 0 2 21 0 0 0 1 2 0 2 0 0 16
os Talley, Jordan		0-4	0-2	4-6	
os Talley, Jordan 10 Royal, Amir		3-4	0-0	1-3	0 2 2 0 7 0 4 1 1 16
 Konieczny, Caleb Little, Joe 		1-2	1-2	0-0	0 1 1 1 3 0 0 0 0 14 1 1 2 0 0 1 0 1 0 9
Team					4 1 5
Totals		16-60	3-15	11-23	13 22 35 10 46 5 15 6 6 200
FG % 1st Half: 7-33 21.29 3FG % 1st Half: 2-8 25.09	6 2nd	i half: 9 i half: 1	-27 33.3	5% Gar 5% Gar	me: 16-60 26.7% Deadbal me: 3-15 20.0% Rebound
3FG % 1st Half: 2-8 25.09 FT % 1st Half: 4-8 50.09	6 2nd	i half: 7	-7 14.3 -15 46.7	™ Gar % Gar	
Valparaiso 89 • 8-5					
		Total	3-Ptr		Rebounds
## Player			FG-FGA	FT-FTA	
23 ADEKOYA, Jubril 25 PETERS, Alec	f	3-4	0-1	0-0	0 2 2 3 6 2 2 0 0 21 1 3 4 1 16 2 0 0 2 16
10 GUEYE, Moussa	c	1-1	0-0	2-2	0 4 4 3 4 1 3 3 2 13
00 CARTER, Keith	g	3-5	2-3	0-0	0 3 3 1 8 5 3 0 2 18 1 1 2 1 18 3 2 0 0 17
00 CARTER, Keith 04 DORITY, LaVonte 02 COLEMAN, Jordan	g	7-9 1-7	4-5 0-1	0-0 3-4	1 1 2 1 18 3 2 0 0 17 1 1 2 1 5 2 1 1 0 18
05 CAPOBIANCO, Bobby		2-5	2-2	0-0	0 5 5 1 6 3 1 0 1 17
11 YEO, Clay		2-5	1-2	2-2	
14 FERNANDEZ, Vashil		3-4	0-0	1-2	2 5 7 4 7 0 0 3 0 22 0 1 1 4 5 1 2 0 1 15
15 WILLIAMS, Lexus 22 DAVIDSON, Nick		2-4 0-2	1-2 0-1	0-0	0 1 1 4 5 1 2 0 1 15 0 2 2 1 0 2 1 0 2 12
15 WILLIAMS, Lexus 22 DAVIDSON, Nick 32 CHADWICK, David		3-5	1-2	0-0	1 4 5 0 7 0 0 1 0 13
Team					1 4 5 7 37 44 21 89 23 16 8 12 200
Totals		33-60			
FG % 1st Half: 18-27 66.7% 3FG % 1st Half: 10-13 76.9% FT % 1st Half: 2-2 100.0	6 2nd	i half: 15 i half: 5- i half: 6	-33 45.5	5% Gar 5% Gar	me: 33-60 55.0% Deadbal me: 15-24 62.5% Rebound
FT % 1st Half: 2-2 100.	D 2nd	i half: 6	-8 75.0	9% Gar	me: 15-24 62.5% Rebound me: 8-10 80.0% 0
Officials: Steve Pyatt, Kevin Ma Technical fouls: Southeastern-M Attendance: 364 Jackson Hewitt UCF Holiday Cla Exhibition for Southeastern	lone. V ssic	'alparaiso	-None.		
Score by periods	1st		otal		In Off 2nd Fast
Southeastern	20		16		Points Paint T/O Chance Break Bench SEU 22 4 8 2 16 VALPO 28 13 4 6 37
Valparaiso	48		39		
			39		
Valparaiso Last FG - SEU 2nd-00:24, VALPO 2 Largest lead - SEU None, VALPO by		24. 1-05:02.	2		Score tied - 0 times. Lead changed - 0 times.
		24. 1-05:02.	an	ne i	Score tied - 0 times. Lead changed - 0 times.
Last FG - SEU 2nd-00:24, VALPO 2 Largest lead - SEU None, VALPO by	nd-01:: 45 2ni	^{24.} 1-05:02.			Score tied - 0 times. Lead changed - 0 times.
Last FG - SEU 2nd-00:24, VALPO 2 Largest lead - SEU None, VALPO by	nd-01:: 45 2ni	^{24.} 1-05:02.			Score tied - 0 times. Lead changed - 0 times.
Last FG - SEU 2nd-00:24, VALPO 2 Largest lead - SEU None, VALPO by	nd-01:: 45 2nr	^{24.} 9-05:02. G	ay,	Ja	Score tied - 0 times. Lead charged - 0 times. #16 nn. 2, 2014
Last FG - SEU 2nd-00:24, VALPO 2 Largest lead - SEU None, VALPO by	nd-01:: 45 2nr	^{24.} 9-05:02. G	ay,	Ja	Score tied - 0 times. Lead charged - 0 times. #16 nn. 2, 2014
Last FG - SEU 2nd-00:24, VALPO 2 Largest lead - SEU None, VALPO by	nd-01:: 45 2nr	^{24.} 9-05:02. G	ay,	Ja	Score tied - 0 times. Lead changed - 0 times.
Last FG - SEU 2rd-00:24, VALPO 2 Largest lead - SEU Hone, VALPO by This Official Basketball Box Score	ur Ve	ent G sd	ay, o 8	Ja	^{Screted - 0 times.} #16 in. 2, 2014 UIC 72
Last FG - SEU 2rd-00:24, VALPO 2 Largest lead - SEU Rone, VALPO by This Official Basketball Box Score UIC vs Valparaiso	ur Va Ga	24. 9-05:02. sd sd up	ay, 0 8 s - Fin	Ja 7, 1	^{Screted - 0 times.} #16 in. 2, 2014 UIC 72
Last FG - SEU 2rd-00:24, VALPO 2 Largest lead - SEU Hone, VALPO by This Official Basketball Box Score	ur Va Ga	24. 9-05:02. sd sd up	ay, 0 8 s - Fin	Ja 7, 1	^{Screted - 0 times.} #16 in. 2, 2014 UIC 72
Last FG - SEU 2rd-00:24, VALPO 2 Largest lead - SEU Rone, VALPO by This Official Basketball Box Score UIC vs Valparaiso	ur Va Ga	24. 1-05:02. Sd Ip me Total nd. (ARC	ay, 08 s-Fin	Ja 7, 1	^{Screted - 0 times.} #16 in. 2, 2014 UIC 72
Last FG - SEU 2nd-00-24, VALPO 2 Laspest and - SEU from, VALPO 2y Cofficial Basketball Box Score UIC vs Valparaiso 01/02/14 7.05 p.m. at Valpare UIC 72 - 5-10 (0-1)	nd-01:: 45 2nr UII Va Ga aiso, Ir	rsd me Total	ay, 0 8 s Fin) 3-Ptr	Ja 7, 1 al Statis	Bere tid - 0 times. #16 m. 2, 2014 UIC 72 stcs
Lee FG - SEU 2nd 40.24, VLUO 3 Largest Init - SEU None, VLUO 3 Official Basketball Rox Score UIC 94 Valparaiso 01/02/14 7.05 p.m. at Valpare UIC 72 - 610 (0-1) # Player	nd-01:: 45 2nr UI Va Ga aiso, Ir	eta s-os:o2. G sd sd blp me Total nd. (ARC Total FG-FGA	ay, 0 8 s - Fin) 3.Ptr FG-FGA	Ja 7, V al Statis	Source for - 0 times. #16 un. 2, 2014 UIC 72 stics
Lest FG - SEU 2nd-00-24, VALPO 2 Langest tead - SEU floret, VALPO 2y Official Basketball Box Score UIC vs Valparaiso 01/02/14 7.05 p.m. at Valpare UIC 72 - 5-10 (0-1) <u>at Player</u> 1 BIRT, Pat	ur 45 2ni 45 2ni Va Va aiso, li	24. 5-05:02. G sd sd b c sd c c sd c c sd c c sd c c sd c c sd c c sd c c sd c c sd c c sd c c c c c c c c c c c c c	ay, 0 8 s - Fin) 3-Ptr <u>FG-FGA</u> 0-0	Ja 7, 1 al Statis	Score field - 0 times. #16 m. 2, 2014 UIC 72 stos Rebounds $\left[\frac{\text{Off } $
Last FG - SEU 2nd-00-24, VALPO 2 Laspett and - SEU from, VALPO 2y Official Basketball Box Score UIC vs Valparaiso 01/02/14 7.05 p.m. at Valpare UIC 72 - 5-10 (0-1) <u># Player</u> 13 BIRT, Pat 13 BIRT, Pat 13 HARS, Syrdan	nd-01:: 45 2nr UI Va Ga aiso, Ir	24. -05:02. G -sd -sd -sd -sd -sd -sd -sd -sd	ay, 08 s Fin) 3-Ptr <u>FG-FGA</u> 0-0 2-5 0-0	Ja 7, 1 al Statis	$\frac{1}{12} \begin{array}{c} \text{Score field - 0 times.} \\ \text{H16} \\ \text{m. 2, 2014} \\ \text{UIC 72} \\ \text{stos} \\ \end{array}$
Left RC - SBU 2nd 40:34, VAUIO 2 Largest lead - SBU None, VAUIO 2 UIC vs Valparatio UIC vs Valparatio 01/02/14 7:05 p.m. at Valpara UIC 72 - 5-10 (0-1) <u># Player</u> TI BIRT Pat TI HUMES, Hayden S HARKS, Jordan BROYN Marc	ur 45 2ni Va Ga aiso, li	24. -05:02. G -sd -sd -sd -sd -sd -sd -sd -sd	ay, 08 s Fin) 3-Ptr <u>FG-FGA</u> 0-0 2-5 0-0 0-0	Ja 7, 1 al Statis FT-FTA 2-2 0-0 1-4 5-5	Between terms Series Rebounds 0 0 1 4 0 0 1 4 0 0 1 4 1 0 0 1 4 1 0 1 1 1 0 0 1 1 2 1 0 1 1 2 1 0 1 1 2 1 0 1 1 2 1 1 0 1 1 2 1 1 0 1 1 1 1 1 0 1
Last RG - SEU 2nd-00-24, VALPO 2 Laspett and - SEU fune, VALPO 2 Cofficial Basketball Box Score UIC vs Valparaiso 01/02/14 7.05 p.m. at Valpare UIC 72 - 5-10 (0-1) <u># Player</u> 11 BIRT, Pat 13 HIMES, Hayden 13 HARKS, Jordan 10 BRAVM, Marc 4 BARLOW, Kelsey	nd-01:: 45 2ni V2 Ga aiso, h f f f	24. -05:02. G sd sd p 	ay , o 8 s - Fin) 3-Ptr <u>FG-FGA</u> 0-0 2-5 0-0 2-5 0-1 2-7	Ja 7, 1 al Statis FT-FTA 2-2 0-0 1-4 5-5 1-5	$\frac{1}{10} \frac{1}{100} \frac{1}{$
Lief RC - SEU 2nd 40:34, VAURO 2 Largest inid - SEU None, VAURO 2 Official Basketball Box Score UIC vs Valparaiso 01/02/14 7:05 p.m. at Valpare UIC 72 - 5-10 (-1) <u>em Player</u> 11 BIRT Pat 13 HUMES, Hayden 15 HARKS, Jordan 16 BROWN, Marc 46 BARLOW, Kelsey 40 SINIER, Gabe	nd-01:: 45 2mi V2 Ga aiso, h f f f f g	24, -05:02. G sd ig ig rotal rotal rG-FGA 1-4 5-9 4-6 7-13 5-14 2-3	ay, o 8 s Fin) 3-Ptr <u>FG-FGA</u> 0-0 2-5 0-0 0-1 2-7 2-2	Ja 7, 1 al Statis FT-FTA 2-2 0-0 1-4 5-5 1-5 0-0	$\begin{tabular}{lllllllllllllllllllllllllllllllllll$
Last RG - SEU 2nd-00-24, VALPO 2 Laspett tead - SEU florer, VALPO 2 Cofficial Basketball Box Score UIC vs Valparaiso 01/02/14 7.05 p.m. at Valpare UIC 72 - 5-10 (0-1) <u># Player</u> 11 BIRT, Pat 13 HIMES, Hayden 13 HARKS, Jordan 10 BRAVM, Kelsey 2 PARKER, Jay	nd-01:: 45 2mi V2 Ga aiso, h f f f f g	24, -05:02. G -Sd -1p - me Total - rotal - <u>FG-FGA</u> - 4-6 - 7-13 - 5-14 2-3 0-0	ay , o 8 s - Fin) 3-Ptr <u>FG-FGA</u> 0-0 2-5 0-0 2-5 0-1 2-7	Ja 7 , 1 al Statis FT-FTA 2-2 0-0 1-4 5-5 1-5 0-0 0-0	$\label{eq:linear} \begin{array}{c} \text{Screttind - 0 times.} \\ \text{#16} \\ \text{m. 2, 2014} \\ \text{UIC 72} \\ \text{stcs} \\ \end{array}$
Let FG - SED Jack-DO-24, VLMO 3 Largest Isad - SED Note, VLMO 5 UC 54 Valparaiso UIC 54 Valparaiso UIC 72 - 5-10 (0-1) Player Player Player Player Player S HUMES, Hayden 5 HUMES, HAYDEN	nd-01:: 45 2mi V2 Ga aiso, h f f f f g	At 4:05:02. G Sd Ipp me Total FG-FGA 1-4 FG-FGA 5-9 4-6 7-13 5-14 2-3 0-0 1-2 0-0	ay, o 8 s Fin) 3-Ptr <u>FG-FGA</u> 0-0 2-5 0-0 2-5 0-0 0-1 2-7 2-2 0-0 0-0 0-0	Ja 7, 1 al Statis FT-FTA 2-2 0-0 1-4 2-5 1-5 0-0 1-5 0-0 0-0 1-2 0-0	$\frac{\text{Set eff} - 0 \text{ inves.}}{\text{ind} \text{ changed} - 0 \text{ inves.}}$ #16 n. 2, 2014 UIC 72 store $\frac{\text{fedounds}}{10 \text{ of } 0 \text{ i } 1 \text{ changed} - 0 \text{ inves.}}{10 \text{ changed} - 0 \text{ inves.}}$
Lief RG - SBU 2nd 40:34, VAURO 2 Largent Inid - SBU None, VAURO 2 UC vs Valparatio 0102/14 / 7:05 p.m. at Valpara UI C vz - 5:10 (0-1) <u>W Player</u> 11 BIRT Pat 13 HUMES Haydon 15 HARKS, Jordan 15 HARKS, Jordan 16 BROVIN, Kelsey 20 SNIDER, Gabe 20 SRUER, Gabe 20 FELLS, Ahman 34 GCUIRE, Markese 40 WIEGAND, Jake	nd-01:: 45 2mi V2 Ga aiso, h f f f f g	24, 4-05:02. G Sd 100 100 100 100 100 100 100 10	ay, o 8 s Fin) 3-Ptr <u>FG-FGA</u> 0-0 2-5 0-0 0-1 2-5 0-0 0-1 2-2 0-0 0-0 0-0 0-0	Ja 7, 1 al Statis FT-FTA 2-2 0-0 1-4 5-5 1-5 1-5 1-5 0-0 0-0 1-2 0-0 0-1	$\label{eq:entropy} \begin{array}{c} \text{Generalized barriers} \\ \text{H16} \\ \text{m. 2, 2014} \\ \text{UIC 72} \\ \text{sites} \\ \end{array}$
Let R. Sty Jack Josk, AUG 3 Largent Ind SEU Note, VALID 3 Cofficial Basketball Box Score UIC vs Valparaiso 01/02/14 7.65 p.m. at Valpare UIC 72 • 5-10 (c-1) Player 1 BIRKS, Hayden 3 HUMES, Hayden 3 HUMES, Hayden 3 HUMES, Hayden 3 HUMES, Hayden 4 BIRKYN, Marc 4 B	nd-01:: 45 2mi V2 Ga aiso, h f f f f g	At 4:05:02. G Sd Ipp me Total FG-FGA 1-4 FG-FGA 5-9 4-6 7-13 5-14 2-3 0-0 1-2 0-0	ay, o 8 s Fin) 3-Ptr <u>FG-FGA</u> 0-0 2-5 0-0 2-5 0-0 0-1 2-7 2-2 0-0 0-0 0-0	Ja 7, 1 al Statis FT-FTA 2-2 0-0 1-4 2-5 1-5 0-0 1-5 0-0 0-0 1-2 0-0	$\label{eq:entropy} \begin{array}{c} \text{Generating} \\ \text{H16} \\ \text{m. 2, 2014} \\ \text{UIC 72} \\ \text{stars} \\ \hline \\ $
Lief RG - SBU 2nd 40:34, VAURO 2 Largent Inid - SBU None, VAURO 2 UC vs Valparatio 0102/14 / 7:05 p.m. at Valpara UI C vz - 5:10 (0-1) <u>W Player</u> 11 BIRT Pat 13 HUMES Haydon 15 HARKS, Jordan 15 HARKS, Jordan 16 BROVIN, Kelsey 20 SNIDER, Gabe 20 SRUER, Gabe 20 FELLS, Ahman 34 GCUIRE, Markese 40 WIEGAND, Jake	nd-01:: 45 2mi V2 Ga aiso, h f f f f g	24, 4-05:02. G Sd 100 100 100 100 100 100 100 10	ay, o 8 s Fin) 3-Ptr <u>FG-FGA</u> 0-0 2-5 0-0 0-1 2-5 0-0 0-1 2-2 0-0 0-0 0-0 0-0	Ja 7, 1 al Statis FT-FTA 2-2 0-0 1-4 5-5 1-5 1-5 1-5 1-5 0-0 0-0 1-2 0-0 0-1	$\label{eq:product} \begin{array}{c} \text{Soft Bird - 0 times.} \\ \text{#16} \\ \text{m. 2, 2014} \\ \text{UIC 72} \\ \text{sites} \\ \end{array}$
Les RG - SEU 2nd-00.24, VALPO 2 Largest test - SEU Hone, VALPO 2 Official Basketball Box Score UIC vs Valparaiso 01/02/14 7-05 p.m. at Valpar UIC 72 - 5-10 (0-1) # Player 11 BIRT, Pat 13 BIRT, Pat 14 BIRT, Pat 19	nd-01:: 45 2nd V2 Ga aiso, h f f f f g g	²⁴ + 95:02. G - sd - sd	ay, o 8 s - Fin) FG-FGA 0-0 2-5 0-0 0-1 2-7 0-0 0-0 0-0 0-0 0-0 0-0 0-0 0-0 0-0 0	Ja 7 , 1 al Statis FT-FTA 2 -2 0 1 -4 5 -5 5 1 -5 5 1 -5 1 -5 1 -10 1 -19	$\label{eq:product} \begin{array}{c} Grade and a bised of a bise$
Lief RC - SEU 2nd 40:34, VAUIO 2 Largest insd - SEU None, VAUIO 2 UIC vs Valparaiso 01/02/14 / Co5 p.m. at Valpara UIC 72 - 5-10 (c-1) 4 9 Player 11 BIRT. Pat 13 HUMES, Hayden 15 HARKS, Jordan 16 BROWN, Marc 16 BROWN, Marc 10 BROWN, Jake 10 YELLS, Annan 11 Gata 10 YELLS, March	f f f g g	20. 3-05:02. G sd ippo rotal FG-FGA 1-4 5-9 4-6 7-13 5-14 2-0 0-0 1-2 2-8-55 0-0 0-12 2-2-55 0-0 0-12 0-0 0-12 0-0 0-12 0-0 0-12 0-0 0-12 0-0 0-0 0-0 0-0 0-0 0-0 0-0 0-	ay, o 8 s - Fin) 3Ptr <u>FG-FGA</u> 0-0 0-0 0-0 0-0 0-0 0-0 0-0 0-0 0-0 0-	Ja 7 , 1 al Statis FI-FTA 2 ·2 0 1 ·4 5 ·5 1 ·5 0 ·0 0 ·0 1 ·2 0 ·0 0 ·1 0 ·0 1 ·2 0 ·0 0 ·1 1 ·2 0 ·0 0 ·1 1 ·2 0 ·0 0 ·1 1 ·2 0 ·0 0 ·1 1 ·2 0 ·0 0 ·0 0 ·1 1 ·2 0 ·0 0 ·0 0 ·0 0 ·0 1 ·2 1 ·5 1 ·5 0 ·0 0 ·0 0 ·0 1 ·2 1 ·5 1 ·5	$\label{eq:product} \begin{array}{c} \text{Higher} \\ Hi$
Lief RC - SEU 2nd -00-34, VALPO 2 Largest inid - SEU None, VALPO 2 COfficial Basketball Box Score UIC vs Valparaiso 01/02/14 7-05 p.m. at Valpare 01/02/14 7-05 p.m. at Valpare 1 BIRT, Pat 1 BIRT, Pa	f f f g g	20. 3-05:02. G sd ippo rotal FG-FGA 1-4 5-9 4-6 7-13 5-14 2-0 0-0 1-2 2-8-55 0-0 0-12 2-2-55 0-0 0-12 0-0 0-12 0-0 0-12 0-0 0-12 0-0 0-12 0-0 0-0 0-0 0-0 0-0 0-0 0-0 0-	ay, o 8 s - Fin) FG-FGA 0-0 2-5 0-0 0-1 2-7 0-0 0-0 0-0 0-0 0-0 0-0 0-0 0-0 0-0 0	Ja 7 , 1 al Statis FI-FTA 2 ·2 0 1 ·4 5 ·5 1 ·5 0 ·0 0 ·0 1 ·2 0 ·0 0 ·1 0 ·0 1 ·2 0 ·0 0 ·1 1 ·2 0 ·0 0 ·1 1 ·2 0 ·0 0 ·1 1 ·2 0 ·0 0 ·1 1 ·2 0 ·0 0 ·0 0 ·1 1 ·2 0 ·0 0 ·0 0 ·0 1 ·2 1 ·5 1 ·5 0 ·0 0 ·0 0 ·0 1 ·2 1 ·5 1 ·5	$\label{eq:product} \begin{array}{c} \text{Higher} \\ Hi$
Lief RC - SEU 2nd 40:34, VAUIO 2 Largest insd - SEU None, VAUIO 2 UIC vs Valparaiso 01/02/14 / Co5 p.m. at Valpara UIC 72 - 5-10 (c-1) 4 9 Player 11 BIRT. Pat 13 HUMES, Hayden 15 HARKS, Jordan 16 BROWN, Marc 16 BROWN, Marc 10 BROWN, Jake 10 YELLS, Annan 11 Gata 10 YELLS, March	f f f g g	24, +05:02. G sd point rd-rda	ay, o 8 s - Fin) 3-Ptr F <u>G-FGA</u> 0-0 2-5 0-0 0-1 2-7 2-2 0-0 0-0 0-0 0-0 0-0 0-0 0-0 0-0 0-0	Ja 7 , 1 al Statis FI-FTA 2 ·2 0 1 ·4 5 ·5 1 ·5 0 ·0 0 ·0 1 ·2 0 ·0 0 ·1 0 ·0 1 ·2 0 ·0 0 ·1 1 ·2 0 ·0 0 ·1 1 ·2 0 ·0 0 ·1 1 ·2 0 ·0 0 ·1 1 ·2 0 ·0 0 ·0 0 ·1 1 ·2 0 ·0 0 ·0 0 ·0 1 ·2 1 ·5 1 ·5 0 ·0 0 ·0 0 ·0 1 ·2 1 ·5 1 ·5	$\begin{array}{c} \text{Higher} \\ \text{Higher} \\$
Lief RC - SEU 2nd 40.34, VAURO 2 Largent Inid - SEU None, VAURO 2 COfficial Baskethall Box Score UIC vs Valparaiso 01102114 7.05 p.m. at Valpare UIC 72 - 610 (0-1) <u># Player</u> 1 BIRT, Pat 3 HUMES, Hayden 15 HARKS, Jordan 16 BROWN, Marc 4 SINDER, Gabe 2 PARCER, Jay 3 FELLS, Ahman 4 MUCNTON, Will Team Totals 16 Nathat: 15-29 S171 36 N KitHait: 15-29 S171 37 N KitHait: 15-29 S171 36 N KitHait: 15-29 S171 36 N KitHait: 15-29 S171 37 N KitHait: 15-29 S171 36 N KitHait: 15-29 S171 37 N KitHait: 15-29 S171 36 N KitHait: 15-29 S171 37 N KitHait: 15-29 S171 38 N KitHait:	10-01:: 10-	24, 4-05:02. G sd alpo me Total fG-FGA 1-4 2-9 4-6 -0 -0 -0 -0 -0 -0 -0 -0 -0 -0	ay, o 8 s - Fin) 3-Ptr FG-FGA 0-0 2-5 0-0 0-1 2-7 2-2 0-0 0-0 0-0 0-0 0-0 0-0 0-0	Ja 7 , 1 al Static 2-2 0-0 1-4 1-5 0-0 0-1-4 10-19 0-0 10-19 0-0 0-1 10-19 0-0 0-1-2 0-0 0-1-2 0-0 0-1-2 0-0 0-1-2 0-0 0-1-2 0-0 0-1-2 0-0 0-1-2 0-0 0-1-2 0-0 0-1-2 0-0 0-1-2 0-0 0-1-2 0-0 0-0 0-1-2 0-0 0-0 0-1-2 0-0 0-0 0-0 0-0 0-0 0-0 0-0 0-0 0-0 0	$\label{eq:product} \begin{tabular}{lllllllllllllllllllllllllllllllllll$
Leef RG - SEU 2nd 00.24, VALPO 2 Largent had - SEU Hone, VALPO 2y Official Basketball Box Score UIC vs Valparaiso 01/02/14 7.05 p.m. at Valpar UIC 72 - 510 (0-1) # Days Player 1 BIRT, Pat 1 BIRT, Pat 2 BANCER, Sordan 1 BIRT, Pat 2 BANCER, Sordan 1 BIRT, Pat 2 BANCER, Sordan 1 BIRT, Pat 2 BANCER, Sordan 1 BIRT, Pat 2 BANCER, Sordan 2 BANCER, Sordan 2 BANCER, Sordan 2 BANCER, Sordan 2 FELLS, Annan 3 HOCJIRE, Markas 2 WIECAND, Jako 4 WIECAND, Jako 4 WIECAND, Jako 5 Tatalis FG % tatiatis 5-5 77.41 Valparaiso 87 - 57.71(-1)	1452ni 452ni Ga aiso, li f f f g g g	24, 5-05:02. G Sd 100 100 100 100 100 100 100 10	ay, o 8 s - Fin) 3-Ptr FG-FGA 0-0 0-0 0-0 0-0 0-0 0-0 0-0 0-	Ja 7, 1 al Statis FT-FTA 2-2 0-0 1-4 5-5 1-5 1-5 1-5 1-5 1-5 1-5 1-5 1-5 1-5	$\begin{tabular}{ c c c c c c c c c c c c c c c c c c c$
Lee FG - SEU 2nd 40:34, VAUG 2 Largent insd - SEU None, VAUG 2 Control - SEU None, VAUG 2 VALUE - SEU None, VAUG 2 VEC - SEU -	Ga aiso, li f f 6 2r	24. +05:02. G sd ipp me Total regrega 4.6 7-13 5-9 4.6 7-13 5-9 4.6 7-13 5-9 4.6 7-13 5-9 4.6 7-13 5-9 4.6 7-13 5-9 4.6 7-13 5-14 2-8-55 5-14 1-20 0-0 3.4 0-0 1-2 7-15 1-2 1-2 1-2 1-2 1-2 1-2 1-2 1-2	ay, ay, ay, ay, ay, ay, by ay, by constants constants constants constants constants constants constants constants constants constants constants constants constants constants constants constants constants constants constants constants constants constants constants constants constants constants constants constants constants constants constants constants constants constants constants constants constants constants constants constants constants constants constants constants constants constants constants constants constants constants constants constants constants constants constants constants constants constants constants constants constants constants constants constants constants constants constants constants constants constants constants constants constants constants constants constants constants constants constants constants constants constants constants constants constants constants constants constants constants constants constants constants constants constants constants constants constants constants constants constants constants constants constants constants constants constants constants constants constants constants constants constants constants constants constants constants constants constants constants constants constants constants constants constants constants constants constants constants constants constants constants constants constants constants constants constants constants constants constants constants constants constants constants constants constants constants constants constants constants constants constants constants constant	Ja 7, 1 al Statis 1-5 0-0 1-2 0-0 1-2 0-0 1-2 0-0 0-1 0-1 0-0 1-2 0-0 1-2 0-0 0-1 0-1 0-0 1-2 0-0 1-2 0-0 1-2 0-0 1-2 0-0 1-2 1-5 5-5 5-5 5-5 5-5 5-5 5-5 5-5 5-5 5-5	$\label{eq:product} \begin{array}{c} \text{General} \\ \text{H16} \\ \text{In 2, 2, 2014} \\ \text{UIC 72} \\ \text{uic 3, 2, 2014} \\ \text{UIC 72} \\ \text{sics} \\ \end{array}$
Las R.G SEU 2nd - 40-34, VALPO 2 Laspet Initial - SEU None, VALPO 2 UIC vs Valparaiso 0110/214 7-05 p.m. at Valpare UIC 72 - 5-10 (0-1) 49 Payer 11 BIRT, Pat 13 HUMES, Hayden 15 HARKS, Jordan 16 BROWN, Marc 16 BROWN, Marc 16 BROWN, Marc 16 BROWN, Marc 16 BROWN, Marc 16 BROWN, Marc 16 BROWN, Marc 17 Statust 15-29 St.71 37 CK Lashart 15-29 St.71 37 CK	1452ni 452ni Ga aiso, li f f f g g g	24. 5-05-02. G sd Ip me Total reg-rega 4-6 7-13 5-14 2-3 0-0 1-2 0-0 3-4 0-0 1-2 28-55 5-14 2-3 0-0 1-2 0-0 3-4 0-0 1-2 1-2 0-0 3-4 0-0 1-2 1-2 1-2 1-2 1-2 1-2 1-2 1-2	ay, 3 -Ptr FG-FGA 0 -0 2 -5 0 -0 0 -0 1 -2 1 -2 1 -2 1 -2 2 -2 1 -2 1 -2 2 -2 1 -2 1 -2 2 -2 1 -2 1 -2 2 -2 1 -	Ja 7, 1 al Statis 1-5 1-5 1-5 1-5 1-5 1-5 1-5 1-5 1-5 1-5	$\label{eq:product} \begin{array}{c} \text{Bornething} \\ \text{H16} \\ \text{In 2, 2, 2014} \\ \text{UIC 72} \\ \text{uic 3, 2, 2014} \\ \text{UIC 72} \\ \text{uic 3, 2, 2014} \\ \text{uic 3, 2014} \\ uic 3, 20$
Let FG - 580 Joed -0.24, ULU 0 J Largent Ind - SR0 Mone, VLU 0 J Largent Ind - SR0 Mone, VLU 0 J UC 102/14 7.05 G Jr. at Valparais ULC 72 - 5-10 (c-1) <u># Player</u> 1 BIRC, Pat 1 BIRC, Pat	145 2m 45 2m 45 2m 45 2m 45 2m 5 2m 5 2m 6 2m 6 2m 6 2m 7 6 6 2m 7 7 8 2m 7 7 7 7 7 7 7 7 7 7 7 7 7 7 7 7	Att + 05:02. G sd ibox ibo	ay, ay, a -Fin b a -Fin b a -Fin b a -Fin b a -Fin b a -Fin b a -Fin b a -Fin b b -Constant b -Constant c	Ja 7, 1 al Statist 7, 1 2-2 0-0 1-4 5-5 1-5 5-1-5 1-5 5-1-5 1-5 0-0 0-0 1-2 0-0 0-1 0-0 0-1 0-0 0-1 0-0 0-1 0-0 0-1 0-0 0-1 1-2 2 2 0-0 0 1-4 5-5 1-5 5 5 -5 -5 -5 -5 -5 -5 -5 -5 -5 -5 -5	$\begin{array}{c} \text{Methad} \\ \text{H16} \\ \text{m. 2, 2014} \\ \text{UIC 72} \\ \text{stars} \\ with the set of the$
Lief RG - SEU 2nd 40:34, VAUID 2 Largest inid - SEU None, VAUID 2 UT - SEU 2nd 40:34,	nd-01:: 45 2nd V2 Ga aiso, li f f f g g g	Att 4-05-02. G Sd Sd Ippo me Total FG-FGA 14 5-9 4-6 7-13 5-2 0-0 0-3-4 0-0 1-2 0-0 0-3-4 0-0 1-2 0-0 0-3-4 0-1 0-1 0-1 0-1 0-1 0-1 0-1 0-1	ay, 3 -Pir 6 - 6 - 0 - 0 2 - 5 0 - 0 0 - 0 1 - 1 2 - 2 - 5 1 - 2 1 - 2 2 - 5 0 - 0 1 - 2 2 - 5 0 - 0 1 - 2 2 - 5 1 - 2 1 - 2 2 - 5 1 - 2 - 1 - 1 - 2 - 1 - 2 - 1 - 1 - 2 - 1 - 2 - 1 - 1 - 1 - 2 - 1	Ja 7, 1 al Statis 7, 1 2-2 0-0 1-4 5-5 1-5 5-5 1-5 0-0 0-0 1-2 0-0 0-0 1-2 0-0 0-0 1-2 0-0 0-0 1-2 0-0 0-0 1-4 1-5 5 5 5 5 5 5 5 5 5 5 5 5 5 5 5 5 5 5	$\label{eq:product} \begin{array}{c} \text{Bornet} \\ \text{H16} \\ \text{D1000} \\ \text{D10000} \\ \text{D100000} \\ \text{D10000} \\ \text{D100000} \\ \text{D100000} \\ \text{D100000} \\ \text{D100000} \\ \text{D1000000} \\ \text{D10000000} \\ \text{D100000000} \\ \text{D1000000000} \\ D100000000000000 \\ \text{D1000000000000000000 \\ \text{D1000000000000000000000000000000000000$
Let R. S. SU 264 30.24, VLU0 3, Largent Ind 3 SEU None, VLU0 3, Largent Ind 3 SEU None, VLU0 9, VLUC V3 Valparaiso UIC V3 Valparaiso UIC 72 - 51 0(-1) M Player 1 11817, Pat 1 198 11817, Pat 1 11817, Pat 1 1284, HayGen 1 1284, HayGen 1 1384, HayGen 1 1404, RS, Jordon 1 1404, RS, HayGen 1 1414, RS, HayGen 1 1414, RS, Jordon 1 1414, RS, So 1, Tatal 1529, ST, T 1414, RS, Alex 1414, RS	145 2m 45 2m 45 2m 45 2m 45 2m 5 2m 5 2m 6 2m 6 2m 6 2m 7 6 6 2m 7 7 8 2m 7 7 7 7 7 7 7 7 7 7 7 7 7 7 7 7	Att + 05:02. G sd ne Total FG-FGA 1-4 5-14 5-14 5-14 5-14 5-14 5-14 5-14 5-14 0-0 28:55 5-14 0-0 28:55 Total FG-FGA 0-12 0-0 3-4 0-0 7-13 5-14 0-12 0-0 1-2 7-13 5-14 0-0 1-2 7-13 5-14 0-0 1-2 7-13 5-14 0-0 1-2 7-13 5-14 0-0 1-2 1-2 1-2 1-2 1-2 1-2 1-2 1-2	ay, o 8 s - Fin) 3 -Ptr FG-FGA 0 -0 0 -2-5 0 -0 0 -2-5 0 -0 0 -2-4 2 -3 2 -3 2 -3 2 -3 1 -3	Ja 7 , 1 al Statis 7 , 1 2 .2 0.0 1.4 5.5 1.5 1.5 1.5 0.0 0.1 0.0 10.19 0.6 6 6 6 7 / 8 6 6 7 / 8 6 6 7 / 8 7 1 4 5 - 5 1 1 4 5 - 5 1 1 4 5 - 5 1 1 1 2 2 2 0 0 0 1 1 1 2 2 2 0 0 0 1 1 1 1 2 2 2 0 0 0 1 1 1 1 1 1 2 1 1 1 1 1 1 1 1 1 1	$\begin{array}{c} Methandown of the formet is an experience of the formet is an experience of the formet is a second second$
Lief RG - SEU 2nd 40:34, VAURO 2 Largent insd - SEU None, VAURO 2 UIC vs Valparaiso 01/02/14 / 7:05 p.m. at Valpara UIC 72 - 5:10 (c-1) *** Player 11 BIRT. Pat 13 HUMES, Hayden 15 HARKS, Jordan 16 BROWN, Marc 16 BROWN, Marc 16 BRALOW, Kelsey 20 SNIDER, Gabe 21 PARCER, Jay 23 FELLS, Ahman 34 McGURE, Markse 20 SNIDER, Gabe 20 SNIDER, Salthant 34 McGURE, Markse 39 FELLS, Ahman 34 McGURE, Markse 30 FELS, SAlthant 35 Stati-35 7, 74 (1-0) 36 COLEMN, Jordan 36 COLEMN, Jordan 36 COLEMN, Jordan 36 CAPGBINACO, Bobby 30 30 CAPGBINACO, Bobby 30	145 2m 45 2m 45 2m 45 2m 45 2m 5 2m 5 2m 6 2m 6 2m 6 2m 7 6 6 2m 7 7 8 2m 7 7 7 7 7 7 7 7 7 7 7 7 7 7 7 7	Att 4:05:02. G Sd IDD mme Total FG-FGA 1.2 0.0 1.2 0.4 1.2 0.0 0.4 0.4 0.4 0.4 0.4 0.5 0.4 0.4 0.4 0.5 0.4 0.4 0.4 0.4 0.5 0.4 0.4 0.4 0.4 0.4 0.4 0.4 0.4	ay, 3 -Pir 6 - 6 - 0 - 0 2 - 5 0 - 0 0 - 0 1 - 1 2 - 2 - 5 1 - 2 1 - 2 2 - 5 0 - 0 1 - 2 2 - 5 0 - 0 1 - 2 2 - 5 1 - 2 1 - 2 2 - 5 1 - 2 - 1 - 1 - 2 - 1 - 2 - 1 - 1 - 2 - 1 - 2 - 1 - 1 - 1 - 2 - 1	Ja 7, 1 al Statis 7, 1 2-2 0-0 1-4 5-5 1-5 5-5 1-5 0-0 0-0 1-2 0-0 0-0 1-2 0-0 0-0 1-2 0-0 0-0 1-2 0-0 0-0 1-4 1-5 5 5 5 5 5 5 5 5 5 5 5 5 5 5 5 5 5 5	$\begin{array}{c} \text{Beconds} \\ \hline \textbf{et constrained} & for the formed of the formed$
Lief RG - 58U 2nd 40:34, VAURO 2 Largent insd - 58U None, VAURO 2 UIC vs Valparaiso 01/02/14 / 7:05 p.m. at Valpara UIC 72 - 5-10 (c-1) # Player 11 BIRT Pat 13 HUMES, Hayden 15 HARKS, Jordan 16 HARKS, Jordan 16 HARKS, Jordan 16 HARKS, Jordan 16 HARKS, Jordan 16 HARKS, Jordan 17 HARKS, Jordan 10 BROWN, Marc 14 BIRT, Pat 18 HARKS, Jordan 19 HARKS, Jordan 10 BROWN, Marc 10 BROWN, Marc 10 BROWN, José 19 FELS, Alman 10 BROWN, Jake 14 SUBORTON, Will 10 Tatals 17 Statist 57 77.41 Valparaiso 87 - 9-7 (1-0) 11 FERS, Adde 14 FERNAND, Jens 16 COLEMAN, Jordan 16 COLEMAN, Jordan 16 CAPOBLAN, Lerous 10 CAPOBLAND,	145 2m 45 2m 45 2m 45 2m 45 2m 5 2m 5 2m 6 2m 6 2m 6 2m 7 6 6 2m 7 7 8 2m 7 7 7 7 7 7 7 7 7 7 7 7 7 7 7 7	24. 3. 3. 1. 1. 1. 1. 1. 1. 1. 1. 1. 1	ay, ay, ay, ay, ay, ay, ay, by ay, by by cy, cy, cy, cy, cy, cy, cy, cy, cy, cy, cy, cy, cy, cy, cy, cy, cy, cy, cy, cy, cy, cy, cy, cy, cy, cy, cy, cy, cy, cy, cy, cy, cy, cy, cy, cy, cy, cy, cy, cy, cy, cy, cy, cy, cy, cy, cy, cy, cy, cy, cy, cy, cy, cy, cy, cy, cy, cy, cy, cy, cy, cy, cy, cy, cy, cy, cy, cy, cy, cy, cy, cy, cy, cy, cy, cy, cy, cy, cy, cy, cy, cy, cy, cy, cy, cy, cy, cy, cy, cy, cy, cy, cy, cy, cy, cy, cy, cy, cy, cy, cy, cy, cy, cy, cy, cy, cy, cy, cy, cy, cy, cy, cy, cy, cy, cy, cy, cy, cy, cy, cy, cy, cy, cy, cy, cy, cy, cy, cy, cy, cy, cy, cy, cy, cy, cy, cy, cy, cy, cy, cy, cy, cy, cy, cy, cy, cy, cy, cy, cy, cy, cy, cy, cy, cy, cy, cy, cy, cy, cy, cy, cy, cy, cy, cy, cy, cy, cy, cy, cy, cy, cy, cy, cy, cy, cy, cy, cy, cy, cy, cy, cy, cy, cy, cy, cy, cy, cy, cy, cy, cy, cy, cy, cy, cy, cy, cy, cy, cy, cy, cy, cy, cy, cy, cy, cy, cy, cy, cy, cy, cy, cy, cy, cy, cy, cy, cy, cy, cy, cy, cy, cy, cy, cy, cy, cy, cy, cy, cy, cy, cy, cy, cy, cy, cy, cy, cy, cy, cy, cy, cy, cy, cy, cy, cy, cy, cy, cy, cy, cy, cy, cy, cy, cy, cy, cy, cy, cy, cy, cy, cy, cy, cy, cy, cy, cy, cy, cy, cy, cy, cy, cy, cy, cy, cy, cy, cy, cy, cy, cy, cy, cy,	Ja 7, 1 al Statis FT-FTA 2-2 0-0 1-4 1-5 0-0 0-1 10-19 0'5 6 Ga 3'5 6 Ga 1-2 0-0 0-1 1-4 1-5 0-0 0-1 1-4 1-5 1-5 0-0 0-1 1-4 1-5 1-5 1-5 1-5 1-5 1-5 1-5 1-5	$\begin{array}{c} \text{Becomes}\\ \hline \textbf{H16}\\ \textbf{h16}\\ \textbf{h26}\\ \textbf$
Late RG - SEU 2004 00.24, VALUO 3 Latepet Inad - SEU None, VALUO 3 Cofficial Basketball Box Score UIC vs Valparaiso 0102/14 7.05 p.m. at Valpare UIC 72 - 510 (c-1) # Player 11 BHRT, Pat 13 HUMES, Hayden 15 HUMES, Hayden 15 HUMES, Hayden 16 BROWN, Marc 26 BROWN, Marc 26 BROWN, Marc 26 BROWN, Marc 27 Status, Hawkaso 27 Status, Hawkaso 28 WCER, Cabo 29 Status, Hawkaso 20 WCER, Cabo 20 WCER, WCER, Cabo 20 WCER, Cabo 20 WCER, W	145 2m 45 2m 45 2m 45 2m 45 2m 5 2m 5 2m 6 2m 6 2m 6 2m 7 6 6 2m 7 7 8 2m 7 7 7 7 7 7 7 7 7 7 7 7 7 7 7 7	Att 1	ay, o 8 s - Fin) 3-Ptr FG-FGA 0-0 0-0 0-0 0-0 0-0 0-0 0-0 0-	Ja 7, 1 al Static 2-2 0-0 1-4 5-5 1-5 1-5 0-0 0-1 0-1 0-1 0-1 0-1 0-1 0-1 0-1 0-1	$\begin{array}{c} \text{Becounds} \\ \hline \\ $

25	PETERS, Alec	f	3-6	2-5	1-2	0	4	4	0	9	0	3	0	1	29
14	FERNANDEZ, Vashil	С	2-3	0-0	0-7	1	2	3	2	4	0	0	2	1	16
04	DORITY, LaVonte	g	3-10	2-4	6-7	0	3	3	2	14	6	2	0	0	36
15	WILLIAMS, Lexus	g	4-7	2-3	1-2	0	1	1	3	11	3	0	0	1	22
00	CARTER, Keith		7-8	2-3	3-7	1	1	2	2	19	0	0	0	2	24
05	CAPOBIANCO, Bobby		1-2	0-0	5-6	1	4	5	2	7	0	1	1	0	17
10	GUEYE, Moussa		1-1	0-0	0-0	1	2	3	1	2	0	3	0	0	7
22	DAVIDSON, Nick		0-0	0-0	0-0	0	0	0	0	0	0	0	0	0	1
23	ADEKOYA, Jubril		2-3	1-1	3-6	1	3	4	4	8	2	2	1	1	22
_	Team					1	0	1							
	Totals		27-47	10-18	23-41	8	24	32	18	87	14	11	5	6	200
	FG % 1st Half: 12-25 48.0% FG % 1st Half: 4-10 40.0% FT % 1st Half: 4-9 44.4%	2r	d half: 6	i-22 68. i-8 75.) i-32 59.)	0% Gar	ne: 1	7-47 0-18 3-41	5	7.4% 5.6% 5.1%						Deadball tebounds 9
Tec	tials: Tom O'Neill, Kevin Mathis, C Inical fouls: UIC-WIEGAND, Jake. Indance: 2775			ne.											

Score by periods	1st	2nd	Total		In	Off	2nd	Fast	
UIC	40	32	72	Points UIC	Paint	T/O 12	Chance	Break	Bench
Valparaiso	32	55	87	VALPO	32 34	23	10 7	17	15 36
Last FG - UIC 2nd-00:20, VALPO 2nd- Largest lead - UIC by 8 1st-00:04, VAL		7 2nd-0	0:43.				- 5 times. ged - 10 tim	ies.	



Contact: AARON LEAVITT Aaron.Leavitt@valpo.edu

Office: 219.464.6953 Cell: 219.476.6680 www.valpoathletics.com Valpo Sports Media Relations Athletics-Recreation Center 1009 Union Street Valparaiso IN 46383

Game #17 Saturday, Jan. 4, 2014 Oakland 75, Valpo 70

Official Basketball Box Score – Game Totals – Fin al Statistics Valparaiso vs Oakland 01/04/14 6:00 p.m. at Rochester, Mich. (Ath. Center O'rena)

raiso 70 • 9-8 1-1 HI
 Total
 3-Prir
 Rebounds

 FG-FG-B(FS-FGA
 FT-FTA
 OP
 Pr
 P
 A
 TO
 BK
 SE
 Mn

 0-0
 0-0
 0-2
 1
 4
 1
 0
 0
 1
 3
 0
 1
 1
 2
 3
 12
 0
 2
 1
 0
 2
 1
 0
 1
 3
 0
 1
 0
 1
 0
 0
 1
 0
 2
 3
 12
 0
 2
 1
 0
 2
 3
 12
 0
 2
 1
 0
 0
 2
 3
 12
 0
 2
 1
 0
 0
 2
 3
 12
 0
 2
 1
 0
 0
 2
 3
 12
 0
 2
 1
 0
 0
 2
 3
 12
 0
 2
 1
 0
 0
 2
 3
 12
 0
 1
 1
 1
 1
 1
 Higher Player 14 FERNANDEZ, Vashil 25 PETERS, Alec
 Off Def
 Tot I
 I

 1
 4
 5

 1
 1
 2

 1
 1
 2

 0
 1
 1

 0
 1
 1

 0
 5
 5

 0
 2
 2

 3
 8
 11

 0
 0
 0

 0
 3
 3

 A
 TO
 Bik
 Still

 0
 1
 3
 0

 0
 2
 1
 0

 3
 1
 0
 0

 5
 1
 0
 0

 5
 1
 0
 0

 1
 2
 0
 1

 1
 0
 0
 0

 0
 2
 2
 0

 1
 1
 0
 4

 PP
 IP

 1
 0

 3
 12

 4
 12

 4
 20

 3
 11

 0
 10

 2
 0

 4
 3

 2
 2
 COLEMAN, Jordan DORITY, LaVonte 5-5 4-6 0-0 0-0 0-0 1-3 2-2 6-13 4-6 4-11 0-1 1-2 0-0 WILLIAMS, Lexus CARTER, Keith CAPOBIANCO, Bobby GUEYE, Moussa 0-0 0-0 20 16 ADEKOYA, Jubril Tea Tot 24-48 10-23 12-18 5 200 6 26 32 23 70 12 12 FG % 1st Half: 15-28 53.6% 3FG % 1st Half: 6-14 42.9% FT % 1st Half: 8-9 88.9%
 2nd half:
 9-20
 45.0%
 Game:
 24-48
 50.0%

 2nd half:
 4-9
 44.4%
 Game:
 10-23
 43.5%

 2nd half:
 4-9
 44.4%
 Game:
 12-18
 66.7%
 Deadbal Rebound Oakland 75 • 6-11, 1-1 HL 3.Ph
 Total
 3-Pir
 Restounds

 F67GA; F5-FGA
 F1-FTA
 Off Duf Tal
 Pi

 3.5
 0-1
 2.2
 2
 3.5
 2

 4.14
 0-0
 1.4
 5
 3.8
 4

 6-12
 5-10
 3.3
 0
 3.8
 1

 8-12
 4-4
 4.8
 1
 3.4
 1
 1

 1.4
 0-2
 4.6
 1
 3.4
 0.1
 1
 1

 1.4
 0-2
 4.6
 0.0
 0.3
 3
 2
 0.0
 0.0
 0.3
 2

 0-0
 0-0
 0.0
 0.0
 0.3
 2
 0.0
 0.0
 0.1
 1
 1

 A
 TO
 Blk
 Sti

 0
 0
 1
 0

 2
 1
 0
 0

 0
 2
 0
 0

 3
 0
 0
 2

 5
 0
 0
 0

 4
 1
 0
 2

 2
 1
 0
 0

 0
 1
 0
 0
 Player McCUNE, Tommie PETROS, Corey BADER, Travis MONDY, Duke FELDER, Kahlil WILLIAMS, Dante
 Sti
 Min

 0
 15

 0
 38

 0
 40

 2
 37

 0
 23

 2
 27

 0
 17

 0
 3

 PF
 TP

 2
 8

 4
 9

 1
 20

 4
 24

 1
 5

 1
 6

 2
 3

 2
 0
 群 23 42 WILLIAMS, Dante BAENZIGER, Mitch 15 NEELY II, Lloyd 24-54 10-21 17-27 29 17 4 200 9 20 FG % 1st Half: 13-26 50.0% 2nd half: 11-28 39.3% 3FG % 1st Half: 4-8 50.0% 2nd half: 6-13 46.2% FT % 1st Half: 3-4 75.0% 2nd half: 14-23 60.9% Game: 24-54 44.4% Game: 10-21 47.6% Game: 17-27 63.0% Deadball Rebounds Officials: Glenn Mayborg, Todd Williams, Nathan Bernis Technical fouls: Valparaiso-None. Oakland-None. Attendance: 2709
 1st
 2nd
 Total

 44
 26
 70

 33
 42
 75
 Score by periods Off T/O 7 8 2nd Fast Chance Break 10 2 9 0 Paint 20 14 Bend 15 Points VALPO Valparais Last FG - VALPO 2nd-01:11, OAK 2nd-00:50. Laroest lead - VALPO by 15 2nd-12:44, OAK by 5 2nd-00:28 Score tied - 6 times. Lead changed - 4 times Game #20 Saturday, Jan. 18, 2014 Valpo 75, Milwaukee 62 Official Basketball Box Score - Game Totals - Fin al Statistics Milwaukee vs Valparaiso 01/18/14 1:00 p.m. at Valparaiso, Ind. (ARC) Milwaukee 62 • 13-7 (3-3) 3-Pt Total
 A
 TO
 Bik
 Stil

 3
 2
 0
 1

 2
 0
 0
 0

 1
 0
 0
 1

 1
 1
 0
 2

 5
 3
 0
 2

 0
 1
 0
 0

 0
 0
 0
 1

 2
 0
 1
 0

 0
 0
 0
 1

 2
 0
 0
 0

 0
 0
 0
 0
 W Player B KELM, Kyle TIBY, Matt ARIANS, Austin
 PF
 TP

 2
 9

 4
 22

 3
 8

 3
 13

 3
 7

 1
 1

 2
 2

 0
 0

 0
 0
 Min 27 32 38 35 38 12 11 AARON Jordan MCWHORTER Steve MOORE, Mak WICHMANN, Cody 23 PANOSKE, J.J. 5 2 LYLE, JeVon 6 30 18 Team Totals 20-62 6-31 16-23 7 200 9 21
 FG % 1st Half:
 11-31
 35.5%
 2nd half:
 9-31
 29.0%
 Game:
 20-62
 32.3%

 3FG % 1st Half:
 4-15
 26.7%
 2nd half:
 2-16
 12.5%
 Game:
 6-31
 19.4%

 FT % 1st Half:
 4-5
 80.0%
 2nd half:
 12-18
 66.7%
 Game:
 16-23
 69.6%
 Deadball Rebounds Valparaiso 75 • 11-9 (3-2) 3.Ph FG-FGA FG-FGA FT-FTA Off Def Tot PF TP A TO Bik Stil Min f 0.2 0.1 0.0 0 5 5 4 0 2 3 0 0 20 ADEKOYA, Jubril

2.5	ADEROTA, JUDII		0-2	0-1	0-0		9	- 1	-	~ ~	~	9	0	4	20
25	PETERS, Alec	f	2-7	0-1	0-0	2	4	6	2	4	1	2	0	0	26
14	FERNANDEZ, Vashil	С	2-4	0-0	3-4	1	5	6	4	7	1	0	2	0	22
04	DORITY, LaVonte	g	9-16	5-10	4-4	1	4	5	2	27	0	0	0	2	35
15	WILLIAMS, Lexus	g	2-7	1-3	7-8	0	4	4	1	12	2	2	0	1	21
00	CARTER, Keith		3-3	2-2	2-2	0	3	3	5	10	5	1	1	0	18
02	COLEMAN, Jordan		3-4	0-1	2-3	0	1	1	1	8	0	1	0	0	20
05	CAPOBIANCO, Bobby		0-4	0-4	3-4	1	3	4	1	3	1	1	0	1	21
10	GUEYE, Moussa		2-6	0-0	0-0	5	7	12	3	4	0	4	2	0	17
	Team					0	1	1				1			
	Totals		23-53	8-22	21-25	10	37	47	23	75	12	15	5	4	200
3	FG % 1st Half: 16-28 57.19 FG % 1st Half: 5-13 38.59 FT % 1st Half: 3-4 75.09 ials: Steven Skiles, Larry Martin	6 2r 6 2r	id half: 3 id half: 18	-25 28.1 1-9 33.3 1-21 85.3	3% Ga		23-53 8-22 21-25	3	3.4% 5.4% 1.0%						Deadball tebounds 3,1
Tech	iais: Steven Skies, Lany Marin inical fouls: Milwaukee-None. V idance: 3281														
Sco	re by periods	1st		otal					In	0		2nd	Fast		
Milw	aukee	30		62			Points		Paint 24	T/0 16		2hance 5	Brea 8	¢ I	Bench
Valp	araiso	40	35 7	75			VALP		26	6		2	4		25

Score tied - 1 time. Lead changed - 1 time

Last FG - UWM 2nd-03:13, VALPO 2nd-02:37. Largest lead - UWM by 9 1st-13:02, VALPO by 15 2nd-01:39.

Game #18 Friday, Jan. 10, 2014 Wright State 62, Valpo 45

Official Basketball Box Score -- Game Totals -- Fin al Statistics Wright State vs Valparaiso 01/10/14 8:00 p.m. at Valparaiso, Ind. (ARC)

N----- 00 - 40 0 /0 -

Wr	ight State 62 • 10-8 (2-1)														
			Total	3-Ptr		Re	boun	ds							
88	Player		FG-FGA	FG-FGA	FT-FTA	Off	Def	Tot	PF	TP	Α	TO	Blk	Stl	Min
00	DAVIS, Steven	f	0-0	0-0	1-2	0	2	2	3	1	1	2	1	1	6
22	DARLING, Cole	f	4-14	1-2	0-0	3	2	5	5	9	0	0	1	2	22
23	PACHER, AJ	f	4-12	1-4	0-0	3	6	9	3	9	0	0	0	0	31
03	ARCENEAUX, Reggie	g	3-7	2-4	2-2	1	7	8	3	10	6	1	0	2	38
05	DIXON, Miles	g	4-12	0-2	4-4	0	2	2	2	12	1	0	1	0	35
04	YOUNG, Jerran		1-2	0-0	7-8	0	2	2	2	9	1	0	1	2	22
10	HOWELL, Mark		0-0	0-0	0-0	0	0	0	0	0	1	0	0	1	4
20	HOPKINS, Chrishawn		2-4	1-1	2-3	1	1	2	1	7	1	1	0	0	34
44	SLEDGE, Tavares		1-2	1-1	2-2	0	2	2	2	5	0	0	0	0	8
	Team					2	1	3							
	Totals		19-53	6-14	18-21	10	25	35	21	62	11	4	4	8	200
	FG % 1st Half: 13-27 48.1% FG % 1st Half: 3-5 60.0% FT % 1st Half: 8-9 88.9%	2	nd half: 3	-26 23. I-9 33. I-12 83.	3% Gar	ne:	19-53 6-14 18-21	4	5.8% 2.9% 5.7%						Deadball lebounds 2

Valnaraiso 45 • 9-9 (1-2)

			Total	3-Ptr		Re	boun	ds							
aa	Player		FG-FGA	FG-FGA	FT-FTA	Off	Def	Tot	PF	TP	Α	то	Blk	Stl	Min
25	PETERS, Alec	f	4-14	1-5	0-0	2	4	6	2	9	1	2	1	0	28
14	FERNANDEZ, Vashil	С	3-6	0-0	0-4	2	5	7	5	6	0	1	5	0	20
02	COLEMAN, Jordan	g	3-5	1-2	3-3	1	3	4	1	10	2	1	0	0	27
04	DORITY, LaVonte	g	1-4	0-0	4-4	1	0	1	0	6	2	2	0	0	32
15	WILLIAMS, Lexus	ġ	1-6	0-2	0-0	0	0	0	1	2	2	2	0	3	29
00	CARTER, Keith		1-4	1-2	2-3	0	1	1	2	5	2	1	0	1	23
05	CAPOBIANCO, Bobby		0-1	0-0	0-0	0	1	1	1	0	0	0	0	0	3
10	GUEYE, Moussa		2-4	0-0	3-4	0	7	7	5	7	0	3	1	0	16
11	YEO, Clay		0-2	0-0	0-0	0	0	0	2	0	0	1	0	0	2
23	ADEKOYA, Jubril		0-1	0-0	0-0	1	4	5	2	0	1	1	0	0	20
	Team					3	0	3							
	Totals		15-47	3-11	12-18	10	25	35	21	45	10	14	7	4	200
	FG % 1st Half: 7-21 33.3%	21	nd half: 8	-26 30.	3% Gai	me:	15-47	3	1.9%						Deadball
3	FG % 1st Half: 1-2 50.0%			-9 22.			3-11		7.3%					F	lebounds
	ET % 1ct Holf: 7.7 100.0%			11 46			12 10								3

 FG % 1st Half:
 1-2
 50.0%
 2nd half:
 2-9
 22.2%
 Game:
 3-11
 27.3%

 FT % 1st Half:
 7-7
 100.0%
 2nd half:
 5-11
 45.5%
 Game:
 12-18
 66.7%

Officials: Patrick Adams, Peter Juzenas, Jeffrey Smith Technical fouls: Wright State-None. Valparaiso-None. Attendance: 4117



Paint 22 22 Points WSU VALPO

Off 2nd T/O Chance 10 0 5 6 Fast Break Bench 8 21 4 12 Score tied - 2 times. Lead changed - 5 times **Game #21**

Thursday, Jan. 23, 2014

Valpo 74, Youngstown State 71

Official Basketball Box Score – Game Totals – Fin al Stati Valparaiso vs Youngstown State 01/23/14 7:05 p.m. at Youngstown, Ohio (Beeghly Cen ter)

			Total	3-Ptr			boun	ds .							
w	Player		FG-FGA	FG-FGA	FT-FTA	Off	Def	Tot	PF	TP	A	то	Blk	Sti	Min
23	ADEKOYA, Jubril	f	4-7	0-0	5-7	3	2	5	2	13	1	2	0	1	28
25	PETERS, Alec	f	4-10	1-7	0-0	2	5	7	3	9	0	1	0	0	25
14	FERNANDEZ, Vashil	с	0-0	0-0	0-0	0	5	5	5	0	0	0	2	1	20
04	DORITY, LaVonte	g	8-12	3-4	8-8	0	2	2	4	27	0	4	0	1	34
15	WILLIAMS, Lexus	g	1-6	0-1	0-0	1	0	1	4	2	2	3	0	1	18
00	CARTER, Keith		3-6	0-1	2-3	1	0	1	3	8	1	1	0	1	18
02	COLEMAN, Jordan		0-3	0-0	2-2	1	2	3	0	2	0	1	0	0	20
16	CAPOBIANCO, Bobby		1-1	0-0	0-0	1	3	4	1	2	1	1	0	0	12
10	GUEYE, Moussa		3-6	0-0	5-5	3	3	6	2	11	1	1	0	1	20
11	YEO, Clay		0-1	0-0	0-0	0	1	1	1	0	1	0	0	0	5
	Team					0	0	0							
	Totals		24-52	4-13	22-25	12	23	35	25	74	7	14	2	6	200
3	FG % 1st Half: 9-26 34.6% FG % 1st Half: 1-4 25.0% FT % 1st Half: 8-9 88.9%	2r	id half: 3	-26 57.3 -9 33.3 -16 87.5	3% Gar	ne:	24-52 4-13 22-25	3	6.2% 0.8% 8.0%						Deadba teboun: 1,1
You	ungstown State 71 • 12-9,	3-3 H	L												
			Total	3-Ptr			boun	ds .							
88	Player		FG-FGA	FG-FGA	FT-FTA	Off	Def	Tot	PF	TP	A	то	Blk	Sti	Min
06	BELIN, Kamren	f	1-6	1-4	4-4	0	2	2	5	7	3	0	0	1	34
33	WEBER, Ryan	f	2-6	2-5	8-9	1	1	2	2	14	2	3	0	1	36

33	WEBER, Ryan	f	2-6	2-5	8-9	1	1	2	2	14	2	3	0	1	36
20	HAIN, Bobby	С	7-11	0-2	2-2	2	6	8	2	16	0	3	1	0	23
13	PERRY, Kendrick	g	6-13	1-3	2-8	1	3	4	4	15	3	1	0	2	39
11	COLE, DJ	g	3-8	1-2	5-5	0	1	1	4	12	3	2	0	1	37
12	STEWARD, Kyle		0-0	0-0	0-0	0	0	0	0	0	0	0	0	0	0+
14	AMIKER, Shawn		0-0	0-0	0-0	0	0	0	0	0	0	0	0	0	9
10	KEENE, Marcus		1-2	1-2	4-4	0	0	0	1	7	2	0	0	1	5
14	CHOJNACKI, Josh		0-0	0-0	0-0	0	1	1	2	0	0	0	0	0	17
34	PODOLSKY, Mike		0-0	0-0	0-0	0	0	0	0	0	0	0	0	0	0+
	Team					0	2	2							
	Totals		20-46	6-18	25-32	4	16	20	20	71	13	9	1	6	200
3	FG % 1st Half: 11-23 47.8% FG % 1st Half: 4-8 50.0% FT % 1st Half: 10-13 76.9%	21		-23 39. -10 20.0 i-19 78.9	0% Gar		10-46 6-18 15-32	33	3.5% 3.3% 3.1%						Deadball lebounds 5,2
Tech	ials: Jamie Luckie, Terry Wymer, nical fouls: Valparaiso-None. You idance: 1938			PERRY, Ke	endrick.										

In Off 2nd Fast Points Paint T/O Chance Break VALPO 36 9 14 11 VSU 20 22 2 4

Score tied - 12 times.

Bench 23 7

1st 2nd Total 27 47 74 36 35 71

Valparaiso

Last FG - VALPO 2nd-01:37, YSU 2nd-00:03. Largest lead - VALPO by 5 2nd-13:08, YSU by 11 1st-01:04.

Game #19 Wednesday, Jan. 15, 2014 Valpo 78, Detroit 70

Official Basketball Box Score -- Game Totals -- Fin al Statistics Valparaiso vs Detroit 01/15/14 7:00 pm at Detroit, Mich. (Calihan Hall) Valparaiso 78 • 10-9 (2-2 HL) 3-Pt Total # Player 4 FERNANDEZ, Vas TP A TO BIK
 Stl
 Min

 0
 25

 1
 34

 0
 25

 0
 31

 1
 30

 0
 8

 1
 21

 0
 15

 1
 11

 On
 Definition
 PF

 1
 4
 5
 5

 2
 7
 9
 3

 0
 1
 1
 1

 0
 1
 1
 3

 1
 3
 4
 1

 0
 3
 3
 2

 1
 2
 3
 1

 2
 4
 6
 2

 1
 1
 2
 2
 14 FERNANDEZ, Vash 23 ADEKOYA, Jubril 25 PETERS, Alec 04 DORITY, LaVonte 15 WILLIAMS, Lexus 00 CARTER, Keith 1 1 2 1 3 2 0 4 4 4 0 4 0 0 0 0 0 2 0 1 0 11 20 22 0 10 2 5 CAPOBIANCO, Bobby GUEYE, Moussa YEO, Clay Team 2 36 19 19-39 4-14 36-44 4 200 28 78 10 19 2nd half: 11-19 57.9% Game: 19-39 48.7% 2nd half: 3-7 42.9% Game: 4-14 28.6% 2nd half: 23-31 74.2% Game: 36-44 81.8% FG % 1st Half: 8-20 40.0% 3FG % 1st Half: 1-7 14.3% FT % 1st Half: 13-13 100.0% Deadball Rebounds 4,1 Detroit 70 • 8-11 (1-3 HL) # Playe FG-FGA FG-FGA FT-FTA Off Def Tot PF
 Off Def Tot
 PF
 TP

 1
 3
 4
 2
 35

 0
 2
 2
 4
 10

 4
 1
 5
 5
 0

 1
 1
 2
 3
 2

 0
 2
 2
 2
 0

 1
 5
 5
 1
 5
 5

 1
 0
 1
 2
 2
 2

 2
 0
 2
 3
 14

 1
 0
 1
 2
 2
 1

 1
 1
 2
 1
 1
 2
 2
 102 HOWARD JR., Juwar 33 BRUINSMA, Evan 3-6 0-2 0-0 0-1 6-9 6-6 0-0 0-0 13-23 2-6 0-1 1-6 0-4 1-10 1-1 5-11 1-1 NJOKU, Ugochukwu WILLIAMS, Jarod WILLIAMS, Jarod BRUNDIDGE, Carlton WILSON, Anton ONWENU, Patrick GRANT, Matthew LIPPERT, Jermaine 0-2 0-8 0-0 4-9 0-0 0-0 3-5 0-0 0-0 0-0 Team 7-28 15-20 12 15 27 28 24-63 1 200 FG % 1st Half: 11-31 35.5% 2nd half: 13-32 40.6% Game: 3FG % 1st Half: 5-16 31.3% 2nd half: 2-12 16.7% Game: FT % 1st Half: 4-5 80.0% 2nd half: 11-15 73.3% Game: 24-63 38.1% 7-28 25.0% Deadball Rebounds Officials: Jeff Spedoske, Gerald Morrow, Bryan Anslinger Technical fouls: Valparaiso-None. Detroit-None. Attendance: 1602 Score by 1st 2nd Total In Off 2nd Fast Points Paint T/O Chance Break Bench VALPO 30 13 8 13 17 DETROIT 24 23 6 13 23 30 48 78 31 39 70 Valparai Detroit Last FG - VALPO 2nd-00:37, DETROIT 2nd-00:19. Largest lead - VALPO by 12 2nd-05:35, DETROIT by 7 1st-06:13. Score tied - 8 times. Lead changed - 5 time Game #22 Saturday, Jan. 25, 2014 **Cleveland State 69, Valpo 50** Official Basketball Box Score - Game Totals - Fin al Statisti Valparaiso vs Cleveland State 1/25/14 2:00 p.m. at Cleveland, Ohio - Wolstein Cen ter Valparaiso 50 • 12-10 4-3 HI Total 3-Pt Player
 FERNANDEZ, Vashil
 ADEKOYA, Jubril
 ADEKOYA, Jubril
 PETERS, Alec
 DORITY, LaVonte
 WILLIAMS, Lexus
 OCARTER. Keith
 COLEMAN, Jordan
 GAPOBIANCO, Bobb
 UGUEYE. Moussa Min 29 26 26 22 20 17 15 9 7 16 4 9
 A
 IO
 Blk

 0
 3
 2

 2
 3
 1

 1
 1
 0

 1
 1
 1

 3
 1
 0

 2
 1
 1

 3
 1
 0

 0
 0
 0

 0
 0
 0

 0
 4
 1

 1
 0
 0

 0
 0
 0

 0
 0
 0

 0
 2
 0
 0 2 1 0 1 1 1 0 0 0 0 0 0 0 WILLIAMS, Lexus CARTER, Keith COLEMAN, Jordan CAPOBIANCO, Bol GUEYE, Moussa

YEO, Clay DAVIDSON, Nick CHADWICK, David 22 32 Team Totals 5 200 10 16 6
 FG % 1st Half:
 5-24
 20.8%
 2nd half:
 11-21
 52.4%
 Game:
 16-45
 35.6%

 3FG % 1st Half:
 3-10
 30.0%
 2nd half:
 5-11
 45.5%
 Game:
 8-21
 38.1%

 FT % 1st Half:
 7-11
 63.6%
 2nd half:
 3-4
 75.0%
 Game:
 10-15
 66.7%
 Deadball Rebounds 2,1 Cleveland State 69 • 13-9, 5-3 HL Total 3-Pt Player
 GRADY, Anton
 GRADY, Anton
 MASON, Martin
 FORBES, Bryn
 LEVE, Charlie
 LONG, Devon
 DAUDA, Ismaila
 VEIRA, Raphael
 FLANKIGAN. Der A TO BI Min 31 33 29 38 31 5 4 1 1 3 24
 A
 TO
 Bik

 2
 1
 0

 2
 3
 3

 0
 0
 0

 4
 2
 1

 4
 1
 0

 0
 0
 0

 0
 0
 0

 0
 0
 0

 0
 0
 0

 0
 0
 0

 0
 0
 0

 0
 0
 0

 0
 0
 0

 0
 0
 0

 0
 0
 0

 0
 0
 0

 0
 0
 0

 0
 0
 0

 0
 0
 0

 2
 0
 2
 1 0 1 1 0 0 0 0 0 FLANNIGAN, Demonte HARRIS, Jon Team Totals 5 200
 FG % 1st Half:
 12-29
 41.4%
 2nd half:
 13-26
 50.0%
 Game:
 25-55
 45.5%

 3FG % 1st Half:
 5-10
 50.0%
 2nd half:
 2-7
 28.6%
 Game:
 7-17
 41.2%

 FT % 1st Half:
 2-3
 66.7%
 2nd half:
 10-11
 90.9%
 Game:
 12-14
 85.7%
 Deadball Rebounds Officials: Charles Russell, Greg Langsdorf, Alfred Smith Technical fouls: Valparaiso-None. Cleveland State-None Attendance: 2331 Score by pr Valparaiso Cleveland

Last FG - VALPO 2nd-01:14, CS Laroest lead - VALPO by 5 1st-1						ne tied -	1 time. red - 1 time		
Cleveland State	31	38	69	CSU	26	15	8	6	11
Valparaiso	20	30	50	Points VAI PO	Paint 12	T/O	Chance	Break	Bench 22
Score by periods	1st	2nd	Total		In	Off	2nd	Fast	



Contact: AARON LEAVITT Aaron.Leavitt@valpo.edu

Office: 219.464.6953 Cell: 219.476.6680 www.valpoathletics.com Valpo Sports Media Relations Athletics-Recreation Center 1009 Union Street Valparaiso IN 46383

Game #23 Wednesday, Jan. 29, 2014 Valpo 75, Green Bay 60

Official Basketball Box Score -- Game Totals -- Fin al Statistics Green Bay vs Valparaiso 01/29/14 7:05 p.m. at Valparaiso, Ind. (ARC) Green Bay 60 • 17-4 (7-1)
 ##
 Player

 04
 FOUSE, Jordan

 15
 MAYS, Greg

 12
 LOVE, Carrington
 LOVE, Carrington SYKES, Keifer GARRETT, Vince BOTZ, Turner FULTON, Lamin HUMPHREY, Josh 32 FINDLAY, Tevin 45 LOWE, Kenneth Team Totals 3 1 4 23-60 3-11 11-21 13 15 28 20 10 200 60 13
 FG % 1st Half:
 10-29
 34.5%
 2nd half:
 13-31
 41.9%
 Game:
 23-60
 38.3%

 3FG % 1st Half:
 1-6
 16.7%
 2nd half:
 2-5
 40.0%
 Game:
 3-11
 27.3%

 FT % 1st Half:
 8-11
 72.7%
 2nd half:
 3-10
 30.0%
 Game:
 11-21
 52.4%
 Deadball Rebounds Valparaiso 75 • 13-10 (5-3) Player
 ADEKOYA, Jubril
 PETERS, Alec
 FERNANDEZ, Vashil
 DORITY, LaVonte
 WIII LLAMS, Lexus A TO Blk St Min 28 25 31 24 14 17 14 15 2 WILLIAMS, Lexus CARTER, Keith COLEMAN, Jordan CAPOBIANCO, Bobby GUEYE, Moussa YEO, Clay DAVIDSON, Nick CHADWICK, David 2 Team 4 1 27.46 4.10 17.26 9 29 75 14 19 7 4 200
 FG % 1st Half:
 17-24
 70.8%
 2nd half:
 10-22
 45.5%
 Game:
 27-46
 58.7%

 3FG % 1st Half:
 4-5
 80.0%
 2nd half:
 0-5
 0.0%
 Game:
 4-10
 40.0%

 FT % 1st Half:
 4-10
 40.0%
 2nd half:
 13-16
 81.3%
 Game:
 17-26
 65.4%
 Officials: Kevin Mathis, Glenn Mayborg, Jeb Hartness Technical fouls: Green Bay-None. Valparaiso-TEAM. Attendance: 3524 Score by periods
 1st
 2nd
 Total

 29
 31
 60

 42
 33
 75
 In Off 2nd Fast Paint T/O Chance Break Bench 28 19 12 8 20 38 12 7 2 19 Green Bay Last FG - GB 2nd-00:22, VALPO 2nd-02:22. Largest lead - GB by 2 1st-18:57, VALPO by 26 2nd-14:05 Score tied - 1 time. Lead changed - 1 time. Game #26 Sunday, Feb. 9, 2014 Valpo 63, Oakland 60 Official Basketball Box Score – Game Totals – Fin al Statistics Oakland vs Valparaiso 02/09/14 1:35 p.m. at Valparaiso, Ind. (ARC) Oakland 60 • 9-17 (4-7) 3-Ptr Total MCUNE, Tommie 42 PETROS, Corey 63 BADER, Travis 10 MONDY, Duke 20 FELDER, Kahlil WILLIAMS, Dante BAENZIGER, Mitch 13 BAENZIGER, MILLI 15 NEELY II, Lloyd Team Totals
 2nd half:
 14-27
 51.9%
 Game:
 22-55

 2nd half:
 6-12
 50.0%
 Game:
 8-22

 2nd half:
 3-7
 42.9%
 Game:
 8-17
 FG % 1st Half: 8-28 28.6% 3FG % 1st Half: 2-10 20.0% FT % 1st Half: 5-10 50.0% 40.0% 36.4% 47.1% Deadball Rebounds Valparaiso 63 • 15-11 (7-4) M Player 23 ADEKOYA, Jubril 25 PETFRO 2.DI PETERS, Alec FERNANDEZ, Vashil DORITY, LaVonte WILLIAMS, Lexus CARTER Keith COLEMAN, Jordan 05 CAPOBIANCO, Bobby GUEYE, Moussa 10 GUE1E, mouse. 11 YEO, Clay Team Totals
 FG % 1st Half:
 14-23
 60.9%
 2nd half:
 7-23
 30.4%
 Game:
 21-46
 45.7%

 3FG % 1st Half:
 2-9
 22.2%
 2nd half:
 5-16
 31.3%
 Game:
 7-25
 28.0%

 FT % 1st Half:
 3-5
 60.0%
 2nd half:
 11-14
 78.6%
 Game:
 14-19
 73.7%
 ials: Paul Szelc, Jason Baker, Pic Russell nnical fouls: Oakland-None. Valparaiso-CAPOBIANCO, Bobb ndance: 2448 ore by periods 1st 2nd Total In Off 2nd Fast Points Paint T/O Chance Break Bench OAK 24 16 5 4 9 VALPO 24 11 12 6 33 23 37 60 33 30 63

Last FG - OAK 2nd-00:41, VALPO 2nd-00:07. Largest lead - OAK by 2 2nd-04:00, VALPO by 14 1st-01:52

Score tied - 4 times. Lead changed - 4 times

Game #24 Saturday, Feb. 1, 2014 Valpo 70, UIC 46

Official Basketball Box Score -- Game Totals -- Fin al Statistics

			Total	3-Ptr			boun	ds							
##	Player		FG-FGA	FG-FGA	FT-FTA	Off	Def	Tot	PF	TP	Α	TO	Blk	Sti	Min
14	FERNANDEZ, Vashil	f	1-2	0-0	1-4	1	6	7	3	3	1	0	7	1	26
23	ADEKOYA, Jubril	f	2-6	1-3	0-0	0	2	2		5	1	1	0	0	22
25	PETERS, Alec	f	2-8	2-7	0-0	0	5	5	4	6	3	1	0	0	26
15	WILLIAMS, Lexus	g	3-6	1-4	2-2	1	3	4	1	9	2	3	1	0	26
4	DORITY, LaVonte	g	10-15	5-6	8-10	0	5	5	0	33	2	1	0	3	32
0	CARTER, Keith		0-1	0-0	0-0	0	3	3	3	0	0	2	0	0	16
10	GUEYE, Moussa		2-2	0-0	0-0	2	3	5	5	4	1	1	1	0	14
11	YEO, Clay		0-0	0-0	0-0	0	0	0	0	0	0	0	0	0	1
2	COLEMAN, Jordan		1-4	0-1	5-6	0	1	1	1	7	0	1	1	0	20
22	DAVIDSON, Nick		0-0	0-0	0-0	0	0	0	0	0	0	0	0	0	2
5	CAPOBIANCO, Bobby		1-4	1-2	0-0	1	3	4	2	3	3	0	0	0	15
	Team					1	3	4							
	Totals		22-48	10-23	16-22	6	34	40	23	70	13	10	10	4	200
	FG % 1et Holf: 11-27 40.7%	20	d half 11	.21 52	4% Ger		22.48		5 8%						Deadba
	FG % 1st Half: 11-27 40.7% FG % 1st Half: 5-13 38.5%		id half: 11 id half: 5	-21 52		ne: 2 ne: 2			5.8% 3.5%						
		21	d half: 5		0% Gar		10-23	- 4							
3	FG % 1st Half: 5-13 38.5% FT % 1st Half: 9-14 64.3%	21	d half: 5	10 50.	0% Gar	ne: 1	10-23	- 4	3.5%						leboun
3	FG % 1st Half: 5-13 38.5%	21	id half: 5 id half: 7	-10 50. -8 87	0% Gar	ne: ne:	10-23	47	3.5%						leboun
3 UK	FG % 1st Half: 5-13 38.5% FT % 1st Half: 9-14 64.3% C 46 • 5-18, 0-9	21	id half: 5 id half: 7 Total	-10 50. '-8 87: 3-Ptr	0% Gar 5% Gar	ne: ne: Rel	10-23 16-22 boun	4 7 ds	3.5% 2.7%					F	leboun: 3
3 UK	FG %, 1st Half: 5-13 38.5%, FT %, 1st Half: 9-14 64.3% C 46 • 5-18, 0-9 Player	2r 2r	d half: 5 d half: 7 Total FG-FGA	-10 50. -8 87. 3-Ptr FG-FGA	0% Gai 5% Gai	ne: ne: Rel Off	10-23 16-22 boun Def	4 7 ds Tot	3.5% 2.7%	TP	A	то		F	Min
3 UK ##	IFG % 1st Half: 5-13 38.5% FT % 1st Half: 9-14 64.3% C 46 • 5-18, 0-9 Player BIRT, Pat	2r 2r	d half: 5 d half: 7 Total FG-FGA 0-1	-10 50. -8 87. 3-Ptr FG-FGA 0-0	0% Gar 5% Gar FT-FTA 2-2	ne: Rel Off	10-23 16-22 boun Def 2	4 7 ds <u>Tot</u> 2	3.5% 2.7%	2	1	1	0	F Stl	Min 16
3 UK ##	IFG % 1st Half: 5-13 38.5% FT % 1st Half: 9-14 64.3% C 46 • 5-18, 0-9 Player BIRT, Pat WIEGAND, Jake	2r 2r f	Total FG-FGA 0-1 2-8	-10 50. -8 87: 3-Ptr FG-FGA 0-0 0-1	0% Gar 5% Gar FT-FTA 2-2 4-4	ne: Rel Off 0 4	10-23 16-22 boun Def 2 4	4 7 ds <u>Tot</u> 2 8	3.5% 2.7% PF 1 4	2	1	1	0	F Sti 0	Min 16 31
3 UK ## 11 40 15	IFG % 1st Half: 5-13 38.5% FT % 1st Half: 9-14 64.3% C 46 • 5-18, 0-9 Player BIRT, Pat WIEGAND, Jake HARKS, Jordan	2r 2r f f c	total FG-FGA 0-1 2-8 2-8	-10 50. -8 87: FG-FGA 0-0 0-1 0-0	FT-FTA 2-2 4-4 2-4	ne: Rel Off 0 4 3	10-23 16-22 boun Def 2 4 2	4 7 ds <u>Tot</u> 2 8 5	3.5% 2.7% PF 1 4 2	2 8 6	1 0 1	1 1 2	0	F Stl 0 1	Min 16 31 26
3 UK ## 11 40 15	FG % 1st Halt: 5-13 38.5% FT % 1st Halt: 9-14 64.3% C 46 • 5-18, 0-9 Player BIRT, Pat WIEGAND, Jake HARKS, Jordan BROWN, Marc	2r 2r f f c g	t half: 5 d half: 7 Total FG-FGA 0-1 2-8 2-8 2-7	-10 50. -8 87: FG-FGA 0-0 0-1 0-0 1-2	FT-FTA 2-2 4-4 2-4 3-5	me: me: Off 0 4 3 2	10-23 16-22 boun Def 2 4 2 1	4 7 ds Tot 2 8 5 3	3.5% 2.7% PF 1 4 2 2	2 8 6 8	1 0 1 3	1 1 2 1	0 0 0 0	F Stl 0 1 0	Min 16 31 26 26
3 UK 11 40 15 10	FC % 1at Half: 5-13 38.5% FT % 1at Half: 9-14 64.3% C 46 • 5-18, 0-9 Player BIRT, Pat WIEGAND, Jake HARKS, Jordan BROWN, Marc BARLOW, Kelsey	2r 2r f f c	d half: 5 d half: 7 Total FG-FGA 0-1 2-8 2-8 2-7 3-12	-10 50, -8 87, FG-FGA 0-0 0-1 0-0 1-2 0-5	FT-FTA 2-2 4-4 2-4 3-5 2-6	me: me: Off 0 4 3 2 1	10-23 16-22 boun Def 2 4 2 1 3	4 7 ds Tot 2 8 5 3 4	3.5% 2.7% PF 1 4 2 2 4	2 8 6 8	1 0 1 3 5	1 1 2 1	000000000000000000000000000000000000000	5ti 0 1 0 2	Min 16 31 26 26 37
3 UN 11 40 15 10 45 1	FIG %1 at Half: 5-13 38.5% FT % 1st Half: 9-14 64.3% C4 6 • 5-18, 0-9 Player BIRT, Pat WIEGAND, Jake HARKS, Jordan BARUW, Kelsey WHITE, Marcus BARUW, Kelsey	2r 2r f f c g	d half: 5 d half: 7 FG-FGA 0-1 2-8 2-8 2-7 3-12 0-0	-10 50, -8 87, FG-FGA 0-0 0-1 0-0 1-2 0-5 0-0	7% Gai 5% Gai 2-2 4-4 2-4 3-5 2-6 0-0	me: me: Off 0 4 3 2 1 0	10-23 16-22 boun Def 2 4 2 1 3 0	4 7 ds Tot 2 8 5 3 4 0	3.5% 2.7% PF 1 4 2 2 4 0	2 8 6 8 8 0	1 0 1 3 5 0	1 1 2 1 1 0	000000000000000000000000000000000000000	5tl 0 1 0 2 0	Min 16 31 26 26 37 2
3	#F0 %1 at Half: 5-13 38.5% FT %1 thalf: 9-14 64.3% C46 • 5-18, 0-9 9 Player BIRT, Pat WIEGAND, Jake HARKS, Jordan BROWN, Marc BARLOW, Kelsey WHITE, Marcus SNIDER, Gabe	2r 2r f f c g	d half: 5 d half: 7 Total FG-FGA 0-1 2-8 2-8 2-7 3-12 0-0 2-6	-10 50. -8 87. -8 87. FG-FGA 0-0 0-1 0-0 1-2 0-5 0-0 1-3	0% Gai 5% Gai 2-2 4-4 2-4 3-5 2-6 0-0 0-0	Rel Off 0 4 3 2 1 0 1	10-23 16-22 boun Def 2 4 2 1 3 0 1	4 7 ds <u>Tot</u> 2 8 5 3 4 0 2	3.5% 2.7% PF 1 4 2 2 4 0 2	2 6 8 8 0 5	1 0 1 3 5 0 0	1 2 1 1 0 0	000000000000000000000000000000000000000	5ti 0 1 0 2 0 0	Min 16 31 26 26 37 2 20
3 UN 11 40 15 10 45 1	PFO% to Halt 5-13 38.5% FT% to Halt 5-14 64.3% 2 46 • 5-18, 0-9 Player BIRT, Pat BIRT, Pat BIRT, Pat BIRT, Pat BROWN, Marc BARLOW, Kelsey WHTE, Marcus SNIDER, Gabe PARKER, Jay	2r 2r f f c g	d half: 5 d half: 7 Total FG-FGA 0-1 2-8 2-8 2-7 3-12 0-0 2-6 0-3	-10 50. -8 87. -8 87. FG-FGA 0-0 0-1 0-0 1-2 0-5 0-0 1-3 0-0	0% Gai 5% Gai 2-2 4-4 2-4 3-5 2-6 0-0 0-0 0-0 0-0	me: Rel Off 0 4 3 2 1 0 1 0	10-23 16-22 boun Def 2 4 2 1 3 0 1 2	4 7 ds Tot 2 8 5 3 4 0 2 2	3.5% 2.7% PF 1 4 2 2 4 0 2 1	2 8 6 8 0 5 0	1 0 1 3 5 0 0 1	1 1 2 1 1 0 0 1	0 0 0 0 0 0 0	5ti 0 0 1 0 2 0 0 0	Min 16 31 26 26 37 2 20 8
3 UI 11 40 15 10 45 1 2	PC% transf 5-13 38.5% PC% transf 5-14 64.3% C46+5-18, 0-9 Player BIRT, Pat WIEGAND, Jake HARKS, Jordan BROWN, Marc BRALOW, Kelsey WHITE, Marcus SNIDER, Gabe PARKER, Jay LAUER, HansChristian	2r 2r f f c g	d half: 5 d half: 7 Total FG-FGA 0-1 2-8 2-8 2-7 3-12 0-0 2-6 0-3 0-0	-10 50. -8 87. -8 87. -8 87. -8 87. -8 87. -8 87. -8 87. -0 0.0 -1 0.0 -0 -0 -1 -2 -5 0.0 1-3 0-0 0-0 0-0 0-0 -1 -3 0-0 0-0 0-0 0-0 -1 -3 0-0 0-0 0-0 -1 -3 0-0 0-0 0-0 -1 -3 0-0 0-0 -1 -3 0-0 0-0 -1 -3 0-0 0-1 -5 -5 -5 -	5% Gai 5% Gai FT-FTA 2-2 4-4 2-4 3-5 2-6 0-0 0-0 0-0 0-0 0-0 0-0	me: Rel Off 0 4 3 2 1 0 1 0 0 0 0 1 0 0 0 0 0 0 0 0 0 0 0 0 0	10-23 16-22 boun Def 2 4 2 1 3 0 1 2 0 1 2 0	4 7 ds Tot 2 8 5 3 4 0 2 2 0	3.5% 2.7% PF 1 4 2 2 4 0 2 1 0	2 8 8 8 0 5 0	1 0 1 3 5 0 0 1 0	1 2 1 1 0 0 1 0	000000000000000000000000000000000000000	5ti 0 1 0 2 0 0 0 0 0	Min 16 31 26 26 37 2 20 8 1
3 UI 11 40 15 10 45 1 2 23	PFO% to Halt 5-13 38.5% FT% to Halt 5-14 64.3% 2 46 • 5-18, 0-9 Player BIRT, Pat BIRT, Pat BIRT, Pat BIRT, Pat BROWN, Marc BARLOW, Kelsey WHTE, Marcus SNIDER, Gabe PARKER, Jay	2r 2r f f c g	d half: 5 d half: 7 Total FG-FGA 0-1 2-8 2-8 2-7 3-12 0-0 2-6 0-3	-10 50. -8 87. -8 87. FG-FGA 0-0 0-1 0-0 1-2 0-5 0-0 1-3 0-0	0% Gai 5% Gai 2-2 4-4 2-4 3-5 2-6 0-0 0-0 0-0 0-0	me: Rel Off 0 4 3 2 1 0 1 0	10-23 16-22 boun Def 2 4 2 1 3 0 1 2	4 7 ds Tot 2 8 5 3 4 0 2 2	2.7% 2.7% 1 4 2 2 4 0 2 1 0 2	2 8 6 8 0 5 0	1 0 1 3 5 0 0 1	1 1 2 1 1 0 0 1	0 0 0 0 0 0 0	5ti 0 0 1 0 2 0 0 0	Min 16 31 26 26 37 2 20 8

 34
 McGUIRE, Markese
 1-6
 1-2
 0-1
 1
 0
 1
 1
 3
 0
 0
 1
 13

 44
 SIMONTON, Will
 0-1
 0-0
 0-0
 0
 1
 1
 0
 1
 1
 0
 1
 1
 0
 1
 1
 0
 1
 1
 0
 1
 1
 0
 1
 1
 0
 1
 1
 0
 1
 1
 0
 0
 1
 1
 0
 1
 1
 0
 0
 1
 1
 0
 0
 1
 1
 0
 0
 1
 1
 0
 0
 1
 1
 0
 0
 1
 0
 0
 1
 0
 0
 1
 0
 0
 1
 0
 0
 1
 0
 1
 0
 0
 1
 0
 0
 1
 0
 1
 0
 1
 0
 0
 1
 0
 1
 0
 1
 1</t FG % 1st Half: 8-27 29.6% 2nd half: 7-29 24.1% Game: 15-56 26.8% 3FG % 1st Half: 1-4 25.0% 2nd half: 2-9 22.2% Game: 3-13 23.1% FT % 1st Half: 6-13 46.2% 2nd half: 7-9 77.8% Game: 13-22 59.1%

Officials: William Jacobson, Bill Neketis, Jeff Spedoske Technical fouls: Valparaiso-None. UIC-None. Attendance: 3197

Score by periods 36 34 70 23 23 46 Valparaiso UIC Last FG - VALPO 2nd-01:28, UIC 2nd-07:59. Largest lead - VALPO by 24 2nd-01:28. UIC by 1 1st-10:54.

Game #27

Saturday, Feb. 15, 2014 Valpo 77, Milwaukee 62

Official Basketball Box Score – Game Totals – Fin al Stal Valparaiso vs Milwaukee 02/15/14 7 p.m. at Milwaukee, Wis. (U.S. Cellular A rena)

	8		Total	3-Ptr			boun								
##	Player			FG-FGA		Off		Tot	PF	TP			Blk	Stl	Min
14	FERNANDEZ, Vashil	f	2-2	0-0	0-0	0	4	4	5	4	0	1	1	0	16
23	ADEKOYA, Jubril	f	3-6	0-1	2-4	0	2	2	3	8	2	1	0	0	27
25	PETERS, Alec	f	3-4	0-1	2-2	1	3	4	4	8	0	2	1	2	28
04	DORITY, LaVonte	g	6-13	0-2	7-9	1	3	4	1	19	2	1	0	1	32
15	WILLIAMS, Lexus	g	1-6	1-4	6-6	0	1	1	2	9	2	1	0	2	25
00	CARTER, Keith		2-5	2-5	2-2	0	1	1	0	8	2	1	0	1	16
02	COLEMAN, Jordan		5-5	1-1	3-4	3	8	11	1	14	1	1	0	0	25
05	CAPOBIANCO, Bobby		1-3	0-1	0-0	0	2	2	5	2	1	2	0	0	11
10	GUEYE, Moussa		1-3	0-0	0-0	2	3	5	5	2	0	4	4	0	12
11	YEO, Clay		1-2	1-1	0-0				0	3	0	0	0	0	8
	Team	_				2	1	3		_		1		-	
	Totals		25-49	5-16	22-27	9	31	40	26	77	10	15	6	6	200
F0% Strikt 227 44.5% 2nd but 152.2 96.1% Game 54.9 51.0% Deadadl P6% Strikt 24.17% 2nd but 40.20% Same 54.9 51.0% Deadadl P6% Strikt 24.17% 2nd but 40.20% Same 54.9 51.0% Deadadl P7% Strikt 57 71.4% 2nd but 47.20 85.0% Game 22.27 81.5% 3 Milwaukee 62 • 16-10, 6-6 HL Total 3-Ptr Rebounds 3															
			Total	3-Ptr		Rel	boun	ds							
	Plaver		FG-FGA	FG-FGA	FT-FTA	Off	Def	Tot	PF	TP	Α	то	Blk	Sti	Min
03	KELM, Kyle	f	8-13	0-3	8-10	1	2	3	3	24	1	2	0	1	29
31	TIBY, Matt	f	2-4	0-1	10-14	3	5	8	3	14	2	3	1	2	31
34	ARIANS, Austin	f	3-14	1-12	1-1	1	3	4	3	8	1	1	0	0	38
10	NIANG, Thierno	g	3-7	0-3	0-0	0	1	1	5	6	0	1	0	0	22
25	MCWHORTER Steve	g	1-12	0-4	1-2	4	2	6	2	3	2	3	1	1	40
04	MOORE, Malcolm	~	1-5	1-2	0-2	3	1	4	2	3	0	1	1	1	11
05	WICHMANN, Cody		0-1	0-1	0-0	1	0	1	0	0	0	0	0	0	7
20	ROELKE, Mitch		1-2	1-2	0-0	1	0	1	2	3	1	0	0	0	14
23	PANOSKE, J.J.		0-1	0-0	0-0	0	2	2	0	0	0	0	0	0	2
30	LYLE, JeVon		0-0	0-0	0-0	0	0	0	1	0	0	0	0	0	1
33	GUSTAVSON, Quinton		0-1	0-1	1-2	0	1	1	2	1	0	0	0	1	5
	Team					2	0	2							
	Totals		19-60	3-29	21-31	16	17	33	23	62	7	11	3	6	200
	FG % 1st Half: 7-29 24.1% FG % 1st Half: 2-15 13.3% FT % 1st Half: 10-14 71.4%	2r			1% Gar	ne: ne: ne: 2	3-29	1	1.7% 0.3% 7.7%						Deadba teboun 4
Fect Atte /AL /AL /AL	ials: Brad Gaston, Archibald Whale nrical fouls: Valparaiso-None. Milw ndance: 8815 PO #14 Vashil Fernandez fouled or PO #10 Moussa Gueye fouled out PO #05 Bobby Capobianco fouled M #10 Thierno Niang fouled out with	tuki tw vith	ee-None. ith 10:54 re 9:32 rema with 9:05 re	emaining ining emaining											
Sco	re by periods 1:		2nd T	otal					In	of	f	2nd	Fa	et i	
	paraiso 3			77			Point		Paint	T/C		Chanc	e Bro	ak	Bench
	vaukee 2			52			VALF		38 24	8 11		10 11	4		29 7
		- 1					OWN		24	11		- 0		·	
	FG - VALPO 2nd-00:43. UWM 2nd-00:2									ore tie					

Game #25 Friday, Feb. 7, 2014 Detroit 59, Valpo 57

Official Basketball Box Score -- Game Totals -- Fin al Statistics Detroit vs Valparaiso 02/07/14 8:00 p.m. at Valparaiso, Ind. (ARC) Detroit 59 • 11-14 (4-6) Total 2 Dte

			Total	3-Ptr			boun	ds							
88	Player		FG-FGA	FG-FGA	FT-FTA	Off	Def	Tot	PF	TP	Α	то	Blk	Stl	Min
02	HOWARD JR., Juwan	f	8-20	3-6	0-0	1	2	3	3	19	2	2	0	0	36
33	BRUINSMA, Evan	f	4-8	4-6	0-0	2	8	10	3	12	2	9	1	0	37
15	NJOKU, Ugochukwu	с	0-1	0-0	0-0	0	0	0	2	0	1	0	1	0	18
05	GRANT, Matthew	g	1-4	1-3	2-4	0	2	2	2	5	0	2	0	1	23
11	WILLIAMS, Jarod	ġ	2-6	0-1	1-2	1	4	5	1	5	2	1	0	0	23
01	WILSON, Anton		1-3	1-2	0-0	0	2	2	1	3	1	2	0	0	21
04	ONWENU, Patrick		0-4	0-1	7-10	4	3	7	3	7	1	2	4	0	19
21	LIPPERT, Jermaine		0-0	0-0	0-0	0	1	1	4	0	1	0	0	0	4
23	BRUNDIDGE, Carlton		3-4	1-1	1-3	1	1	2	5	8	2	1	0	5	19
	Team					4	1	5							
	Totals		19-50	10-20	11-19	13	24	37	24	59	12	19	6	6	200
3	FG % 1st Half: 10-20 50.0% FG % 1st Half: 3-8 37.5% FT % 1st Half: 6-10 60.0% paraiso 57 • 14-11 (6-4)	2r	nd half: 7- nd half: 5	-30 30.) -12 58.: i-9 55.)	3% Ga	me: me:	19-50 10-20 11-19	5	8.0% 0.0% 7.9%						eadball ebounds 4,1
			Total	3-Ptr			boun								
88	Player				FT-FTA			Tot		TP	A		Blk	Stl	Min
23	ADEKOYA, Jubril	f	2-6	0-2	1-2	0	4	4	3	5	1	2	0	1	21
25	PETERS, Alec	f	7-12	1-4	1-2	0	4	4	2	16	1	0	1	0	33
14	FERNANDEZ, Vashil	С	1-2	0-0	4-5	1	2	3	4	6	0	2	0	0	17
04	DORITY, LaVonte	g	4-12	2-5	3-5	1	3	4	2	13	4	3	0	0	38
15	WILLIAMS, Lexus	g	3-7	1-3	1-2	0	0	0	5	8	3	2	0	1	25
00	CARTER, Keith		0-2	0-1	0-2	0	0	0	0	0	1	3	0	2	15
02	COLEMAN, Jordan		0-3	0-1	0-0	0	2	2	0	0	0	1	0	0	10
05	CAPOBIANCO, Bobby		2-3	1-2	0-0	1	2	3	2	5	0	0	1	2	18 23
10	GUEYE, Moussa Team		0-0	0-0	4-5	1	5	4	3	4	1	2	4	-1	23
_	Totals		19-47	5-18	14-23	8	22	30	21	57	11	15	6	7	200
3	FG % 1st Half: 10-22 45.5% FG % 1st Half: 2-8 25.0% FT % 1st Half: 6-12 50.0%	2r	nd half: 9 nd half: 3	-25 36) -10 30) -11 72.	D% Ga D% Ga	me: me:	19-47 5-18 14-23	4	0.4% 7.8% 0.9%	57		15	U		200 eadball ebounds 4
Tecl	tials: Bert Smith, Kipp Kissinger, N Inical fouls: Detroit-None. Valpara Indance: 3661														
Sco		lst		otal					In	0		2nd	Fa		
Det		29		59			Point		Paint 14	T/ 9		Chano 13	e Bri		Bench 18
Val	paraiso	28	29	57			VALE		20	19		4	1		9
	FG - DETROIT 2nd-00:06, VALPO 2n est lead - DETROIT by 5 2nd-15:20, V			:32.						core tie ad cha			imes.		
			G	an	ne i	#2	28	5							
	Thu	r	sda	v.	Fel	h.	2	0	2	20)1	4			

Thursday, Feb. 20, 2014 Green Bay 67, Valpo 53

Official Basketball Box Score -- Game Totals -- Fin al Statistics Valparaiso vs Green Bay 2/20/14 7:00 PM at Green Bay, Wis. (Resch Center)

Valparaiso 53 • 16-12, 8-5 HL

Deadball Rebounds

In Off 2nd Fast Points Paint T/O Chance Break Bench VALPO 22 8 7 8 14 UIC 10 9 5 0 14

Score tied - 3 times. Lead changed - 2 times

10 12,00112														
		Total	3-Ptr			boun								
# Player				FT-FTA		Def			TP			Blk	Sti	Min
14 FERNANDEZ, Vashil	f	0-1	0-0	0-0	0	4	4	4	0	0	1	2	1	18
23 ADEKOYA, Jubril	f	4-6	1-2	2-2	1	2	3	4	11	0	1	0	2	25
25 PETERS, Alec	f	5-7	1-1	0-1	1	4	5	0	11	2	1	0	0	33
04 DORITY, LaVonte	g	3-13	3-5	0-0	0	1	1	1	9	2	2	0	0	25
15 WILLIAMS, Lexus	g	2-8	1-3	0-0	0	2	2	2	5	0	2	0	2	25
00 CARTER, Keith		1-6	0-2	0-0	0	1	1	1	2	3	2	0	0	14
02 COLEMAN, Jordan		3-8	0-1	2-2	3	0	3	3	8	0	1	0	0	18
05 CAPOBIANCO, Bobby		1-4	0-2	0-1	2	3	5	0	2	0	1	0	0	18
10 GUEYE, Moussa		2-4	0-0	1-1	2	3	5	3	5	1	2	5	0	20
11 YEO, Clay		0-1	0-1	0-0	0	1	1	0	0	0	1	0	0	4
Team					3	0	3							
Totals		21-58	6-17	5-7	12	21	33	18	53	8	14	7	5	200
					· .		1							
FG % 1st Half: 11-30 36.7% 3FG % 1st Half: 3-9 33.3%		d half: 10 d half: 3	-28 35. -8 37.		ne: 2	21-58 6-17		6.2% 5.3%						Deadball
FT % 1st Half: 2-3 66 7%			4 75			5-7		1.4%						0
Green Bay 67 • 22-5, 12-2 HL														
		Total	3-Ptr		Rel	boun	ds							
# Player		EG-EGA	EG-EGA	FT-FTA	Off	Def	Tot	PF	TP	Α	то	Blk	Stil	Min
04 FOUSE, Jordan	f	4-7	0-0	4-6	2	8	10	3	12	2	2	1	0	31
15 MAYS, Greg	f	2-3	0-0	0.0	0	4	4	1	4	0	2	0	ŏ	20
21 BROWN, Alec	c	4-12	2-3	4-4	3	2	5	2	14	1	1	8	0	33
12 LOVE. Carrington	g	2-7	0-4	1-1	1	3	4	2	5	5	1	0	3	36
24 SYKES. Keifer	g	4-13	0-4	11-12	1	2	3	0	19	4	2	0	2	39
02 BOTZ, Turner	g	0-0	0-0	0-0	0	0	0	0	0	0	0	0	0	0+
05 FULTON, Lamin		0-0	0-0	0-0	0	0	0	0	0	0	0	0	0	1
32 FINDLAY, Tevin		0-0	0-0	0-0	0	1	1	0	0	0	1	0	0	3
34 MCKINNIE, Alfonzo		3-6	1-3	2-2	1	1	2	0	9	0	0	3	1	16
		2-3	0-0	0-0	0	4	4	4	4	2	1	0	1	21
		2-3	0-0	0-0	2	2	4	4	4	2		U	-4	21
Team Totals		21-51	3-11	22-25	10	27	37	12	67	14	10	12	7	200
Totais		21-01	3-11	22-25	10	21	3/	12	0/	14	10	12	1	200
FG % 1st Half: 12-29 41.4%	2r		-22 40.		ne: 2	21-51		1.2%						Deadball
3FG % 1st Half: 1-6 16.7%			-5 40.		ne:			7.3%					F	ebounds
FT % 1st Half: 5-6 83.3%	2r	d half: 17	-19 89.	5% Gar	ne: 1	22-25	8	B.0%						2
Officials: Jamie Luckie, Kyle Ingram.	Peter	Juzenas												
Technical fouls: Valparaiso-None. Gr														
Attendance: 3564														
Score by periods	1st 27		otal 53			Point		In Paint	O TA		2nd Thano	Fa Bra		Rench
Valparaiso						VALF		26	14		18	0 01		17
Green Bay	30	37 (67			GB		28	9		11			13
Last FG - VALPO 2nd-01:43, GB 2nd-02:1	0.9								ore tie					
Largest lead - VALPO by 1 1st-07:55, GB		2nd-00:29							ad cha			ies.		
								-						

2013-14 Valparaiso Men's Basketball Valparaiso Combined Team Statistics (as of Feb 21, 2014) All games

	RECOR				-	/ERAL	_L		IOME			WAY			NEU		L	_				
	ALL GA					16-12			10-4			5-8				-0						
	CONFE	-		_		8-5			4-2			4-3			-	-0						
	NON-C	ONFE	RENC	E		8-7			6-2			1-5			1	-0						
					Total		3-Poi	nt	F-Thro	w		Rebou	unds									
##	Player	gp-gs	min	avg	fg-fga	fg%	3fg-fga	3fg%	ft-fta	ft%	off	def	tot	avg	pf	dq	а	to	blk	stl	pts	avg
04	DORITY, LaVonte	28-28	852	30.4	143-308	.464	59-133	.444	122-144	.847	14	58	72	2.6	47	0	69	59	2	18	467	16.7
25	PETERS, Alec	28-28	801	28.6	117-253	.462	44-120	.367	52-68	.765	28	107	135	4.8	61	0	43	57	5	22	330	11.8
02	COLEMAN, Jordan	26-9	581	22.3	67-157	.427	11-47	.234	84-105	.800	32	66	98	3.8	49	1	32	32	14	11	229	8.8
15	WILLIAMS, Lexus	28-19	683	24.4	64-160	.400	25-72	.347	48-60	.800	10	53	63	2.3	60	2	71	49	3	31	201	7.2
05	CAPOBIANCO, Bobby	28-5	490	17.5	58-116	.500	17-43	.395	45-64	.703	31	81	112	4.0	61	4	31	38	10	13	178	6.4
23	ADEKOYA, Jubril	28-19	545	19.5	63-113	.558	5-24	.208	44-70	.629	18	82	100	3.6	61	1	31	34	2	15	175	6.3
00	CARTER, Keith	16-3	278	17.4	30-70	.429	14-35	.400	19-28	.679	2	28	30	1.9	32	1	28	30	2	16	93	5.8
10	GUEYE, Moussa	28-15	463	16.5	47-82	.573	0-0	.000	38-49	.776	57	92	149	5.3	99	7	12	64	60	14	132	4.7
11	YEO, Clay	23-1	306	13.3	35-83	.422	18-40	.450	11-14	.786	9	29	38	1.7	31	0	27	19	3	7	99	4.3
14	FERNANDEZ, Vashil	28-13	527	18.8	40-70	.571	0-0	.000	34-70	.486	40	102	142	5.1	84	6	6	31	48	7	114	4.1
32	CHADWICK, David	12-0	84	7.0	15-29	.517	4-10	.400	1-4	.250	5	8	13	1.1	1	0	5	4	2	2	35	2.9
22	DAVIDSON, Nick	12-0	65	5.4	7-15	.467	2-5	.400	6-6	1.000	2	6	8	0.7	1	0	9	3	0	3	22	1.8
	Team										46	51	97		1			5				
	Total	28	5675		686-1456	.471	199-529	.376	504-682	.739	294	763	1057	37.8	588	22	364	425	151	159	2075	74.1
	Opponents	28	5675		627-1610	.389	171-521	.328	467-679	.688	323	565	888	31.7	562	-	358	299	111	205	1892	67.6
ΤЕ	AM STATISTICS		VAL	PO	OP	P			Date	0	ppone	ent							Scor	e		Att.
	ORING		20	075	189				11/08/13		URRA		ATE				W		77-7			277
P	pints per game		7	'4.1	67	.6			11/10/13		ORTH						W		113-5			844
	coring margin			-6.5		-			11/13/13	at	Illinoi	S					L		52-6	4	13	504
	LD GOALS-ATT		686-14		627-161	-			11/17/13		Ohio						L		72-7	-	-	6144
	eld goal pct			471	.38				11/20/13		Evan						L		92-10			018
	OINT FG-ATT		199-		171-52				11/23/13		MES	MAD	ISON				W		81-4	-		453
	point FG pct pt FG made per game			376 7.1	.32 6				11/26/13	-	CF FRCF	-					W		85-7 08-1	-		381 574

Field goal pct	.471	.389	11	1/20/13	at Evansville	L	92-100	4018
3 POINT FG-ATT	199-529	171-521	11	1/23/13	JAMES MADISON	W	81-49	2453
3-point FG pct	.376	.328	11	1/26/13	UCF	W	85-70	2381
3-pt FG made per game	7.1	6.1	11	1/29/13	MERCER	Lo3	108-117	2574
FREE THROWS-ATT	504-682	467-679	11	1/30/13	CINCINNATI CHRISTIAN	W	94-58	1965
Free throw pct	.739	.688	12	2/4/13	at Ball State	W	69-50	2953
F-Throws made per game	18.0	16.7	12	2/07/13	SAINT LOUIS	L	65-67	3564
REBOUNDS	1057	888	12	2/14/13	LOYOLA MARYMOUNT	W	80-73	2548
Rebounds per game	37.8	31.7	12	2/21/13	vs Southeastern	W	89-46	364
Rebounding margin	+6.0	-	12	2/22/13	at UCF	L	62-90	4345
ASSISTS	364	358	12	2/29/13	at ETSU	L	62-73	2462
Assists per game	13.0	12.8	* 01	1/02/14	UIC	W	87-72	2775
TURNOVERS	425	299	* 01	1/04/14	at Oakland	L	70-75	2709
Turnovers per game	15.2	10.7	* 01	1/10/14	WRIGHT STATE	L	45-62	4117
Turnover margin	-4.5	-	* 01	1/15/14	at Detroit	W	78-70	1602
Assist/turnover ratio	0.9	1.2	* 01	1/18/14	MILWAUKEE	W	75-62	3281
STEALS	159	205	* 01	1/23/14	at Youngstown State	W	74-71	1938
Steals per game	5.7	7.3	* 1/	/25/14	at Cleveland State	L	50-69	2331
BLOCKS	151	111	* 01	1/29/14	GREEN BAY	W	75-60	3524
Blocks per game	5.4	4.0	* 2-	-1-14	at UIC	W	70-46	3197
ATTENDANCE	41412	54946	* 02	2/07/14	DETROIT	L	57-59	3661
Home games-Avg/Game	14-2958	13-4199	* 02	2/09/14	OAKLAND	W	63-60	2448
Neutral site-Avg/Game	-	1-364	* 02	2/15/14	at Milwaukee	W	77-62	5815
			* 2/	/20/14	at Green Bay	L	53-67	3564
Score by Periods 1st		2 OT3 Totals						
Valparaiso 934			* - Co	onference	game			
Onnononto 000		16 1000						

Opponents

903 950 13 10 16 1892

2013-14 Valparaiso Men's Basketball Valparaiso Combined Team Statistics (as of Feb 21, 2014) Conference games

RECORD:	OVERALL	HOME	AWAY	NEUTRAL
ALL GAMES	8-5	4-2	4-3	0-0
CONFERENCE	8-5	4-2	4-3	0-0
NON-CONFERENCE	0-0	0-0	0-0	0-0

					Total		3-Poi	nt	F-Thro	w		Rebou	nds									
##	Player	gp-gs	min	avg	fg-fga	fg%	3fg-fga	3fg%	ft-fta	ft%	off	def	tot	avg	pf	dq	а	to	blk	stl	pts	avg
04	DORITY, LaVonte	13-13	419	32.2	70-150	.467	30-60	.500	65-77	.844	5	25	30	2.3	22	0	30	24	1	7	235	18.1
25	PETERS, Alec	13-13	362	27.8	46-104	.442	11-47	.234	12-16	.750	11	44	55	4.2	26	0	14	23	4	6	115	8.8
15	WILLIAMS, Lexus	13-13	314	24.2	29-78	.372	14-36	.389	27-32	.844	4	19	23	1.8	27	1	35	24	1	12	99	7.6
02	COLEMAN, Jordan	12-3	231	19.3	25-53	.472	5-14	.357	27-33	.818	12	28	40	3.3	15	0	9	11	4	1	82	6.8
23	ADEKOYA, Jubril	13-10	295	22.7	27-56	.482	3-14	.214	25-38	.658	10	45	55	4.2	38	1	17	20	2	12	82	6.3
00	CARTER, Keith	13-0	218	16.8	23-53	.434	10-26	.385	18-26	.692	2	20	22	1.7	24	1	19	23	2	13	74	5.7
10	GUEYE, Moussa	13-0	200	15.4	21-37	.568	0-0	.000	16-24	.667	21	53	74	5.7	43	3	4	32	29	3	58	4.5
05	CAPOBIANCO, Bobby	13-0	192	14.8	13-36	.361	3-17	.176	21-29	.724	16	31	47	3.6	21	1	10	9	2	5	50	3.8
14	FERNANDEZ, Vashil	13-13	275	21.2	17-29	.586	0-0	.000	13-35	.371	14	50	64	4.9	45	4	4	15	31	5	47	3.6
11	YEO, Clay	9-0	74	8.2	10-23	.435	8-14	.571	0-0	.000	2	12	14	1.6	8	0	3	5	2	1	28	3.1
22	DAVIDSON, Nick	4-0	9	2.3	2-3	.667	0-0	.000	0-0	.000	1	0	1	0.3	0	0	0	0	0	0	4	1.0
32	CHADWICK, David	2-0	11	5.5	0-3	.000	0-3	.000	0-0	.000	0	0	0	0.0	0	0	0	3	0	0	0	0.0
	Team										20	18	38		1			2				
	Total	13	2600		283-625	.453	84-231	.364	224-310	.723	118	345	463	35.6	270	11	145	191	78	65	874	67.2
	Opponents	13	2600		279-720	.388	78-250	.312	199-291	.684	141	264	405	31.2	264	-	167	129	44	85	835	64.2

TEAM STATISTICS	VALPO	OPP		Date	Opponent		Score	Att.
SCORING	874	835	*	01/02/14	UIC	W	87-72	2775
Points per game	67.2	64.2	*	01/04/14	at Oakland	L	70-75	2709
Scoring margin	+3.0	-	*	01/10/14	WRIGHT STATE	L	45-62	4117
FIELD GOALS-ATT	283-625	279-720	*	01/15/14	at Detroit	W	78-70	1602
Field goal pct	.453	.388	*	01/18/14	MILWAUKEE	W	75-62	3281
3 POINT FG-ATT	84-231	78-250	*	01/23/14	at Youngstown State	W	74-71	1938
3-point FG pct	.364	.312	*	1/25/14	at Cleveland State	L	50-69	2331
3-pt FG made per game	6.5	6.0	*	01/29/14	GREEN BAY	W	75-60	3524
FREE THROWS-ATT	224-310	199-291	*	2-1-14	at UIC	W	70-46	3197
Free throw pct	.723	.684	*	02/07/14	DETROIT	L	57-59	3661
F-Throws made per game	17.2	15.3	*	02/09/14	OAKLAND	W	63-60	2448
REBOUNDS	463	405	*	02/15/14	at Milwaukee	W	77-62	5815
Rebounds per game	35.6	31.2	*	2/20/14	at Green Bay	L	53-67	3564
Rebounding margin	+4.5	-			-			
ASSISTS	145	167	*	- Conference	game			
Assists per game	11.2	12.8			-			
TURNOVERS	191	129						

Neutral site-Avg/Game			-
Score by Periods	1st	2nd	Totals
Valparaiso	415	459	874
Opponents	398	437	835

14.7

-4.8

0.8

65

5.0

78

6.0

19806

6-3301

9.9

-

1.3

85

6.5

44

3.4

0-0

21156

7-3022

Turnovers per game

Turnover margin Assist/turnover ratio

Steals per game BLOCKS

Blocks per game

Home games-Avg/Game

STEALS

2013-14 Valparaiso Men's Basketball Valparaiso Team Game-by-Game (as of Feb 21, 2014) All games

TEAM STATISTICS

				Total		3-Pointe	ers	Free thr	ows		Rebou	inds								
Opponent	Date	Score		fg-fga	pct	3fg-fga	pct	ft-fta	pct	off	def	tot	avg	pf	а	t/o	blk	stl	pts	avg
MURRAY STATE	11/08/13	77-74	W	24-55	.436	3-13	.231	26-38	.684	14	30	44	44.0	24	9	16	3	6	77	77.0
NORTH PARK	11/10/13	113-50	W	40-57	.702	12-18	.667	21-27	.778	6	33	39	41.5	14	23	10	10	12	113	95.0
at Illinois	11/13/13	52-64	L	17-52	.327	7-18	.389	11-20	.550	9	27	36	39.7	20	7	12	5	4	52	80.7
at Ohio	11/17/13	72-76	L	20-54	.370	6-21	.286	26-32	.813	16	27	43	40.5	24	8	19	4	5	72	78.5
at Evansville	11/20/13	92-100	L	35-57	.614	12-25	.480	10-15	.667	8	16	24	37.2	28	17	15	7	4	92	81.2
JAMES MADISON	11/23/13	81-49	W	29-50	.580	9-20	.450	14-16	.875	12	20	32	36.3	17	16	15	0	12	81	81.2
UCF	11/26/13	85-70	W	26-48	.542	6-20	.300	27-33	.818	10	24	34	36.0	21	17	9	6	5	85	81.7
MERCER	11/29/13	108-117	Lot	35-74	.473	9-29	.310	29-32	.906	11	31	42	36.8	29	19	20	0	6	108	85.0
CINCINNATI CHRISTIAN	11/30/13	94-58	W	31-48	.646	8-16	.500	24-33	.727	8	38	46	37.8	13	25	15	4	4	94	86.0
at Ball State	12/4/13	69-50	W	27-56	.482	5-16	.313	10-17	.588	13	31	44	38.4	21	13	16	5	6	69	84.3
SAINT LOUIS	12/07/13	65-67	L	22-58	.379	4-14	.286	17-25	.680	20	33	53	39.7	19	9	17	8	4	65	82.5
LOYOLA MARYMOUNT	12/14/13	80-73	W	21-55	.382	6-17	.353	32-41	.780	20	19	39	39.7	20	13	13	5	7	80	82.3
vs Southeastern	12/21/13	89-46	W	33-60	.550	15-24	.625	8-10	.800	7	37	44	40.0	21	23	16	8	12	89	82.8
at UCF	12/22/13	62-90	L	20-51	.392	9-28	.321	13-17	.765	6	23	29	39.2	24	10	17	2	2	62	81.4
at ETSU	12/29/13	62-73	L	23-56	.411	4-19	.211	12-16	.750	16	29	45	39.6	23	10	24	6	5	62	80.1
UIC	01/02/14	87-72	W	27-47	.574	10-18	.556	23-41	.561	8	24	32	39.1	18	14	11	5	6	87	80.5
at Oakland	01/04/14	70-75	L	24-48	.500	10-23	.435	12-18	.667	6	26	32	38.7	23	12	12	6	5	70	79.9
WRIGHT STATE	01/10/14	45-62	L	15-47	.319	3-11	.273	12-18	.667	10	25	35	38.5	21	10	14	7	4	45	77.9
at Detroit	01/15/14	78-70	W	19-39	.487	4-14	.286	36-44	.818	8	28	36	38.4	19	10	19	2	4	78	77.9
MILWAUKEE	01/18/14	75-62	W	23-53	.434	8-22	.364	21-25	.840	10	37	47	38.8	23	12	15	5	4	75	77.8
at Youngstown State	01/23/14	74-71	W	24-52	.462	4-13	.308	22-25	.880	12	23	35	38.6	25	7	14	2	6	74	77.6
at Cleveland State	1/25/14	50-69	L	16-45	.356	8-21	.381	10-15	.667	11	20	31	38.3	13	10	16	6	5	50	76.4
GREEN BAY	01/29/14	75-60	W	27-46	.587	4-10	.400	17-26	.654	9	29	38	38.3	19	14	19	7	4	75	76.3
at UIC	2-1-14	70-46	W	22-48	.458	10-23	.435	16-22	.727	6	34	40	38.3	23	13	10	10	4	70	76.0
DETROIT	02/07/14	57-59	L	19-47	.404	5-18	.278	14-23	.609	8	22	30	38.0	21	11	15	6	7	57	75.3
OAKLAND	02/09/14	63-60	W	21-46	.457	7-25	.280	14-19	.737	9	25	34	37.8	21	14	17	9	5	63	74.8
at Milwaukee	02/15/14	77-62	W	25-49	.510	5-16	.313	22-27	.815	9	31	40	37.9	26	10	15	6	6	77	74.9
at Green Bay	2/20/14	53-67	L	21-58	.362	6-17	.353	5-7	.714	12	21	33	37.8	18	8	14	7	5	53	74.1
Valparaiso		2075		686-1456	.471	199-529	.376	504-682	.739	294	763	1057	37.8	588	364	425	151	159	2075	74.1
Opponents		1892		627-1610	.389	171-521	.328	467-679	.688	323	565	888	31.7	562	358	299	111	205	1892	67.6

Games played: 28 Points/game: 74.1 FG Pct: 47.1 3FG Pct: 37.6 FT Pct: 73.9 Rebounds/game: 37.8 Assists/game: 13.0 Turnovers/game: 15.2 Assist/turnover ratio: 0.9 Steals/game: 5.7 Blocks/game: 5.4

2013-14 Valparaiso Men's Basketball Valparaiso Points-Rebounds-Assists (as of Feb 21, 2014) All games

				00	02	04	05	10	11	14
Opponent	Date	Score		CARTER,KEI	COLEMAN,JO	DORITY,LAV	CAPOBIANCO	GUEYE,MOUS	YEO,CLAY	FERNANDEZ
MURRAY STATE	11/08/13		W	DNP	16-8-1	9-2-1	9-4-1	4-6-0	5-3-3	14-7-0
NORTH PARK	11/10/13	113-50		DNP	14-4-3	21-1-1	12-4-2	9-4-0	15-2-5	2-8-1
at Illinois	11/13/13	52-64	L	DNP	15-8-2	12-2-2	6-3-1	0-2-0	3-4-0	2-5-0
at Ohio	11/17/13	72-76	L	DNP	11-7-1	20-2-3	5-4-1	7-5-1	7-2-0	4-5-0
at Evansville	11/20/13	92-100	L	DNP	12-3-1	17-3-3	9-1-1	6-4-0	6-0-1	0-1-0
JAMES MADISON	11/23/13		W	DNP	16-3-4	15-3-5	6-3-1	4-11-1	3-0-2	2-2-0
UCF	11/26/13		W	DNP	15-3-3	12-3-3	14-9-2	8-3-1	0-0-2	2-4-1
MERCER	11/29/13	108-117		DNP	0-1-0	31-5-6	23-10-2	6-6-0	3-2-1	2-4-1
CINCINNATI CHRISTIAN	11/30/13	94-58	W	DNP	DNP	2-4-3	8-1-4	10-4-0	11-2-5	11-12-0
at Ball State	12/4/13		W	DNP	9-7-1	16-4-1	0-3-1	4-3-2	9-6-1	2-4-0
	12/4/13	65-67		DNP	8-3-2				9-0-1	2-4-0
	12/07/13	00-07	L		0-3-2	21-4-1	14-8-0	6-13-2	0-0-0	0-5-0
LOYOLA MARYMOUNT	12/14/13		W	DNP	12-4-2	10-2-3	7-5-1	6-8-0	2-0-3	4-3-0
vs Southeastern	12/21/13	89-46	W	8-3-5	5-2-2	18-2-3	6-5-3	4-4-1	7-2-2	7-7-0
at UCF	12/22/13	62-90	L	6-3-4	9-2-1	14-2-2	7-5-1	0-0-0	0-1-1	5-1-0
at ETSU	12/29/13	62-73	L	5-2-0	5-3-0	14-3-2	2-0-0	0-2-0	DNP	10-14-0
UIC	01/02/14	87-72	W	19-2-0	13-6-3	14-3-6	7-5-0	2-3-0	DNP	4-3-0
at Oakland	01/04/14	70-75	L	10-5-1	12-2-3	20-1-5	0-2-1	3-11-0	DNP	0-5-0
WRIGHT STATE	01/10/14	45-62	L	5-1-2	10-4-2	6-1-2	0-1-0	7-7-0	0-0-0	6-7-0
at Detroit	01/15/14		W	0-3-0	DNP	20-1-0	10-3-0	2-6-0	5-2-0	8-5-1
MILWAUKEE	01/18/14	75-62	W	10-3-5	8-1-0	27-5-0	3-4-1	4-12-0	DNP	7-6-1
at Youngstown State	01/23/14	74-71	W	8-1-1	2-3-0	27-2-0	2-4-1	11-6-1	0-1-1	0-5-0
at Cleveland State	1/25/14	50-69	L	3-0-2	6-3-0	10-1-1	0-0-0	1-0-0	8-2-1	2-6-0
GREEN BAY	01/29/14		W	7-0-1	2-4-0	26-0-1	6-5-1	4-3-0	0-1-0	5-6-1
at UIC	2-1-14	70-46	W	0-3-0	7-1-0	33-5-2	3-4-3	4-5-1	0-0-0	3-7-1
DETROIT	02/07/14	57-59	L	0-0-1	0-2-0	13-4-4	5-3-0	4-6-1	DNP	6-3-0
OAKLAND	02/09/14		W	2-2-1	0-0-0	11-2-5	10-9-2	9-5-0	12-4-1	2-3-0
at Milwaukee	02/15/14		W	8-1-2	14-11-1	19-4-2	2-2-1	2-5-0	3-3-0	4-4-0
at Green Bay	2/20/14	53-67	L	2-1-3	8-3-0	9-1-2	2-5-0	5-5-1	0-1-0	0-4-0
al Gleen Day	2/20/14	55-07	L	2-1-0	0-0-0	5-1-2	2-5-0	5-5-1	0-1-0	0-4-0
				45	~~	~~	05	~~		
				15	22	23	25	32		
Opponent	Date	Score		WILLIAMS,L	DAVIDSON,N	ADEKOYA,JU	PETERS,ALE	CHADWICK,D		
MURRAY STATE	11/08/13	77-74	W	WILLIAMS,L 8-1-1	DAVIDSON,N DNP	ADEKOYA,JU 0-0-0	PETERS,ALE 12-8-1	СНАДWICK,D 0-0-1		
MURRAY STATE	11/08/13 11/10/13	77-74 113-50	W W	WILLIAMS,L 8-1-1 6-3-4	DAVIDSON,N DNP 5-3-2	ADEKOYA,JU 0-0-0 11-2-1	PETERS,ALE 12-8-1 9-4-3	CHADWICK,D 0-0-1 9-2-1		
MURRAY STATE NORTH PARK at Illinois	11/08/13 11/10/13 11/13/13	77-74 113-50 52-64		WILLIAMS,L 8-1-1 6-3-4 5-4-1	DAVIDSON,N DNP 5-3-2 0-0-0	ADEKOYA,JU 0-0-0 11-2-1 2-0-0	PETERS,ALE 12-8-1 9-4-3 7-3-1	CHADWICK,D 0-0-1 9-2-1 0-0-0		
MURRAY STATE NORTH PARK at Illinois at Ohio	11/08/13 11/10/13 11/13/13 11/17/13	77-74 113-50 52-64 72-76	W	WILLIAMS,L 8-1-1 6-3-4 5-4-1 2-1-1	DAVIDSON,N DNP 5-3-2 0-0-0 DNP	ADEKOYA,JU 0-0-0 11-2-1 2-0-0 0-0-0	PETERS,ALE 12-8-1 9-4-3 7-3-1 16-13-1	CHADWICK,D 0-0-1 9-2-1 0-0-0 0-0-0		
MURRAY STATE NORTH PARK at Illinois at Ohio	11/08/13 11/10/13 11/13/13 11/17/13 11/20/13	77-74 113-50 52-64 72-76 92-100	W L	WILLIAMS,L 8-1-1 6-3-4 5-4-1 2-1-1 8-2-4	DAVIDSON,N DNP 5-3-2 0-0-0	ADEKOYA,JU 0-0-0 11-2-1 2-0-0 0-0-0 4-3-6	PETERS,ALE 12-8-1 9-4-3 7-3-1 16-13-1 30-3-1	0-0-1 9-2-1 0-0-0 0-0-0 DNP		
MURRAY STATE NORTH PARK at Illinois at Ohio at Evansville	11/08/13 11/10/13 11/13/13 11/17/13 11/20/13 11/23/13	77-74 113-50 52-64 72-76 92-100 81-49	W L L	WILLIAMS,L 8-1-1 6-3-4 5-4-1 2-1-1	DAVIDSON,N DNP 5-3-2 0-0-0 DNP DNP 0-0-0	ADEKOYA,JU 0-0-0 11-2-1 2-0-0 0-0-0 4-3-6 8-4-0	PETERS,ALE 12-8-1 9-4-3 7-3-1 16-13-1 30-3-1 15-2-1	CHADWICK,D 0-0-1 9-2-1 0-0-0 0-0-0 DNP DNP		
MURRAY STATE NORTH PARK at Illinois at Ohio at Evansville JAMES MADISON	11/08/13 11/10/13 11/13/13 11/17/13 11/20/13 11/23/13 11/26/13	77-74 113-50 52-64 72-76 92-100 81-49 85-70	W L L L	WILLIAMS,L 8-1-1 6-3-4 5-4-1 2-1-1 8-2-4 12-1-2 10-1-4	DAVIDSON,N DNP 5-3-2 0-0-0 DNP DNP 0-0-0 DNP	ADEKOYA,JU 0-0-0 11-2-1 2-0-0 0-0-0 4-3-6 8-4-0 8-3-0	PETERS,ALE 12-8-1 9-4-3 7-3-1 16-13-1 30-3-1 15-2-1 16-3-3	CHADWICK,D 0-0-1 9-2-1 0-0-0 0-0-0 DNP DNP DNP DNP		
MURRAY STATE NORTH PARK at Illinois at Ohio at Evansville JAMES MADISON UCF	11/08/13 11/10/13 11/13/13 11/17/13 11/20/13 11/23/13 11/26/13 11/29/13	77-74 113-50 52-64 72-76 92-100 81-49 85-70	W L L W	WILLIAMS,L 8-1-1 6-3-4 5-4-1 2-1-1 8-2-4 12-1-2 10-1-4	DAVIDSON,N DNP 5-3-2 0-0-0 DNP DNP 0-0-0 DNP	ADEKOYA,JU 0-0-0 11-2-1 2-0-0 0-0-0 4-3-6 8-4-0 8-3-0	PETERS,ALE 12-8-1 9-4-3 7-3-1 16-13-1 30-3-1 15-2-1 16-3-3	CHADWICK,D 0-0-1 9-2-1 0-0-0 0-0-0 DNP DNP DNP DNP		
MURRAY STATE NORTH PARK at Illinois at Ohio at Evansville JAMES MADISON UCF MERCER	11/08/13 11/10/13 11/13/13 11/17/13 11/20/13 11/23/13 11/26/13 11/29/13	77-74 113-50 52-64 72-76 92-100 81-49 85-70 108-117	W L L W W W	WILLIAMS,L 8-1-1 6-3-4 5-4-1 2-1-1 8-2-4 12-1-2 10-1-4 15-4-3	DAVIDSON,N DNP 5-3-2 0-0-0 DNP DNP 0-0-0 DNP DNP DNP	ADEKOYA,JU 0-0-0 11-2-1 2-0-0 0-0-0 4-3-6 8-4-0 8-3-0 6-3-2	PETERS,ALE 12-8-1 9-4-3 7-3-1 16-13-1 30-3-1 15-2-1 16-3-3 22-9-5	CHADWICK,D 0-0-1 9-2-1 0-0-0 0-0-0 DNP DNP DNP DNP DNP		
MURRAY STATE NORTH PARK at Illinois at Ohio at Evansville JAMES MADISON UCF MERCER CINCINNATI CHRISTIAN	11/08/13 11/10/13 11/13/13 11/17/13 11/20/13 11/23/13 11/26/13 11/29/13 11/29/13	77-74 113-50 52-64 72-76 92-100 81-49 85-70 108-117 94-58	W L L W W L W	WILLIAMS,L 8-1-1 6-3-4 5-4-1 2-1-1 8-2-4 12-1-2 10-1-4 15-4-3 11-8-4	DAVIDSON,N DNP 5-3-2 0-0-0 DNP DNP 0-0-0 DNP DNP DNP 7-2-5	ADEKOYA,JU 0-0-0 11-2-1 2-0-0 0-0-0 4-3-6 8-3-0 8-3-0 6-3-2 7-8-1	PETERS,ALE 12-8-1 9-4-3 7-3-1 16-13-1 30-3-1 15-2-1 16-3-3 22-9-5 13-0-1	CHADWICK,D 0-0-1 9-2-1 0-0-0 0-0-0 DNP DNP DNP DNP DNP 14-2-2		
MURRAY STATE NORTH PARK at Illinois at Ohio at Evansville JAMES MADISON UCF MERCER CINCINNATI CHRISTIAN at Ball State	11/08/13 11/10/13 11/13/13 11/17/13 11/20/13 11/23/13 11/29/13 11/29/13 11/30/13 12/4/13	77-74 113-50 52-64 72-76 92-100 81-49 85-70 108-117 94-58 69-50	W L L W W L W W	WILLIAMS,L 8-1-1 6-3-4 5-4-1 2-1-1 8-2-4 12-1-2 12-1-2 10-1-4 15-4-3 11-8-4 9-4-2	DAVIDSON,N DNP 5-3-2 0-0-0 DNP DNP 0-0-0 DNP DNP DNP 7-2-5 3-0-0	ADEKOYA,JU 0-0-0 11-2-1 2-0-0 0-0-0 4-3-6 8-4-0 8-4-0 8-3-0 6-3-2 7-8-1 12-8-1	PETERS,ALE 12-8-1 9-4-3 7-3-1 16-13-1 30-3-1 15-2-1 16-3-3 22-9-5 13-0-1 5-3-4	CHADWICK,D 0-0-1 9-2-1 0-0-0 D-0-0 DNP DNP DNP DNP DNP 14-2-2 0-0-0		
MURRAY STATE NORTH PARK at Illinois at Ohio at Evansville JAMES MADISON UCF MERCER CINCINNATI CHRISTIAN at Ball State SAINT LOUIS	11/08/13 11/10/13 11/13/13 11/17/13 11/20/13 11/26/13 11/29/13 11/29/13 11/30/13 12/4/13 12/07/13	77-74 113-50 52-64 72-76 92-100 81-49 85-70 108-117 94-58 69-50 65-67	W L W W U U W W W L	WILLIAMS,L 8-1-1 6-3-4 5-4-1 2-1-1 8-2-4 12-1-2 10-1-4 15-4-3 11-8-4 9-4-2 1-5-2	DAVIDSON,N DNP 5-3-2 0-0-0 DNP DNP 0-0-0 DNP 0-0-0 DNP 7-2-5 3-0-0 DNP	ADEKOYA,JU 0-0-0 11-2-1 2-0-0 0-0-0 4-3-6 8-4-0 8-3-0 6-3-2 7-8-1 12-8-1 7-3-0	PETERS,ALE 12-8-1 9-4-3 7-3-1 16-13-1 30-3-1 15-2-1 16-3-3 22-9-5 13-0-1 5-3-4 8-6-2	CHADWICK,D 0-0-1 9-2-1 0-0-0 DNP DNP DNP DNP 14-2-2 0-0-0 DNP		
MURRAY STATE NORTH PARK at Illinois at Ohio at Evansville JAMES MADISON UCF MERCER CINCINNATI CHRISTIAN at Ball State SAINT LOUIS LOYOLA MARYMOUNT	11/08/13 11/10/13 11/13/13 11/17/13 11/20/13 11/26/13 11/29/13 11/29/13 11/20/13 12/4/13 12/07/13 12/14/13	77-74 113-50 52-64 72-76 92-100 81-49 85-70 108-117 94-58 69-50 65-67 80-73	W L W W L W U W	WILLIAMS,L 8-1-1 6-3-4 5-4-1 2-1-1 8-2-4 12-1-2 10-1-4 15-4-3 11-8-4 9-4-2 1-5-2 2-2-1	DAVIDSON,N DNP 5-3-2 0-0-0 DNP DNP 0-0-0 DNP DNP 7-2-5 3-0-0 DNP 0-0-0	ADEKOYA,JU 0-0-0 11-2-1 2-0-0 0-0-0 4-3-6 8-4-0 8-3-0 6-3-2 7-8-1 12-8-1 7-3-0 7-0-1	PETERS,ALE 12-8-1 9-4-3 7-3-1 16-13-1 30-3-1 15-2-1 16-3-3 22-9-5 13-0-1 5-3-4 8-6-2 30-8-2	CHADWICK,D 0-0-1 9-2-1 0-0-0 DNP DNP DNP DNP 14-2-2 0-0-0 DNP 0-0-0 DNP		
MURRAY STATE NORTH PARK at Illinois at Ohio at Evansville JAMES MADISON UCF MERCER CINCINNATI CHRISTIAN at Ball State SAINT LOUIS LOYOLA MARYMOUNT vs Southeastern	11/08/13 11/10/13 11/13/13 11/17/13 11/20/13 11/23/13 11/26/13 11/29/13 11/29/13 12/4/13 12/07/13 12/14/13 12/21/13	77-74 113-50 52-64 72-76 92-100 81-49 85-70 108-117 94-58 69-50 65-67 80-73 89-46	W L W W L W W L W W	WILLIAMS,L 8-1-1 6-3-4 5-4-1 2-1-1 8-2-4 12-1-2 10-1-4 15-4-3 11-8-4 9-4-2 1-5-2 2-2-1 5-1-1	DAVIDSON,N DNP 5-3-2 0-0-0 DNP DNP 0-0-0 DNP DNP 7-2-5 3-0-0 DNP 0-0-0 0-0-0 0-2-2	ADEKOYA,JU 0-0-0 11-2-1 2-0-0 0-0-0 4-3-6 8-4-0 8-3-0 6-3-2 7-8-1 12-8-1 7-3-0 7-0-1 6-2-2	PETERS,ALE 12-8-1 9-4-3 7-3-1 16-13-1 30-3-1 15-2-1 16-3-3 22-9-5 13-0-1 5-3-4 8-6-2 30-8-2 16-4-2	CHADWICK,D 0-0-1 9-2-1 0-0-0 DNP DNP DNP DNP 14-2-2 0-0-0 DNP 0-0-0 DNP 0-0-0 7-5-0		
MURRAY STATE NORTH PARK at Illinois at Ohio at Evansville JAMES MADISON UCF MERCER CINCINNATI CHRISTIAN at Ball State SAINT LOUIS LOYOLA MARYMOUNT vs Southeastern at UCF	11/08/13 11/10/13 11/13/13 11/17/13 11/20/13 11/23/13 11/26/13 11/29/13 11/29/13 12/4/13 12/07/13 12/14/13 12/21/13 12/22/13	77-74 113-50 52-64 72-76 92-100 81-49 85-70 108-117 94-58 69-50 65-67 80-73 89-46 62-90	W L L W W U U U U U U U U U U U U U L	WILLIAMS,L 8-1-1 6-3-4 5-4-1 2-1-1 8-2-4 12-1-2 10-1-4 15-4-3 11-8-4 9-4-2 1-5-2 2-2-1 5-1-1 5-1-1 1-1-1	DAVIDSON,N DNP 5-3-2 0-0-0 DNP DNP 0-0-0 DNP DNP 7-2-5 3-0-0 DNP 0-0-0 0-0-0 0-2-2 3-0-0	ADEKOYA,JU 0-0-0 11-2-1 2-0-0 0-0-0 4-3-6 8-4-0 8-3-0 6-3-2 7-8-1 12-8-1 7-3-0 7-0-1 6-2-2 11-3-0	PETERS,ALE 12-8-1 9-4-3 7-3-1 16-13-1 30-3-1 15-2-1 16-3-3 22-9-5 13-0-1 5-3-4 8-6-2 30-8-2 16-4-2 3-5-0	CHADWICK,D 0-0-1 9-2-1 0-0-0 DNP DNP DNP DNP 14-2-2 0-0-0 DNP 0-0-0 7-5-0 3-1-0		
MURRAY STATE NORTH PARK at Illinois at Ohio at Evansville JAMES MADISON UCF MERCER CINCINNATI CHRISTIAN at Ball State SAINT LOUIS LOYOLA MARYMOUNT vs Southeastern at UCF at ETSU	11/08/13 11/10/13 11/13/13 11/17/13 11/20/13 11/23/13 11/26/13 11/29/13 11/29/13 12/4/13 12/21/13 12/21/13 12/22/13 12/29/13	77-74 113-50 52-64 72-76 92-100 81-49 85-70 108-117 94-58 69-50 65-67 80-73 89-46 62-90 62-73	W L L W W U U W U U U U U U U L L L	WILLIAMS,L 8-1-1 6-3-4 5-4-1 2-1-1 8-2-4 12-1-2 10-1-4 15-4-3 11-8-4 9-4-2 1-5-2 2-2-1 5-1-1 1-1-1 7-2-5	DAVIDSON,N DNP 5-3-2 0-0-0 DNP DNP 0-0-0 DNP 7-2-5 3-0-0 DNP 0-0-0 0-2-2 3-0-0 DNP	ADEKOYA,JU 0-0-0 11-2-1 2-0-0 0-0-0 4-3-6 8-4-0 8-3-0 6-3-2 7-8-1 12-8-1 7-3-0 7-0-1 6-2-2 11-3-0 4-6-0	PETERS,ALE 12-8-1 9-4-3 7-3-1 16-13-1 30-3-1 15-2-1 16-3-3 22-9-5 13-0-1 5-3-4 8-6-2 30-8-2 16-4-2 3-5-0 13-9-2	CHADWICK,D 0-0-1 9-2-1 0-0-0 DNP DNP DNP DNP 14-2-2 0-0-0 DNP 0-0-0 7-5-0 3-1-0 2-3-1		
MURRAY STATE NORTH PARK at Illinois at Ohio at Evansville JAMES MADISON UCF MERCER CINCINNATI CHRISTIAN at Ball State SAINT LOUIS LOYOLA MARYMOUNT vs Southeastern at UCF at ETSU UIC	11/08/13 11/10/13 11/13/13 11/17/13 11/20/13 11/23/13 11/26/13 11/29/13 11/29/13 12/4/13 12/4/13 12/21/13 12/21/13 12/22/13 12/22/13 12/29/13 01/02/14	77-74 113-50 52-64 72-76 92-100 81-49 85-70 108-117 94-58 69-50 65-67 80-73 89-46 62-90 62-73 87-72	W L L W W U U W U U U U U U U U U U U U	WILLIAMS,L 8-1-1 6-3-4 5-4-1 2-1-1 8-2-4 12-1-2 10-1-4 15-4-3 11-8-4 9-4-2 1-5-2 2-2-1 5-1-1 1-1-1 7-2-5 11-1-3	DAVIDSON,N DNP 5-3-2 0-0-0 DNP DNP 0-0-0 DNP 7-2-5 3-0-0 DNP 0-0-0 0-2-2 3-0-0 DNP 0-2-2 3-0-0 DNP	ADEKOYA,JU 0-0-0 11-2-1 2-0-0 0-0-0 4-3-6 8-4-0 8-3-0 6-3-2 7-8-1 12-8-1 7-3-0 7-0-1 6-2-2 11-3-0 4-6-0 8-4-2	PETERS,ALE 12-8-1 9-4-3 7-3-1 16-13-1 30-3-1 15-2-1 16-3-3 22-9-5 13-0-1 5-3-4 8-6-2 30-8-2 16-4-2 35-0 13-9-2 9-4-0	CHADWICK,D 0-0-1 9-2-1 0-0-0 DNP DNP DNP DNP 14-2-2 0-0-0 DNP 0-0-0 7-5-0 3-1-0 2-3-1 DNP		
MURRAY STATE NORTH PARK at Illinois at Ohio at Evansville JAMES MADISON UCF MERCER CINCINNATI CHRISTIAN at Ball State SAINT LOUIS LOYOLA MARYMOUNT vs Southeastern at UCF at ETSU UIC at Oakland	11/08/13 11/10/13 11/13/13 11/17/13 11/20/13 11/23/13 11/29/13 11/29/13 11/30/13 12/4/13 12/07/13 12/14/13 12/21/13 12/29/13 01/02/14 01/02/14	77-74 113-50 52-64 72-76 92-100 81-49 85-70 108-117 94-58 69-50 65-67 80-73 89-46 62-90 62-73 87-72 70-75	W L L W W U U W U U U U U U U U U L L L	WILLIAMS,L 8-1-1 6-3-4 5-4-1 2-1-1 8-2-4 12-1-2 10-1-4 15-4-3 11-8-4 9-4-2 1-5-2 2-2-1 5-1-1 1-1-1 7-2-5 11-1-3 11-1-1	DAVIDSON,N DNP 5-3-2 0-0-0 DNP DNP 0-0-0 DNP 7-2-5 3-0-0 DNP 0-0-0 0-2-2 3-0-0 DNP 0-0-0 DNP 0-0-0 DNP	ADEKOYA,JU 0-0-0 11-2-1 2-0-0 0-0-0 4-3-6 8-4-0 8-3-0 6-3-2 7-8-1 12-8-1 7-8-1 12-8-1 7-3-0 7-0-1 6-2-2 11-3-0 4-6-0 8-4-2 2-0-1	PETERS,ALE 12-8-1 9-4-3 7-3-1 16-13-1 30-3-1 15-2-1 16-3-3 22-9-5 13-0-1 5-3-4 8-6-2 30-8-2 16-4-2 3-5-0 13-9-2 9-4-0 12-2-0	CHADWICK,D 0-0-1 9-2-1 0-0-0 DNP DNP DNP DNP 14-2-2 0-0-0 DNP 0-0-0 7-5-0 3-1-0 2-3-1 DNP DNP		
MURRAY STATE NORTH PARK at Illinois at Ohio at Evansville JAMES MADISON UCF MERCER CINCINNATI CHRISTIAN at Ball State SAINT LOUIS LOYOLA MARYMOUNT vs Southeastern at UCF at ETSU UIC at Oakland WRIGHT STATE	11/08/13 11/10/13 11/13/13 11/17/13 11/20/13 11/23/13 11/29/13 11/29/13 11/30/13 12/4/13 12/07/13 12/14/13 12/22/13 12/29/13 01/02/14 01/04/14 01/10/14	77-74 113-50 52-64 72-76 92-100 81-49 85-70 108-117 94-58 69-50 65-67 80-73 89-46 62-90 62-73 89-46 62-73 87-72 70-75 45-62	W L L W W U W U W U U W U U U U U U L L L L	WILLIAMS,L 8-1-1 6-3-4 5-4-1 2-1-1 8-2-4 12-1-2 10-1-4 15-4-3 11-8-4 9-4-2 1-5-2 2-2-1 5-1-1 1-1-1 7-2-5 11-1-3 11-1-1 2-0-2	DAVIDSON,N DNP 5-3-2 0-0-0 DNP DNP 0-0-0 DNP 7-2-5 3-0-0 DNP 0-0-0 0-2-2 3-0-0 DNP 0-0-0 DNP 0-0-0 DNP	ADEKOYA,JU 0-0-0 11-2-1 2-0-0 0-0-0 4-3-6 8-4-0 8-3-0 6-3-2 7-8-1 12-8-1 7-8-1 12-8-1 7-3-0 7-0-1 6-2-2 11-3-0 4-6-0 8-4-2 2-0-1 0-5-1	PETERS,ALE 12-8-1 9-4-3 7-3-1 16-13-1 30-3-1 15-2-1 16-3-3 22-9-5 13-0-1 5-3-4 8-6-2 30-8-2 16-4-2 3-5-0 13-9-2 9-4-0 12-2-0 9-6-1	CHADWICK,D 0-0-1 9-2-1 0-0-0 DNP DNP DNP 14-2-2 0-0-0 DNP 0-0-0 7-5-0 3-1-0 2-3-1 DNP DNP DNP		
MURRAY STATE NORTH PARK at Illinois at Ohio at Evansville JAMES MADISON UCF MERCER CINCINNATI CHRISTIAN at Ball State SAINT LOUIS LOYOLA MARYMOUNT vs Southeastern at UCF at ETSU UIC at Oakland WRIGHT STATE at Detroit	11/08/13 11/10/13 11/13/13 11/17/13 11/20/13 11/20/13 11/26/13 11/29/13 11/30/13 12/4/13 12/07/13 12/14/13 12/22/13 12/29/13 12/29/13 01/02/14 01/04/14 01/10/14 01/15/14	77-74 113-50 52-64 72-76 92-100 81-49 85-70 108-117 94-58 69-50 65-67 80-73 89-46 62-90 62-73 87-72 70-75 45-62 78-70	W L L W W U U W U U U U U U U U U U U U	WILLIAMS,L 8-1-1 6-3-4 5-4-1 2-1-1 8-2-4 12-1-2 10-1-4 15-4-3 11-8-4 9-4-2 1-5-2 2-2-1 5-1-1 1-1-5 2-2-1 5-1-1 1-1-1 7-2-5 11-1-3 11-1-1 2-0-2 22-4-4	DAVIDSON,N DNP 5-3-2 0-0-0 DNP 0-0-0 DNP 0-0-0 DNP 7-2-5 3-0-0 DNP 0-0-0 0-2-2 3-0-0 DNP 0-0-0 DNP 0-0-0 DNP 0-0-0 DNP 0-0-0 DNP	ADEKOYA,JU 0-0-0 11-2-1 2-0-0 0-0-0 4-3-6 8-4-0 8-3-0 6-3-2 7-8-1 12-8-1 7-3-0 7-0-1 6-2-2 11-3-0 4-6-0 8-4-2 2-0-1 0-5-1 11-9-2	PETERS,ALE 12-8-1 9-4-3 7-3-1 16-13-1 30-3-1 15-2-1 16-3-3 22-9-5 13-0-1 5-3-4 8-6-2 30-8-2 16-4-2 3-5-0 13-9-2 9-4-0 12-2-0 9-6-1 0-1-3	CHADWICK,D 0-0-1 9-2-1 0-0-0 DNP DNP DNP DNP 14-2-2 0-0-0 DNP 0-0-0 7-5-0 3-1-0 2-3-1 DNP DNP DNP DNP DNP DNP DNP DNP		
MURRAY STATE NORTH PARK at Illinois at Ohio at Evansville JAMES MADISON UCF MERCER CINCINNATI CHRISTIAN at Ball State SAINT LOUIS LOYOLA MARYMOUNT vs Southeastern at UCF at TSU UIC at Oakland WRIGHT STATE at Detroit MILWAUKEE	11/08/13 11/10/13 11/13/13 11/17/13 11/20/13 11/20/13 11/26/13 11/26/13 11/29/13 11/30/13 12/4/13 12/07/13 12/14/13 12/21/13 12/22/13 12/29/13 01/02/14 01/04/14 01/10/14 01/15/14 01/18/14	77-74 113-50 52-64 72-76 92-100 81-49 85-70 108-117 94-58 69-50 65-67 80-73 89-46 62-90 62-73 87-72 70-75 45-62 78-70 75-62	W L L W W W W W U U U U U U U U U U U U	WILLIAMS,L 8-1-1 6-3-4 5-4-1 2-1-1 8-2-4 12-1-2 10-1-4 15-4-3 11-8-4 9-4-2 1-5-2 2-2-1 5-1-1 1-1-1 7-2-5 11-1-3 11-1-1 2-0-2 22-4-4 12-4-2	DAVIDSON,N DNP 5-3-2 0-0-0 DNP 0-0-0 DNP 0-0-0 DNP 7-2-5 3-0-0 DNP 0-0-0 0-2-2 3-0-0 DNP 0-0-0 DNP 0-0-0 DNP 0-0-0 DNP 0-0-0 DNP 0-0-0 DNP	ADEKOYA,JU 0-0-0 11-2-1 2-0-0 0-0-0 4-3-6 8-4-0 8-3-0 6-3-2 7-8-1 12-8-1 12-8-1 7-3-0 7-0-1 6-2-2 11-3-0 4-6-0 8-4-2 2-0-1 0-5-1 11-9-2 0-5-2	PETERS,ALE 12-8-1 9-4-3 7-3-1 16-13-1 30-3-1 15-2-1 16-3-3 22-9-5 13-0-1 5-3-4 8-6-2 30-8-2 16-4-2 3-5-0 13-9-2 9-4-0 12-2-0 9-6-1 0-1-3 4-6-1	CHADWICK,D 0-0-1 9-2-1 0-0-0 DNP DNP DNP DNP 14-2-2 0-0-0 DNP 0-0-0 7-5-0 3-1-0 2-3-1 DNP DNP DNP DNP DNP DNP DNP DNP		
MURRAY STATE NORTH PARK at Illinois at Ohio at Evansville JAMES MADISON UCF MERCER CINCINNATI CHRISTIAN at Ball State SAINT LOUIS LOYOLA MARYMOUNT vs Southeastern at UCF at CAsland WRIGHT STATE at Detroit MILWAUKEE at Youngstown State	11/08/13 11/10/13 11/13/13 11/17/13 11/20/13 11/20/13 11/26/13 11/29/13 11/29/13 12/21/13 12/21/13 12/22/13 12/22/13 12/29/13 01/02/14 01/04/14 01/15/14 01/18/14 01/23/14	77-74 113-50 52-64 72-76 92-100 81-49 85-70 108-117 94-58 69-50 65-67 80-73 89-46 62-90 62-73 87-72 70-75 45-62 78-70 75-62 74-71	W L L W W U U W U U U U U U U U U U U U	WILLIAMS,L 8-1-1 6-3-4 5-4-1 2-1-1 8-2-4 12-1-2 10-1-4 15-4-3 11-8-4 9-4-2 1-5-2 2-2-1 5-1-1 1-1-1 7-2-5 11-1-3 11-1-1 2-0-2 22-4-4 12-4-2 2-1-2	DAVIDSON,N DNP 5-3-2 0-0-0 DNP 0-0-0 DNP 0-0-0 DNP 7-2-5 3-0-0 DNP 0-0-0 0-2-2 3-0-0 DNP 0-0-0 DNP 0-0-0 DNP 0-0-0 DNP 0-0-0 DNP 0-0-0 DNP 0-0-0 DNP	ADEKOYA,JU 0-0-0 11-2-1 2-0-0 0-0-0 4-3-6 8-4-0 8-3-0 6-3-2 7-8-1 12-8-1 7-3-0 7-0-1 6-2-2 11-3-0 4-6-0 8-4-2 2-0-1 0-5-1 11-9-2 0-5-2 13-5-1	PETERS,ALE 12-8-1 9-4-3 7-3-1 16-13-1 30-3-1 15-2-1 16-3-3 22-9-5 13-0-1 5-3-4 8-6-2 30-8-2 16-4-2 30-8-2 16-4-2 3-5-0 13-9-2 9-4-0 12-2-0 9-6-1 0-1-3 4-6-1 9-7-0	CHADWICK,D 0-0-1 9-2-1 0-0-0 DNP DNP DNP DNP 14-2-2 0-0-0 DNP 0-0-0 7-5-0 3-1-0 2-3-1 DNP DNP DNP DNP DNP DNP DNP DNP		
MURRAY STATE NORTH PARK at Illinois at Ohio at Evansville JAMES MADISON UCF MERCER CINCINNATI CHRISTIAN at Ball State SAINT LOUIS LOYOLA MARYMOUNT vs Southeastern at UCF at ETSU UIC at Oakland WRIGHT STATE at Detroit MILWAUKEE at Youngstown State	11/08/13 11/10/13 11/13/13 11/17/13 11/20/13 11/20/13 11/29/13 11/29/13 11/29/13 12/21/13 12/21/13 12/22/13 12/22/13 12/29/13 01/02/14 01/04/14 01/04/14 01/15/14 01/23/14 1/25/14	77-74 113-50 52-64 72-76 92-100 81-49 85-70 108-117 94-58 69-50 65-57 80-73 89-46 62-90 62-73 87-72 70-75 45-62 78-70 75-62 74-71 50-69	W L L W W W W W U U U U U U U U U U U U	WILLIAMS,L 8-1-1 6-3-4 2-1-1 8-2-4 12-1-2 10-1-4 15-4-3 11-8-4 9-4-2 1-5-2 2-2-1 5-1-1 1-1-1 7-2-5 11-1-3 11-1-1 2-0-2 22-4-4 12-4-2 22-4-2 3-2-3	DAVIDSON,N DNP 5-3-2 0-0-0 DNP DNP 0-0-0 DNP 0-0-0 DNP 0-0-0 0-2-2 3-0-0 DNP 0-0-0 0-2-2 3-0-0 DNP 0-0-0 DNP 0-0-0 DNP 0-0-0 DNP 0-0-0 DNP 0-0-0 DNP 0-0-0 0-2-2 3-0-0 DNP 0-0-0 0-2-2 3-0-0 0 DNP 0-0-0 0-2-2 3-0-0 0 DNP 0-0-0 0 0-2-2 0 0-0-0 0 0 0 0 0 0 0 0 0	ADEKOYA,JU 0-0-0 11-2-1 2-0-0 0-0-0 4-3-6 8-4-0 8-3-0 6-3-2 7-8-1 12-8-1 7-3-0 7-0-1 6-2-2 11-3-0 4-6-0 8-4-2 2-0-1 0-5-1 11-9-2 0-5-2 13-5-1 3-7-2	PETERS,ALE 12-8-1 9-4-3 7-3-1 16-13-1 30-3-1 15-2-1 16-3-3 22-9-5 13-0-1 5-3-4 8-6-2 30-8-2 16-4-2 30-8-2 16-4-2 3-5-0 13-9-2 9-4-0 12-2-0 9-6-1 0-1-3 4-6-1 9-7-0 10-1-1	CHADWICK,D 0-0-1 9-2-1 0-0-0 DNP DNP DNP DNP 14-2-2 0-0-0 DNP 0-0-0 7-5-0 3-1-0 2-3-1 DNP DNP DNP DNP DNP DNP DNP DNP		
MURRAY STATE NORTH PARK at Illinois at Ohio at Evansville JAMES MADISON UCF MERCER CINCINNATI CHRISTIAN at Ball State SAINT LOUIS LOYOLA MARYMOUNT vs Southeastern at UCF at ETSU UIC at Oakland WRIGHT STATE at Detroit MILWAUKEE at Youngstown State at Cleveland State	11/08/13 11/10/13 11/13/13 11/17/13 11/20/13 11/20/13 11/26/13 11/29/13 11/29/13 12/21/13 12/21/13 12/22/13 12/22/13 12/29/13 01/02/14 01/04/14 01/15/14 01/18/14 01/23/14	77-74 113-50 52-64 72-76 92-100 81-49 85-70 108-117 94-58 69-50 65-67 80-73 89-46 62-90 62-73 87-72 70-75 45-62 78-70 75-62 74-71 50-69 75-60	W L L W W W L W W U W W L U W U L U W U L U W W L U W W U L W W W W	WILLIAMS,L 8-1-1 6-3-4 5-4-1 2-1-1 8-2-4 12-1-2 10-1-4 15-4-3 11-8-4 9-4-2 1-5-2 2-2-1 5-1-1 1-1-1 7-2-5 11-1-3 11-1-1 2-0-2 22-4-4 12-4-2 2-1-2 3-2-3 5-3-8	DAVIDSON,N DNP 5-3-2 0-0-0 DNP 0-0-0 DNP 0-0-0 DNP 7-2-5 3-0-0 DNP 0-0-0 0-2-2 3-0-0 DNP 0-0-0 DNP 0-0-0 DNP 0-0-0 DNP 0-0-0 DNP 0-0-0 DNP 0-0-0 DNP	ADEKOYA,JU 0-0-0 11-2-1 2-0-0 0-0-0 4-3-6 8-4-0 8-3-0 6-3-2 7-8-1 12-8-1 7-3-0 7-0-1 6-2-2 11-3-0 4-6-0 8-4-2 2-0-1 0-5-1 11-9-2 0-5-2 13-5-1 3-7-2 12-5-1	PETERS,ALE 12-8-1 9-4-3 7-3-1 16-13-1 30-3-1 15-2-1 16-3-3 22-9-5 13-0-1 5-3-4 8-6-2 30-8-2 16-4-2 30-8-2 16-4-2 3-5-0 13-9-2 9-4-0 12-2-0 9-6-1 0-1-3 4-6-1 9-7-0 10-1-1 8-7-1	CHADWICK,D 0-0-1 9-2-1 0-0-0 DNP DNP DNP DNP 14-2-2 0-0-0 DNP 0-0-0 7-5-0 3-1-0 2-3-1 DNP DNP DNP DNP DNP DNP DNP DNP		
MURRAY STATE NORTH PARK at Illinois at Ohio at Evansville JAMES MADISON UCF MERCER CINCINNATI CHRISTIAN at Ball State SAINT LOUIS LOYOLA MARYMOUNT vs Southeastern at UCF at ETSU UIC at Oakland WRIGHT STATE at Detroit MILWAUKEE at Youngstown State at Cleveland State GREEN BAY	11/08/13 11/10/13 11/13/13 11/17/13 11/20/13 11/20/13 11/29/13 11/29/13 11/29/13 12/2/13 12/21/13 12/22/13 12/29/13 01/02/14 01/04/14 01/15/14 01/18/14 01/23/14 1/25/14 01/29/14	77-74 113-50 52-64 72-76 92-100 81-49 85-70 108-117 94-58 69-50 65-67 80-73 89-46 62-90 62-73 87-72 70-75 45-62 78-70 75-62 74-71 50-69 75-60	W L L W W L W W L W W L W W L W W U L W W U L W W U L U W W U L L W W W L L W W W L L W W W L U W W U L U W W U L U W W U L U W W W U L U W W W U L U W W W U L U W W W U L U W W W U U U W W W U U U W W W U U U W W W U U U W W W U U U W W W U U U W W W U U U W W W U U U W W W U U U W W W U U U W W W U U U W W W U U U W W W U U U W W W U U U W W W U U U W W W U U U W W W U U U W W U U U W W U U U U W W U U U U W W U U U U W W U U U W W U U U W W U U U U W W U U U U W W U U U U W W U U U W W U U U W W U U U U W W U U U U W W U U U U W W U U U U W W U U U U W W U U U W W U U U U W W U U U U W W U U U U W W U U U U W W U U U U W W U U U U W W U U U U W W U U U U W W U U U U W W U U U U U W W U U U U U W W U U U U W W U U U U W W U U U U W W U U U U W W U U U U W W U U U U W W U U U U W W U U U U W W U U U U W W U U U U W W U U U U W W U U U W W U U U W W U U U W W U U U W W U U U W W U U U W W U U U W W U U U W W U U U W W U U U W W U U U W W U U U W W U U U W W U U W W U U W W U U W W U U W W U U W W U U W W U U W W W U U W W U U W W W U U W W W U U W W W U W W W U W W W U U W W W W U W W W W W U W W W W W U W	WILLIAMS,L 8-1-1 6-3-4 5-4-1 2-1-1 8-2-4 12-1-2 10-1-4 15-4-3 11-8-4 9-4-2 1-5-2 2-2-1 5-1-1 1-1-1 7-2-5 11-1-3 11-1-1 2-0-2 22-4-4 12-4-2 2-1-2 3-2-3 5-3-8	DAVIDSON,N DNP 5-3-2 0-0-0 DNP DNP 0-0-0 DNP 7-2-5 3-0-0 DNP 0-0-0 0-2-2 3-0-0 DNP 0-0-0 DNP 0-0-0 DNP 0-0-0 DNP 0-0-0 DNP 0-0-0 DNP 0-0-0 DNP 0-0-0 DNP 0-0-0 DNP 0-0-0 DNP 0-0-0 DNP 0-0-0 0-0-0 0-0-0 0-0-0 0-2-2 0-0-0 0-00 0-0-0 0-00 0-0-0 0-00 0-0-0 0-00 0-0-0 0-00 0-00 0-0-0 0-000000	ADEKOYA,JU 0-0-0 11-2-1 2-0-0 0-0-0 4-3-6 8-4-0 8-3-0 6-3-2 7-8-1 12-8-1 7-3-0 7-0-1 6-2-2 11-3-0 4-6-0 8-4-2 2-0-1 0-5-1 11-9-2 0-5-2 13-5-1 3-7-2 12-5-1	PETERS,ALE 12-8-1 9-4-3 7-3-1 16-13-1 30-3-1 15-2-1 16-3-3 22-9-5 13-0-1 5-3-4 8-6-2 30-8-2 16-4-2 30-8-2 16-4-2 3-5-0 13-9-2 9-4-0 12-2-0 9-6-1 0-1-3 4-6-1 9-7-0 10-1-1 8-7-1	CHADWICK,D 0-0-1 9-2-1 0-0-0 DNP DNP DNP 14-2-2 0-0-0 DNP 0-0-0 7-5-0 3-1-0 2-3-1 DNP DNP DNP DNP DNP DNP 0-0-0 3-1-0 2-3-1 DNP 0-0-0 0-0-		
MURRAY STATE NORTH PARK at Illinois at Ohio at Evansville JAMES MADISON UCF MERCER CINCINNATI CHRISTIAN at Ball State SAINT LOUIS LOYOLA MARYMOUNT vs Southeastern at UCF at ETSU UIC at Oakland WRIGHT STATE at Detroit MILWAUKEE at Youngstown State at Cleveland State GREEN BAY at UIC	11/08/13 11/10/13 11/13/13 11/17/13 11/20/13 11/23/13 11/29/13 11/29/13 11/29/13 12/2/13 12/21/13 12/21/13 12/29/13 01/02/14 01/02/14 01/02/14 01/18/14 01/23/14 1/25/14 01/29/14 2-1-14	77-74 113-50 52-64 72-76 92-100 81-49 85-70 108-117 94-58 69-50 65-67 80-73 89-46 62-90 62-73 87-72 70-75 45-62 78-70 75-62 78-70 75-60 75-60 70-46	W L L W W L W W L W W L W W L W W L W W L W W L W W L W W W W L W W W W L W	WILLIAMS,L 8-1-1 6-3-4 5-4-1 2-1-1 8-2-4 12-1-2 10-1-4 15-4-3 11-8-4 9-4-2 1-5-2 2-2-1 5-1-1 1-1-1 7-2-5 11-1-3 11-1-1 2-0-2 22-4-4 12-4-2 2-1-2 3-2-3 5-3-8 9-4-2	DAVIDSON,N DNP 5-3-2 0-0-0 DNP DNP 0-0-0 DNP 7-2-5 3-0-0 DNP 0-0-0 0-2-2 3-0-0 DNP 0-0-0 DNP 0-0-0 DNP 0-0-0 DNP DNP DNP DNP DNP DNP 4-1-0 0-0-0 O-0-0 DNP	ADEKOYA,JU 0-0-0 11-2-1 2-0-0 0-0-0 4-3-6 8-4-0 8-3-0 6-3-2 7-8-1 12-8-1 7-3-0 7-0-1 6-2-2 11-3-0 4-6-0 8-4-2 2-0-1 0-5-1 11-9-2 0-5-2 13-5-1 3-7-2 12-5-1 5-2-1	PETERS,ALE 12-8-1 9-4-3 7-3-1 16-13-1 30-3-1 15-2-1 16-3-3 22-9-5 13-0-1 5-3-4 8-6-2 30-8-2 16-4-2 3-5-0 13-9-2 9-4-0 12-2-0 9-6-1 0-1-3 4-6-1 9-7-0 10-1-1 8-7-1 6-5-3	CHADWICK,D 0-0-1 9-2-1 0-0-0 DNP DNP DNP DNP 14-2-2 0-0-0 DNP 0-0-0 7-5-0 3-1-0 2-3-1 DNP DNP DNP DNP DNP DNP DNP DNP		
MURRAY STATE NORTH PARK at Illinois at Ohio at Evansville JAMES MADISON UCF MERCER CINCINNATI CHRISTIAN at Ball State SAINT LOUIS LOYOLA MARYMOUNT vs Southeastern at UCF at ETSU UIC at Oakland WRIGHT STATE at Detroit MILWAUKEE at Youngstown State at Cleveland State GREEN BAY at UIC DETROIT	11/08/13 11/10/13 11/13/13 11/17/13 11/20/13 11/23/13 11/29/13 11/29/13 11/30/13 12/4/13 12/07/13 12/14/13 12/27/13 12/29/13 12/29/13 01/02/14 01/02/14 01/02/14 01/23/14 1/25/14 01/29/14 2-1-14 02/07/14	77-74 113-50 52-64 72-76 92-100 81-49 85-70 108-117 94-58 69-50 65-67 80-73 89-46 62-90 62-73 89-46 62-90 62-73 87-72 70-75 45-62 78-70 75-62 78-70 75-62 74-71 50-69 75-60 70-46 57-59	W L L L W W W L W W W L W W L W W W L W W L W W W W L W W W W L W W W L W W W W L W W W L W W W W L W W W W L W W W W L W	WILLIAMS,L 8-1-1 6-3-4 5-4-1 2-1-1 8-2-4 12-1-2 10-1-4 15-4-3 11-8-4 9-4-2 1-5-2 2-2-1 5-1-1 1-1-1 7-2-5 11-1-3 11-1-1 2-0-2 22-4-4 12-4-2 2-1-2 3-2-3 5-3-8 9-4-2 8-0-3	DAVIDSON,N DNP 5-3-2 0-0-0 DNP DNP 0-0-0 DNP 7-2-5 3-0-0 DNP 0-0-0 0-2-2 3-0-0 DNP 0-0-0 DNP 0-0-0 DNP 0-0-0 DNP DNP DNP DNP DNP DNP 4-1-0 0-0-0 O-0-0 DNP	ADEKOYA,JU 0-0-0 11-2-1 2-0-0 0-0-0 4-3-6 8-4-0 8-3-0 6-3-2 7-8-1 12-8-1 7-3-0 7-0-1 6-2-2 11-3-0 4-6-0 8-4-2 2-0-1 0-5-1 11-9-2 0-5-2 13-5-1 3-7-2 12-5-1 5-2-1 5-4-1	PETERS,ALE 12-8-1 9-4-3 7-3-1 16-13-1 30-3-1 15-2-1 16-3-3 22-9-5 13-0-1 5-3-4 8-6-2 30-8-2 16-4-2 3-5-0 13-9-2 9-4-0 12-2-0 9-6-1 0-1-3 4-6-1 9-7-0 10-1-1 8-7-1 6-5-3 16-4-1	CHADWICK,D 0-0-1 9-2-1 0-0-0 DNP DNP DNP DNP 14-2-2 0-0-0 DNP 0-0-0 7-5-0 3-1-0 2-3-1 DNP DNP DNP DNP DNP DNP DNP DNP		
MURRAY STATE NORTH PARK at Illinois at Ohio at Evansville JAMES MADISON UCF MERCER CINCINNATI CHRISTIAN at Ball State SAINT LOUIS LOYOLA MARYMOUNT vs Southeastern at UCF at ETSU UIC at Oakland WRIGHT STATE at Detroit MILWAUKEE at Youngstown State at Cleveland State GREEN BAY at UIC DETROIT OAKLAND	11/08/13 11/10/13 11/13/13 11/17/13 11/20/13 11/23/13 11/29/13 11/29/13 11/30/13 12/4/13 12/07/13 12/14/13 12/21/13 12/22/13 12/29/13 01/02/14 01/02/14 01/02/14 01/02/14 01/23/14 1/25/14 01/29/14 2-1-14 02/07/14 02/09/14	77-74 113-50 52-64 72-76 92-100 81-49 85-70 108-117 94-58 69-50 65-67 80-73 89-46 62-90 62-73 89-46 62-90 62-73 87-72 70-75 45-62 78-70 75-62 74-71 50-69 75-60 70-46 57-59 63-60	W L L L W W W L W W W L W W W L W	WILLIAMS,L 8-1-1 6-3-4 5-4-1 2-1-1 8-2-4 12-1-2 10-1-4 15-4-3 11-8-4 9-4-2 1-5-2 2-2-1 5-1-1 1-1-5 11-1-3 11-1-1 7-2-5 11-1-3 11-1-1 2-0-2 22-4-4 12-4-2 2-2-1-2 3-2-3 5-3-8 9-4-2 8-0-3 0-0-3	DAVIDSON,N DNP 5-3-2 0-0-0 DNP DNP 0-0-0 DNP 7-2-5 3-0-0 DNP 0-0-0 0-2-2 3-0-0 DNP 0-0-0 DNP 0-0-0 DNP DNP DNP DNP DNP DNP DNP 0-0-0 DNP 0-0-0 DNP 0-0-0 DNP 0-0-0 DNP 0-0-0 DNP	ADEKOYA,JU 0-0-0 11-2-1 2-0-0 0-0-0 4-3-6 8-4-0 8-3-0 6-3-2 7-8-1 12-8-1 7-3-0 7-0-1 6-2-2 11-3-0 4-6-0 8-4-2 2-0-1 0-5-1 11-9-2 0-5-2 13-5-1 3-7-2 12-5-1 5-2-1 5-2-1 5-4-1 4-4-1	PETERS,ALE 12-8-1 9-4-3 7-3-1 16-13-1 30-3-1 15-2-1 16-3-3 22-9-5 13-0-1 5-3-4 8-6-2 30-8-2 16-4-2 3-5-0 13-9-2 9-4-0 16-1-3 4-6-1 9-7-0 10-1-1 8-7-1 8-7-1 10-1-3 4-6-1 9-7-0 10-1-1 8-7-1 10-1-3 4-6-1 9-7-0 10-1-1 8-7-1 10-1-3 4-6-1 9-7-0 10-1-1 8-7-1 16-5-3 16-4-1 13-3-1 16-5-3 16-4-1 13-3-1 16-5-3 16-4-1 13-3-1 16-5-3 16-4-1 13-3-1 16-5-3 16-4-1 13-3-1 16-5-3 16-4-1 13-9-2 16-4-1 13-9-2 16-1 10-1-1 18-7-1 16-5-3 16-4-1 13-3-1 16-5-3 16-4-1 13-3-1 16-5-3 16-4-1 13-3-1 15-5-3 16-4-1 13-3-1 15-5-3 16-4-1 13-3-1 15-5-3 16-4-1 13-3-1 15-5-3 16-4-1 13-3-1 15-5-3 16-4-1 13-3-1 15-5-3 16-4-1 13-3-1 15-5-3 16-5-5-3 16-5-5-5 16-5-5-5 16-5-5-5 16-5-5-5 16-5-5-5 16-5-5-5 16-5-5-5 16-5-5-5 16-5-5-5 16-5-5-5 16-5	CHADWICK,D 0-0-1 9-2-1 0-0-0 DNP DNP DNP DNP 14-2-2 0-0-0 DNP 0-0-0 7-5-0 3-1-0 2-3-1 DNP DNP DNP DNP DNP DNP DNP DNP		
AURRAY STATE NORTH PARK at Illinois at Ohio AMES MADISON JCF MERCER CINCINNATI CHRISTIAN at Ball State SAINT LOUIS .OYOLA MARYMOUNT 's Southeastern at UCF at Oakland WRIGHT STATE at Detroit MILWAUKEE AT Detroit MILWAUKEE at Youngstown State at Cleveland State GREEN BAY at UIC DETROIT	11/08/13 11/10/13 11/13/13 11/17/13 11/20/13 11/23/13 11/29/13 11/29/13 11/30/13 12/4/13 12/07/13 12/14/13 12/27/13 12/29/13 12/29/13 01/02/14 01/02/14 01/02/14 01/23/14 1/25/14 01/29/14 2-1-14 02/07/14	77-74 113-50 52-64 72-76 92-100 81-49 85-70 108-117 94-58 69-50 65-67 80-73 89-46 62-90 62-73 89-46 62-90 62-73 87-72 70-75 45-62 78-70 75-62 78-70 75-62 74-71 50-69 75-60 70-46 57-59 63-60	W L L L W W W L W W W L W W L W W W L W W L W W W W L W W W W L W W W L W W W W L W W W L W W W W L W W W W L W W W W L W	WILLIAMS,L 8-1-1 6-3-4 5-4-1 2-1-1 8-2-4 12-1-2 10-1-4 15-4-3 11-8-4 9-4-2 1-5-2 2-2-1 5-1-1 1-1-1 7-2-5 11-1-3 11-1-1 2-0-2 22-4-4 12-4-2 2-1-2 3-2-3 5-3-8 9-4-2 8-0-3	DAVIDSON,N DNP 5-3-2 0-0-0 DNP DNP 0-0-0 DNP 7-2-5 3-0-0 DNP 0-0-0 0-2-2 3-0-0 DNP 0-0-0 DNP 0-0-0 DNP 0-0-0 DNP DNP DNP DNP DNP DNP 4-1-0 0-0-0 O-0-0 DNP	ADEKOYA,JU 0-0-0 11-2-1 2-0-0 0-0-0 4-3-6 8-4-0 8-3-0 6-3-2 7-8-1 12-8-1 7-3-0 7-0-1 6-2-2 11-3-0 4-6-0 8-4-2 2-0-1 0-5-1 11-9-2 0-5-2 13-5-1 3-7-2 12-5-1 5-2-1 5-4-1	PETERS,ALE 12-8-1 9-4-3 7-3-1 16-13-1 30-3-1 15-2-1 16-3-3 22-9-5 13-0-1 5-3-4 8-6-2 30-8-2 16-4-2 3-5-0 13-9-2 9-4-0 12-2-0 9-6-1 0-1-3 4-6-1 9-7-0 10-1-1 8-7-1 6-5-3 16-4-1	CHADWICK,D 0-0-1 9-2-1 0-0-0 DNP DNP DNP DNP 14-2-2 0-0-0 DNP 0-0-0 7-5-0 3-1-0 2-3-1 DNP DNP DNP DNP DNP DNP DNP DNP		

2013-14 Valparaiso Men's Basketball Valparaiso Game-by-Game Highs (as of Feb 21, 2014) All games

Opponent	Date	Score	Points	Rebounds	Assists	Steals	Blocked shots
MURRAY STATE	11/08/13	77-74	16-COLEMAN, Jordan	8-PETERS, Alec COLEMAN, Jordan	3-YEO, Clay	1-PETERS, Alec CAPOBIANCO, Bob DORITY, LaVonte YEO, Clay WILLIAMS, Lexus COLEMAN, Jordan	2-GUEYE, Moussa
NORTH PARK at Illinois	11/10/13 11/13/13		21-DORITY, LaVonte 15-COLEMAN, Jordan	8-FERNANDEZ, Vas 8-COLEMAN, Jordan	5-YEO, Clay 2-DORITY, LaVonte COLEMAN, Jordan	4-WILLIAMS, Lexus 2-GUEYE, Moussa	4-FERNANDEZ, Vas 3-GUEYE, Moussa
at Ohio	11/17/13	72-76	20-DORITY, LaVonte	13-PETERS, Alec	3-DORITY, LaVonte	3-PETERS, Alec	2-GUEYE, Moussa
at Evansville	11/20/13	92-100	30-PETERS, Alec	4-GUEYE, Moussa	6-ADEKOYA, Jubril	1-DORITY, LaVonte ADEKOYA, Jubril PETERS, Alec WILLIAMS, Lexus	4-GUEYE, Moussa
JAMES MADISON	11/23/13	81-49	16-COLEMAN, Jordan		5-DORITY, LaVonte	4-WILLIAMS, Lexus	None
UCF	11/26/13		16-PETERS, Alec	9-CAPOBIANCO, Bo	4-WILLIAMS, Lexus	3-CAPOBIANCO, Bo	3-CAPOBIANCO, Bo
MERCER	11/29/13		31-DORITY, LaVonte		6-DORITY, LaVonte	2-WILLIAMS, Lexus	None
CINCINNATI CHRISTIAN	11/30/13		14-CHADWICK, David		5-DAVIDSON, Nick YEO, Clay	3-WILLIAMS, Lexus	2-GUEYE, Moussa
at Ball State SAINT LOUIS	12/4/13 12/07/13	69-50 65-67	16-DORITY, LaVonte 21-DORITY, LaVonte	8-ADEKOYA, Jubril 13-GUEYE, Moussa	4-PETERS, Alec 2-WILLIAMS, Lexus PETERS, Alec GUEYE, Moussa COLEMAN, Jordan	2-WILLIAMS, Lexus 2-DORITY, LaVonte	3-GUEYE, Moussa 4-GUEYE, Moussa
LOYOLA MARYMOUNT	12/14/13	80-73	30-PETERS, Alec	8-PETERS, Alec GUEYE, Moussa	3-DORITY, LaVonte YEO, Clay	2-ADEKOYA, Jubril	2-GUEYE, Moussa
vs Southeastern	12/21/13	89-46	18-DORITY, LaVonte	7-FERNANDEZ, Vas	5-CARTER, Keith	2-YEO, Clay DAVIDSON, Nick PETERS, Alec GUEYE, Moussa CARTER, Keith	3-GUEYE, Moussa FERNANDEZ, Vashi
at UCF	12/22/13	62-90	14-DORITY, LaVonte	5-PETERS, Alec CAPOBIANCO, Bob	4-CARTER, Keith	1-DORITY, LaVonte CARTER, Keith	1-COLEMAN, Jordan GUEYE, Moussa
at ETSU	12/29/13	62-73	14-DORITY, LaVonte	14-FERNANDEZ, Vas	5-WILLIAMS, Lexus	2-PETERS, Alec COLEMAN, Jordan	3-FERNANDEZ, Vas
UIC	01/02/14	87-72	19-CARTER, Keith	6-COLEMAN, Jordan	6-DORITY, LaVonte	2-CARTER, Keith	2-FERNANDEZ, Vas
at Oakland	01/04/14		20-DORITY, LaVonte		5-DORITY, LaVonte	4-ADEKOYA, Jubril	3-FERNANDEZ, Vas
WRIGHT STATE	01/10/14	45-62	10-COLEMAN, Jordan	7-FERNANDEZ, Vas GUEYE, Moussa	2-DORITY, LaVonte CARTER, Keith WILLIAMS, Lexus COLEMAN, Jordan	3-WILLIAMS, Lexus	5-FERNANDEZ, Vas
at Detroit	01/15/14	78-70	22-WILLIAMS, Lexus	9-ADEKOYA, Jubril	4-WILLIAMS, Lexus	1-YEO, Clay CAPOBIANCO, Bob WILLIAMS, Lexus ADEKOYA, Jubril	1-GUEYE, Moussa FERNANDEZ, Vashi
MILWAUKEE	01/18/14	75-62	27-DORITY, LaVonte	12-GUEYE, Moussa	5-CARTER, Keith	2-DORITY, LaVonte	2-GUEYE, Moussa FERNANDEZ, Vashi
at Youngstown State	01/23/14	74-71	27-DORITY, LaVonte	7-PETERS, Alec	2-WILLIAMS, Lexus	1-CARTER, Keith GUEYE, Moussa DORITY, LaVonte ADEKOYA, Jubril FERNANDEZ, Vashi WILLIAMS, Lexus	2-FERNANDEZ, Vas

2013-14 Valparaiso Men's Basketball Valparaiso Game-by-Game Highs (as of Feb 21, 2014) All games

Opponent	Date	Score	Points	Rebounds	Assists	Steals	Blocked shots
at Cleveland State	1/25/14	50-69	10-DORITY, LaVonte PETERS, Alec	7-ADEKOYA, Jubril	3-WILLIAMS, Lexus	2-ADEKOYA, Jubril	2-FERNANDEZ, Vas
GREEN BAY	01/29/14	75-60	26-DORITY, LaVonte	7-PETERS, Alec	8-WILLIAMS, Lexus	3-CARTER, Keith	4-FERNANDEZ, Vas
at UIC	2-1-14	70-46	33-DORITY, LaVonte	7-FERNANDEZ, Vas	3-CAPOBIANCO, Bo PETERS, Alec	3-DORITY, LaVonte	7-FERNANDEZ, Vas
DETROIT	02/07/14	57-59	16-PETERS, Alec	6-GUEYE, Moussa	4-DORITY, LaVonte	2-CAPOBIANCO, Bo CARTER, Keith	4-GUEYE, Moussa
OAKLAND	02/09/14	63-60	13-PETERS, Alec	9-CAPOBIANCO, Bo	5-DORITY, LaVonte	2-PETERS, Alec	7-GUEYE, Moussa
at Milwaukee	02/15/14	77-62	19-DORITY, LaVonte	11-COLEMAN, Jordan	2-CARTER, Keith WILLIAMS, Lexus DORITY, LaVonte ADEKOYA, Jubril	2-PETERS, Alec WILLIAMS, Lexus	4-GUEYE, Moussa
at Green Bay	2/20/14	53-67	11-ADEKOYA, Jubril PETERS, Alec	5-CAPOBIANCO, Bo PETERS, Alec GUEYE, Moussa	3-CARTER, Keith	2-ADEKOYA, Jubril WILLIAMS, Lexus	5-GUEYE, Moussa

Individual Career History

E.

						ADEKOYA, Jubril														
			Total		3-Point		F-Throw	s		Rebo	unds								Scori	ng
Season	gp-gs	min/avg	fg-fga	pct	fg-fga	pct	ft-fta	pct	off	def	tot	avg	pf	fo	ast	to	blk	stl	pts	avg
2013-14	28-19	545/19.5	63-113	.558	5-24	.208	44-70	.629	18	82	100	3.6	61	1	31	34	2	15	175	6.3
TOTAL	28-19	545/19.5	63-113	.558	5-24	.208	44-70	.629	18	82	100	3.6	61	1	31	34	2	15	175	6.3
						CA	POBIANC	O, Bol	bby											

			Total		3-Point	:	F-Throw	s		Rebo	ounds								Scori	ng
Season	gp-gs	min/avg	fg-fga	pct	fg-fga	pct	ft-fta	pct	off	def	tot	avg	pf	fo	ast	to	blk	stl	pts	avg
2010-11*	26-0	165/6.3	9-19	.474	0-3	.000	8-16	.500	14	17	31	1.2	44	0	6	9	3	3	26	1.0
2012-13	30-1	487/16.2	70-127	.551	6-17	.353	32-51	.627	49	85	134	4.5	66	2	20	31	12	14	178	5.9
2013-14	28-5	490/17.5	58-116	.500	17-43	.395	45-64	.703	31	81	112	4.0	61	4	31	38	10	13	178	6.4
TOTAL	58-6	977/16.8	128-243	.527	23-60	.383	77-115	.670	80	166	246	4.2	127	6	51	69	22	27	356	6.1
All*	84-6	1142/13.6	137-262	.523	23-63	.365	85-131	.649	94	183	277	3.3	171	6	57	78	25	30	382	4.5

* Statistics from prior team/school

							CARTER,													
			Total		3-Poin	3-Point F-Throws Reb fg-fga pct ft-fta pct off def													Scori	ng
Season	gp-gs	min/avg	fg-fga	pct	fg-fga	pct	ft-fta	pct	off	def	tot	avg	pf	fo	ast	to	blk	stl	pts	avg
2012-13*	3-0	39/13.0	3-4	.750	2-2	1.000	1-3	.333	0	3	3	1.0	3	0	3	1	0	1	9	3.0
2013-14	16-3	278/17.4	30-70	.429	14-35	.400	19-28	.679	2	28	30	1.9	32	1	28	30	2	16	93	5.8
TOTAL	16-3	278/17.4	30-70	.429	14-35	.400	19-28	.679	2	28	30	1.9	32	1	28	30	2	16	93	5.8
All*	19-3	317/16.7	33-74	.446	16-37	.432	20-31	.645	2	31	33	1.7	35	1	31	31	2	17	102	5.4

* Statistics from prior team/school

							CHADWIC	K, Davi	id											
			Total		3-Point		F-Throw	/s		unds								Scori	ng	
Season	gp-gs	min/avg	fg-fga	pct	fg-fga	pct	ft-fta	pct	off	def	tot	avg	pf	fo	ast	to	blk	stl	pts	avg
2010-11*	22-0	138/6.3	16-27	.593	1-8	.125	2-4	.500	6	15	21	1.0	11	0	4	4	3	1	35	1.6
2011-12*	30-0	209/7.0	19-42	.452	3-10	.300	4-4	1.000	5	22	27	0.9	18	0	3	11	7	6	45	1.5
2013-14	12-0	84/7.0	15-29	.517	4-10	.400	1-4	.250	5	8	13	1.1	1	0	5	4	2	2	35	2.9
TOTAL	12-0	84/7.0	15-29	.517	4-10	.400	1-4	.250	5	8	13	1.1	1	0	5	4	2	2	35	2.9
All*	64-0	431/6.7	50-98	.510	8-28	.286	7-12	.583	16	45	61	1.0	30	0	12	19	12	9	115	1.8

* Statistics from prior team/school

						(COLEMAN,	Jorda	an											
			Total		3-Point		F-Throw	s		Rebo	ounds								Scorii	ng
Season	gp-gs	min/avg	fg-fga	pct	fg-fga	pct	ft-fta	pct	off	def	tot	avg	pf	fo	ast	to	blk	stl	pts	avg
2010-11*	2-0	8/4.0	0-1	.000	0-0	.000	0-0	.000	0	3	3	1.5	0	0	1	0	1	0	0	0.0
2012-13	29-0	432/14.9	46-109	.422	11-37	.297	25-43	.581	25	48	73	2.5	45	1	11	25	9	18	128	4.4
2013-14	26-9	581/22.3	67-157	.427	11-47	.234	84-105	.800	32	66	98	3.8	49	1	32	32	14	11	229	8.8
TOTAL	55-9	1013/18.4	113-266	.425	22-84	.262	109-148	.736	57	114	171	3.1	94	2	43	57	23	29	357	6.5
All*	57-9	1021/17.9	113-267	.423	22-84	.262	109-148	.736	57	117	174	3.1	94	2	44	57	24	29	357	6.3

* Statistics from prior team/school

							DAVIDSO	N, Nic	K											
			Total		3-Point		F-Throw	ıs		Rebo	unds								Scori	ing
Season	gp-gs	min/avg	fg-fga	pct	fg-fga	pct	ft-fta	pct	off	def	tot	avg	pf	fo	ast	to	blk	stl	pts	avg
2013-14 TOTAL	12-0 12-0	65/5.4 65/5.4	7-15 7-15	.467 .467	2-5 2-5	.400 .400		1.000 1.000	2 2	6 6	8 8	0.7 0.7	1 1	0 0	9 9	3 3	0 0	3 3	22 22	1.8 1.8

Individual Career History

DORITY, LaVonte

			Total		3-Point		F-Throv	vs		Rebo	ounds								Scori	ing
Season	gp-gs	min/avg	fg-fga	pct	fg-fga	pct	ft-fta	pct	off	def	tot	avg	pf	fo	ast	to	blk	stl	pts	avg
2010-11*	26-0	149/5.7	6-19	.316	2-7	.286	4-4	1.000	2	6	8	0.3	14	0	11	14	0	2	18	0.7
2011-12*	9-7	136/15.1	8-25	.320	5-11	.455	6-6	1.000	4	6	10	1.1	10	0	16	7	0	2	27	3.0
2012-13	25-4	533/21.3	65-175	.371	23-74	.311	62-75	.827	9	21	30	1.2	45	0	47	52	2	18	215	8.6
2013-14	28-28	852/30.4	143-308	.464	59-133	.444	122-144	.847	14	58	72	2.6	47	0	69	59	2	18	467	16.7
TOTAL	53-32	1385/26.1	208-483	.431	82-207	.396	184-219	.840	23	79	102	1.9	92	0	116	111	4	36	682	12.9
All*	88-39	1670/19.0	222-527	.421	89-225	.396	194-229	.847	29	91	120	1.4	116	0	143	132	4	40	727	8.3

* Statistics from prior team/school

						F	ERNANDE	Z, Vas	hil											
			Total		3-Point		F-Throws	s		Rebo	unds								Scori	ng
Season	gp-gs	min/avg	fg-fga	pct	fg-fga	pct	ft-fta	pct	off	def	tot	avg	pf	fo	ast	to	blk	stl	pts	avg
2012-13	27-0	197/7.3	13-22	.591	0-0	.000	4-14	.286	10	28	38	1.4	29	0	4	18	14	2	30	1.1
2013-14	28-13	527/18.8	40-70	.571	0-0					102	142	5.1	84	6	6	31	48	7	114	4.1
TOTAL	55-13	724/13.2	53-92	.576	0-0	.000	38-84	.452	50	130	180	3.3	113	6	10	49	62	9	144	2.6
												•						•		
							GUEYE, M	oussa	1											

					-															
			Total		3-Point		F-Throw	s		Rebo	ounds								Scori	ng
Season	gp-gs	min/avg	fg-fga	pct	fg-fga	pct	ft-fta	pct	off	def	tot	avg	pf	fo	ast	to	blk	stl	pts	avg
2011-12*	12-3	96/8.0	5-13	.385	0-0	.000	8-12	.667	9	13	22	1.8	22	0	2	17	11	0	18	1.5
2012-13*	36-27	556/15.4	19-51	.373	0-0	.000	11-26	.423	48	93	141	3.9	98	3	3	44	52	9	49	1.4
2013-14	28-15	463/16.5	47-82	.573	0-0	.000	38-49	.776	57	92	149	5.3	99	7	12	64	60	14	132	4.7
TOTAL	28-15	463/16.5	47-82	.573	0-0	.000	38-49	.776	57	92	149	5.3	99	7	12	64	60	14	132	4.7
All*	76-45	1115/14.7	71-146	.486	0-0	.000	57-87	.655	114	198	312	4.1	219	10	17	125	123	23	199	2.6

* Statistics from prior team/school

							PETERS	, Alec												
			Total		3-Point		F-Throw	s		Rebo	ounds								Scori	ng
Season	gp-gs	min/avg	fg-fga	pct	fg-fga	pct	ft-fta	pct	off	def	tot	avg	pf	fo	ast	to	blk	stl	pts	avg
2013-14	28-28	801/28.6	117-253	.462	44-120	.367	52-68	.765	28	107	135	4.8	61	0	43	57	5	22	330	11.8
TOTAL	28-28	801/28.6	117-253	.462	44-120	.367	52-68	.765	28	107	135	4.8	61	0	43	57	5	22	330	11.8

WILLIAMS, Lexus

			Total		3-Point		F-Throw	s		Rebo	unds								Scori	ng
Season	gp-gs	min/avg	fg-fga	pct	fg-fga	pct	ft-fta	pct	off	def	tot	avg	pf	fo	ast	to	blk	stl	pts	avg
2013-14	28-19	683/24.4	64-160	.400	25-72	.347	48-60	.800	10	53	63	2.3	60	2	71	49	3	31	201	7.2
TOTAL	28-19	683/24.4	64-160	.400	25-72	.347	48-60	.800	10	53	63	2.3	60	2	71	49	3	31	201	7.2

							YEO, C	Clay												
			Total		3-Point		F-Throw	s		Rebo	unds								Scori	ng
Season	gp-gs	min/avg	fg-fga	pct	fg-fga	pct	ft-fta	pct	off	def	tot	avg	pf	fo	ast	to	blk	stl	pts	avg
2013-14 TOTAL	23-1 23-1	306/13.3 306/13.3	35-83 35-83	.422 .422	18-40 18-40	.450 .450	11-14 11-14	.786 .786	9 9	29 29	38 38	1.7 1.7	31 31	0	27 27	19 19	3	7	99 99	4.3 4.3